ETSITS 100 392-3-15 V1.4.1 (2024-01)



Terrestrial Trunked Radio (TETRA); Voice plus Data (V+D);

Part 3: Interworking at the Inter-System Interface (ISI); Sub-part 15: Transport layer independent Additional Network Feature, Mobility Management (ANF-ISIMM)

Reference RTS/TCCE-03275 Keywords management, mobility, TETRA

ETSI

650 Route des Lucioles F-06921 Sophia Antipolis Cedex - FRANCE

Tel.: +33 4 92 94 42 00 Fax: +33 4 93 65 47 16

Siret N° 348 623 562 00017 - APE 7112B Association à but non lucratif enregistrée à la Sous-Préfecture de Grasse (06) N° w061004871

Important notice

The present document can be downloaded from: https://www.etsi.org/standards-search

The present document may be made available in electronic versions and/or in print. The content of any electronic and/or print versions of the present document shall not be modified without the prior written authorization of ETSI. In case of any existing or perceived difference in contents between such versions and/or in print, the prevailing version of an ETSI deliverable is the one made publicly available in PDF format at www.etsi.org/deliver.

Users of the present document should be aware that the document may be subject to revision or change of status.

Information on the current status of this and other ETSI documents is available at https://portal.etsi.org/TB/ETSIDeliverableStatus.aspx

If you find errors in the present document, please send your comment to one of the following services: https://portal.etsi.org/People/CommiteeSupportStaff.aspx

If you find a security vulnerability in the present document, please report it through our Coordinated Vulnerability Disclosure Program:

https://www.etsi.org/standards/coordinated-vulnerability-disclosure

Notice of disclaimer & limitation of liability

The information provided in the present deliverable is directed solely to professionals who have the appropriate degree of experience to understand and interpret its content in accordance with generally accepted engineering or other professional standard and applicable regulations.

No recommendation as to products and services or vendors is made or should be implied.

No representation or warranty is made that this deliverable is technically accurate or sufficient or conforms to any law and/or governmental rule and/or regulation and further, no representation or warranty is made of merchantability or fitness for any particular purpose or against infringement of intellectual property rights.

In no event shall ETSI be held liable for loss of profits or any other incidental or consequential damages.

Any software contained in this deliverable is provided "AS IS" with no warranties, express or implied, including but not limited to, the warranties of merchantability, fitness for a particular purpose and non-infringement of intellectual property rights and ETSI shall not be held liable in any event for any damages whatsoever (including, without limitation, damages for loss of profits, business interruption, loss of information, or any other pecuniary loss) arising out of or related to the use of or inability to use the software.

Copyright Notification

No part may be reproduced or utilized in any form or by any means, electronic or mechanical, including photocopying and microfilm except as authorized by written permission of ETSI.

The content of the PDF version shall not be modified without the written authorization of ETSI.

The copyright and the foregoing restriction extend to reproduction in all media.

© ETSI 2024. All rights reserved.

Contents

Intelle	ectual Property Rights	16
Forew	ord	16
Modal	l verbs terminology	18
Introd	uction	18
	Scope	
	References	
2.1	Normative references	
2.1 2.2	Informative references	
3	Definition of terms, symbols and abbreviations	21
3.1	Terms	
3.2	Symbols	
3.3	Abbreviations	24
4	Overview	26
4.1	General	
4.2	Applicability	
4.2.1	Entities	
4.2.2	Services	
4.3	Testability	
4.4	Provision/withdrawal	
4.5	Activation/deactivation	
4.6	Charging	
	The generic ANF-ISIMM stage 1 service model	27
5.1	ANF-ISIMM - the service provider	
5.2	SwMI MMs - the ANF-ISIMM service users	
5.3	Stage 1 description conventions	29
6	Migration service description - stage 1	30
6.1	Pre-requisite requirements for the migration service	
6.2	Service definition	
6.3	Service description	31
6.4	Service architecture	31
6.5	Normal procedures	32
6.5.1	Invocation	32
6.5.1.1	===	
6.5.1.2		
6.5.2	Operation	
6.5.2.1		
6.5.2.2		
6.5.2.2	**	
6.5.2.2		
6.5.2.3		
6.5.2.3		
6.5.2.3		
6.5.2.3		
6.5.2.3		
6.5.2.3		
6.6	Exceptional procedures	
6.6.1	General	
6.6.2	Detected by the individual subscriber visited SwMI MM	
6.6.3	Detected by the individual subscriber home SwMI MM	
6.7	Interactions	
6.7.1	Interactions with the authentication service	
6.7.2	Interactions with the group attachment and the group detachment services	53

7	Restricted migration service description - stage 1	
7.1	Pre-requisite requirements for the restricted migration service	
7.2	Service definition	
7.3	Service description	54
7.4	Service architecture	
7.5	Normal procedures	
7.5.1	Invocation	
7.5.1.1		
7.5.1.2		
7.5.2	Operation	
7.5.2.1		
7.5.2.2		
7.5.2.3		
7.5.2.4		
7.5.2.5		
7.6	Exceptional procedures	
7.6.1	General	
7.6.2	Detected by the individual subscriber visited SwMI MM	
7.6.3	Detected by the individual subscriber home SwMI MM	
7.7	Interactions	
7.7.1	Interactions with the authentication service	
7.7.2	Interactions with the group attachment and the group detachment services	61
8	Removal of Subscriber Information (RSI) service description - stage 1	62
8.1	Service definition	
8.2	Service description	
8.3	Service architecture	
8.4	Normal procedures	63
8.4.1	Invocation	63
8.4.1.1		
8.4.1.2	Invocation of ANF-ISIMM	64
8.4.2	Operation	65
8.5	Exceptional procedures	
8.6	Interaction with authentication	67
9	De-registration service description - stage 1	68
9.1	Service definition	
9.2	Service description	
9.3	Service architecture	
9.4	Normal procedures	
9.4.1	Invocation	
9.4.1.1		
9.4.1.2		
9.4.2	Operation	
9.5	Exceptional procedures	
10	Profile update service description - stage 1	
10.1	Service definition	
10.2	Service description	
10.3	Service architecture	
10.4	Normal procedures	
10.4.1	Invocation	
10.4.1. 10.4.1.		
10.4.1. 10.4.2		
10.4.2 10.5	Operation Exceptional operation	
10.5		
11	SS-profile update service description - stage 1	94
11.1	Service definition	94
11.2	Service description	
11.3	Service architecture	
11.4	Normal procedures	
11.4.1	Invocation	95

11.4.1.1	Invocation criteria	95
11.4.1.2	Invocation of ANF-ISIMM	96
11.4.2	Operation	
11.4.2.1	Creation of temporary SS-migration profiles	96
11.4.2.2	Informing home SwMI MM about the temporary SS-migration profiles	97
11.5	Exceptional operation	98
10 1		
	uthentication service description - stage 1	
12.1	Pre-requisite requirements for the authentication service	
12.2	Service definition	
12.3	Service description	
12.4	Service architecture	100
12.5	Normal procedures	100
12.5.1	Invocation	100
12.5.1.1	Invocation criteria	100
12.5.1.2	Invocation of ANF-ISIMM	101
12.5.2	Operation (relevant for case 1)	102
12.5.2.1	Exchange of authentication parameters	102
12.5.2.2	Sending of authentication result	
12.6	Exceptional procedures	
12.6.1	General	
12.6.2	Detected by the individual subscriber visited SwMI MM	
12.6.3	Detected by the individual subscriber home SwMI MM	
12.0.5	Interaction with migration and restricted migration	
12.7.1	Normal operation	
12.7.1	Exceptional procedures	
12.7.2	Exceptional procedures	103
13 Ov	ver The Air Re-keying (OTAR) service description - stage 1	106
13.1	Pre-requisite requirements.	
13.2	Service definition	
13.3	Service description	
13.4	Service architecture	
13.5	Normal procedures	
13.5.1	Invocation	
13.5.1.1	Invocation criteria	
13.5.1.1	Invocation of ANF-ISIMM	
13.5.1.2 13.5.1.2.1		
13.5.1.2.1 13.5.1.2.2	,	
	,	
13.5.1.2.3	,	
13.5.1.2.4		
13.5.2	Operation	
13.5.2.1	Case 1)	
13.5.2.2	Case 2)	
13.5.2.3	Case 3)	
13.5.2.4	Case 4)	
13.6	Exceptional procedures	
13.6.1	General	
13.6.2	Detected by the individual subscriber visited SwMI MM	
13.6.3	Detected by the individual subscriber home SwMI MM	114
14 Ind	dividual subscriber Database Deservery (IDD) service description store 1	111
	dividual subscriber Database Recovery (IDR) service description - stage 1	
14.1	Service definition	
14.2	Service description	
14.3	Service architecture	
14.4	Normal procedures	
14.4.1	Invocation	
14.4.1.1	Invocation criteria	
14.4.1.2	Invocation of ANF-ISIMM	
14.4.2	Operation (relevant for case 1 and 2 unless otherwise stated)	
14.4.2.1	The individual subscriber visited SwMI MM receives the HMM recovery indication	118
14.4.2.2	The individual subscriber home SwMI MM receives the VMM recovery indication	118
14.4.2.3	The virtual migration or restricted migration	
14.4.2.4	The virtual RSI	

14.4.2.5	The iteration	
14.4.2.6	The completion of the IDR	120
14.4.2.6.1	VMM recovery	120
14.4.2.6.2	HMM recovery	120
14.5	Exceptional procedures	121
15 Gr	oup attachment service description - stage 1	122
15 Gi 15.1	Service definition	
15.1	Service description	
15.2	Service architecture	
15.5 15.4	Normal procedures	
15.4 15.4.1	•	
15.4.1 15.4.1.1	Invocation	
15.4.1.2 15.4.1.2.1	Invocation of ANF-ISIMM	
15.4.1.2.1	,	
15.4.1.2.2	· · · · · · · · · · · · · · · · · · ·	
15.4.1.2.3	,	
15.4.1.2.4	,	
15.4.2	Operation	
15.4.2.1	Case 1)	
15.4.2.1.1		
15.4.2.1.2	5 · · · · · · · · · · · · · · · · · · ·	
15.4.2.1.3	8 · · · · · · · · · · · · · · · · · · ·	
15.4.2.1.4		
15.4.2.2	Cases 2) to 4)	
15.4.2.2.1	Updates to G-HDB	
15.4.2.2.2		
15.4.2.2.3		
15.4.2.3	Case 5)	
15.4.2.3.1		
15.4.2.3.2		
15.4.2.3.3		
15.4.2.4	Case 6)	
15.4.2.4.1	8 · 1	
15.5	Exceptional procedures	
15.5.1	General	
15.5.2	Detected by the group visited SwMI MM	
15.5.3	Detected by the group home SwMI MM	
15.6	Interactions	152
16 Gr	oup detachment service description (stage 1)	153
16.1	Service definition	
16.2	Service description	
16.3	Service architecture	
16.4	Normal procedures	
16.4.1	Invocation	
16.4.1.1	General	
16.4.1.2	Invocation of ANF-ISIMM	
16.4.1.2 16.4.1.2.1		
16.4.1.2.1 16.4.1.2.2	, ,	
16.4.1.2.2 16.4.2	Operation	
16.4.2.1	Cases 1) to 3)	
16.4.2.2	Case 4)	
16.5 16.6	Exceptional procedures	
17 Gr	oup Database Recovery (GDR) service description - stage 1	162
17.1	Service definition	
17.2	Service description	
17.3	Service architecture	
17.4	Normal procedures	
17.4.1	Invocation	
17 / 1 1	Invocation criteria	163

17.4.1.2	Invocation of ANF-ISIMM	16/
17.4.1.2		
	Operation (applicable for cases 1) and 2) unless otherwise stated)	
17.4.2.1	Verification of age information	
17.4.2.2	The group visited SwMI MM receives the G-HDR indication	
17.4.2.3	The group home SwMI MM receives the G-VDR indication	
17.4.2.4	The virtual group attachment and detachment	
17.4.2.5	The iteration	
17.4.2.6	The completion of the GDR	168
17.4.2.6.	1 G-HDR	168
17.4.2.6.	2 G-VDR	168
17.5	Exceptional procedures	169
10 0		170
	roup linking/unlinking service description - stage 1	
18.1	Service definition	
18.2	Service description	
18.3	Service architecture	
18.4	Normal procedures	172
18.4.1	Invocation	172
18.4.1.1	Invocation criteria	172
18.4.1.2	Invocation of ANF-ISIMM	172
18.4.1.2.	Case 1) - group linking service - Sending of Linking_req	172
18.4.1.2.		
18.4.1.2.		
18.4.2	Operation	
18.4.2.1	General	
18.4.2.2	Case 1) - group linking service	
	, , ,	
18.4.2.2.	r 8 8	
18.4.2.2.		
18.4.2.3	Case 2) - group unlinking service	
18.4.2.4	Case 3) - remote group unlinking service	
18.5	Exceptional procedures	
18.5.1	General	
18.5.2	Case 1) - group linking service	
18.5.3	Case 2) - group unlinking service	
18.5.4	Case 3) - remote group unlinking service	180
18.6	Interactions	181
10 T		101
	inked group attachment service description - stage 1	
19.1	Service definition	
19.2	Service description	
19.3	Service Architecture	181
19.4	Normal Procedure	182
19.4.1	Invocation	182
19.4.1.1	Invocation criteria	182
19.4.1.2	Invocation of ANF-ISIMM	182
19.4.1.2.	1 Case 1	182
19.4.1.2.	2 Case 2	183
19.4.2	Operation	
19.5	Exceptional cases	
19.6	Interactions	
20 L	inked group detachment service description - stage 1	184
20.1	Service definition	
20.2	Service description	184
20.3	Service architecture	
20.4	Normal procedure	
20.4.1	Invocation	
20.4.1.1	Invocation criteria	
20.4.1.1	Invocation of ANF-ISIMM	
20.4.1.2.		
20.4.1.2.		
20.4.1.2.		
20.4.2 20.5	Operation Exceptional cases	
741.3	EXCEDITORAL CASES	180

20.6	Interactions	186
21	ANF-ISIMM stage 2 specification	186
21.1	General	186
21.2	Functional model	186
21.3	Information flow diagrams	
22	Migration - stage 2 information flow sequences	187
22.1	General	
22.2	Normal operation	
22.2.1	Migration with pre-defined profile(s)	
22.2.2		
22.2.2 22.2.3		
22.2.3 22.2.3		
22.2.3 22.2.3		
22.3	Exceptional operation	
22.3.1	Migration rejection request upon receipt of the Migration_ind	
22.3.2		
22.4	FE actions for subscriber migration	
22.4.1	FE actions of FE1	
22.4.2	FE actions of FE3	197
22	Destricted migration stops 2 information flow seguences	100
23	Restricted migration - stage 2 information flow sequences	
23.1	General	
23.2	Normal operation	
23.2.1	Restricted migration requested by individual subscriber visited SwMI MM	198
23.2.2		
	MIGRATION_ind from the individual subscriber visited SwMI MM	
23.2.3	UPDATE_ind (and possibly SS-PROFILE UPDATE_ind) from the individual subscriber visited	
	SwMI MM	
23.3	Exceptional operation	199
23.4	FE actions for restricted migration	199
23.4.1	FE actions of FE1	199
23.4.2	FE actions of FE3	200
24	Democral of Cubocultura Information at an 2 information flow assurance	200
	Removal of Subscriber Information - stage 2 information flow sequences	
24.1	General	
24.2	Normal operation	
24.3	Exceptional operation	
24.4	FE actions for subscriber migration	
24.4.1	FE actions of FE1	
24.4.2	FE actions of FE4	202
25	De-registration - stage 2 information flow sequences	202
25.1	General	
25.2	Normal operation	
25.2.1	Č	
25.3	Exceptional operation	
25.3.1		
25.4	FE actions	
25.4.1	FE actions of FE1	204
25.4.2	FE actions of FE3	205
26	Profile update - stage 2 information flow sequences	205
26.1	General	
26.1	Normal operation	
26.2 26.3	•	
	Profile update rejection	
26.4	FE actions for Profile update	
26.4.1	FE actions of FE1	
26.4.2	FE actions of FE3	207
27	SS-profile update - stage 2 information flow sequences	208
27.1	General	

27.2	Normal operation	208
27.3	SS-profile update rejection	209
27.4	FE actions for SS-profile update	209
27.4.1	FE actions of FE1	209
27.4.2	FE actions of FE3	209
28	Authentication - stage 2 information flow sequences	.210
28.1	General	
28.2	Normal operation	
28.2.1	Authentication	
28.2.2		
28.3	Authentication invoked in conjunction with migration	
28.4	Exceptional operation	
28.4.1	Authentication failure in the individual subscriber visited SwMI	
28.5	FE actions for authentication	
28.5.1	FE actions of FE1	215
28.5.2	FE actions of FE3	216
29	Over The Air Re-keying (OTAR) - stage 2 information flow sequences	.216
29.1	General	
29.2	Normal operation	
29.2.1	OTAR SCK generation service	
29.2.2	· · · · · · · · · · · · · · · · · · ·	
29.2.3	·	
29.2.4	·	
29.3	Exceptional operation	
29.3.1	Failed OTAR SCK generation service	
29.3.2	· · · · · · · · · · · · · · · · · · ·	
29.3.3	·	
29.3.4		
29.4	FE actions for OTAR	
29.4.1	FE actions of FE1	225
29.4.2	FE actions of FE3	226
30	Individual subscriber database recovery - stage 2 information flow sequences	.226
30.1	General	
30.2	Normal operation	226
30.2.1	HMM recovery	226
30.2.2	VMM recovery	230
30.3	Exceptional operation	233
30.3.1		
30.3.2	Rejection of VMM recovery	234
30.4	FE actions	234
30.4.1	FE actions of FE1	234
30.4.2	FE actions of FE3	235
30.4.3	FE actions of FE4	235
31	Group attachment - stage 2 information flow sequences	.236
31.1	Normal operation	
31.1.1	±	
31.1.2		
31.1.3		
31.1.4		
31.2	Exceptional operation	
31.2.1	•	
31.2.2		
		243
31.2.3	Rejection of group home SwMI MM initiated group attachment without migration profile exchange	
31.2.4	Rejection of group home SwMI MM initiated group attachment with migration profile exchange	245
31.3	FE actions	
31.3.1		
31.3.2	FE actions of FE6	246
32	Normal operation for group detachment - stage 2 information flow sequences	.247
	1 0 1	

32.1	Normal operation	247
32.1.1	Group visited SwMI MM initiated group detachment	247
32.1.2	Group home SwMI MM initiated group detachment	248
32.2	Exceptional operation	
32.2.1	Rejection of group visited SwMI MM initiated group detachment	249
32.2.2	* * *	
32.3	FE actions	
32.3.1	FE actions of FE2	
32.3.2		
33	Group database recovery - stage 2 information flow sequences	252
33.1	Normal operation	252
33.1.1	G-HDR	252
33.1.2	G-VDR	254
33.2	Exceptional operation	256
33.2.1	Rejection of G-HDR	256
33.2.2	Rejection of G-VDR	257
33.3	FE actions	
33.3.1	FE actions of FE2	
33.3.2		
34	Group linking/unlinking - stage 2 information flow scenarios	
34.1	Normal operation	
34.2	Exceptional operation - group linking rejected by participating SwMI	258
34.3	FE actions	258
34.3.1	FE actions of FE5	258
34.3.2	FE actions of FE6	258
o -		250
	Linked group attachment/detachment - stage 2 information flow scenarios	
35.1	Normal operation	
35.1.1	Group linking participating SwMI MM initiated attachment to a linked group	
35.1.2		
35.2	Exceptional operation - attach linked group rejected by linking controlling SwMI	260
35.3	FE actions	
35.3.1	FE actions of FE2	
35.3.2	FE actions of FE5	262
36	Definition of stage 2 information flows	262
36.1	General	
36.2	ATTACH LINKED GROUP BEJECT	
36.3	ATTACH LINKED GROUP REJECT	
36.4	AUTHENTICATION DEMAND	
36.5	AUTHENTICATION RESPONSE	
36.6	AUTHENTICATION RESULT	
36.7	AUTH REJECT	
36.8	DE-REGISTRATION	
36.9	DE-REG REJECT	
36.10	DETACH LINKED GROUP	
36.11	GROUP ATTACHMENT	
36.12	GROUP ATT REJECT	
36.13	GROUP DETACHMENT	
36.14	GROUP DET REJECT	266
36.15	HMM RECOVERY	
36.16	HMM RECOVERY COMPLETED	
36.17	HMM RECOVERY REJECT	267
36.18	LINKING	268
36.19	LINKING COMMAND	
36.20	LINKING REJECT	
36.21	MIGRATION	
36.22	MIGRATION REJECT	
36.23	OTAR-KEY DEMAND	
36.24	OTAR-KEY PROVIDE	
36.24a		
- ∪• - ⊤a	· · · · · · · · · · · · · · · · · · ·	

36.25	OTAR-KEY REJECT	
36.26	OTAR-KEY RESULT	270
36.27	OTAR-PARAM DEMAND	271
36.28	OTAR-PARAM PROVIDE	271
36.28a	OTAR-EXTENDED PARAM PROVIDE	271
36.29	OTAR-PARAM REJECT	272
36.30	OTAR-PARAM RESULT	272
36.31	PROFILE REJECT.	272
36.32	PROFILE UPDATE	273
36.33	REMOTE UNLINKING	273
36.34	REMOVE REJECT	273
36.35	REMOVE SUBS	273
36.36	SS-PROFILE REJECT	274
36.37	SS-PROFILE UPDATE	274
36.38	UNLINKING	275
36.39	UNLINKING REJECT	275
36.40	VMM RECOVERY	
36.41	VMM RECOVERY COMPLETED.	275
36.42	VMM RECOVERY REJECT	
36.43	Profiles	276
36.43.1	Basic migration profiles	
36.43.1.1	Group basic migration profile (original and temporary)	
36.43.1.2	Individual basic migration profile	
36.43.2	SS-migration profile (original and temporary)	
37 AN	NF-ISIMM encoding requirements - stage 3	
37.1	Introduction	
37.2	ANF-ISIMM PDU description tables	
37.2.1	General	
37.2.2	ATTACH LINKED GROUP	
37.2.3	ATTACH LINKED GROUP RESPONSE	
37.2.4	ATTACH LINKED GROUP REJECT	
37.2.5	AUTHENTICATION DEMAND	
37.2.6	AUTHENTICATION RESPONSE	
37.2.7	AUTHENTICATION RESULT	
37.2.8	AUTH REJECT	
37.2.9	DE-REGISTRATION	
37.2.10	DE-REGISTRATION RESPONSE	
37.2.11	DE-REG REJECT	
37.2.12	DETACH LINKED GROUP	
37.2.13	DETACH LINKED GROUP RESPONSE	
37.2.14	GROUP ATTACHMENT	
37.2.15	GROUP ATTACHMENT RESPONSE	
37.2.16	GROUP ATT REJECT	
37.2.17	GROUP DETACHMENT	
37.2.18	GROUP DETACHMENT RESPONSE	
37.2.19	GROUP DET REJECT	
37.2.20	HMM RECOVERY	
37.2.21	HMM RECOVERY COMPLETED	
37.2.22	HMM RECOVERY REJECT	
37.2.23	HMM RECOVERY RESPONSE	
37.2.24	LINKING	
37.2.25	LINKING COMMAND	
37.2.26	LINKING COMMAND RESPONSE	
37.2.27	LINKING REJECT	
37.2.28	LINKING RESPONSE	
37.2.29	MIGRATION	•
37.2.30	MIGRATION REJECT	
37.2.31	MIGRATION REJECT RESPONSE	292
37.2.32	MIGRATION RESPONSE	
37.2.33	OTAR-KEY DEMAND	
37.2.34	OTAR-KEY PROVIDE	293

37.2.34a	OTAR-EXTENDED-KEY PROVIDE	294
37.2.35	OTAR-KEY REJECT	294
37.2.36	OTAR-KEY RESULT	295
37.2.37	OTAR-PARAM DEMAND	295
37.2.38	OTAR-PARAM PROVIDE	295
37.2.38a	OTAR-EXTENDED PARAM PROVIDE	296
37.2.39	OTAR-PARAM REJECT	296
37.2.40	OTAR-PARAM RESULT	297
37.2.41	PROFILE REJECT	297
37.2.42	PROFILE UPDATE	298
37.2.43	PROFILE UPDATE RESPONSE	298
37.2.44	REMOTE UNLINKING	299
37.2.45	REMOVE REJECT	299
37.2.46	REMOVE SUBS	299
37.2.47	REMOVE SUBS RESPONSE	300
37.2.48	SS-PROFILE REJECT	
37.2.49	SS-PROFILE UPDATE	300
37.2.50	SS-PROFILE UPDATE RESPONSE	301
37.2.51	UNLINKING	
37.2.52	UNLINKING REJECT	301
37.2.53	UNLINKING RESPONSE	
37.2.54	VMM RECOVERY	302
37.2.55	VMM RECOVERY COMPLETED	
37.2.56	VMM RECOVERY REJECT	
37.2.57	VMM RECOVERY RESPONSE	
37.3	PDU information element encoding	
37.3.1	Advanced link	
37.3.2	Age stamp	
37.3.3	AI encryption state list	
37.3.4	ANF-ISIMM invoke id	
37.3.5	Attach linked group rejection cause	
37.3.6	Authentication invocation	
37.3.7	Authentication rejection cause	
37.3.8	Authentication service	
37.3.9	Authentication type	
37.3.10	Basic migration profile info	
37.3.11	Call restoration support	
37.3.12	Call time-out set-up phase timer (T301)	
37.3.13	Call time-out timer (T310)	
37.3.14	Circuit mode protected (high) data service	
37.3.15	Circuit mode protected (low) data service	
37.3.16	Circuit mode unprotected speech + data service	
37.3.17	Default SS-information.	
37.3.18	De-registration rejection cause	
37.3.19	De-registration type	
37.3.20	Duplex service	
37.3.21	End-to-end encryption service	
37.3.22	First/Subsequent Group attachment	
37.3.23	Following conditional element(s) present	
37.3.24	Forced removal	
37.3.25	Group attachment/detachment	
37.3.26	Group attachment rejection cause	
37.3.27	Group basic migration profile (original and temporary)	
37.3.28	Group detachment rejection cause	
37.3.29	Group information	
37.3.30	Group information in subscriber profile	
37.3.31	Group priority	
37.3.32	GSSI	
37.3.33	Home/Visited SwMI MM initiated	
37.3.34	Individual basic migration profile (original and temporary)	
37.3.35	Interleaving depth	
37.3.36	IP service	

37.3.37	ISSI	319
37.3.38	Last group detachment	
37.3.39	Linking rejection cause	
37.3.40	Maximum number of timeslots	
37.3.41	Migration rejection cause	320
37.3.42	Migration type	
37.3.43	MNI	
37.3.44	Not supported SS	321
37.3.45	Number of not supported SSs	
37.3.46	Number of SS-information	
37.3.47	Original/Subsequent use of param	
37.3.48	OTAR SCK delivery service	
37.3.49	OTAR SCK generation service	
37.3.50	OTAR SCK key rejection cause	
37.3.51	OTAR SCK param rejection cause	
37.3.52	Other linked group	
37.3.53	PDU type	
37.3.54	Pre-defined profile set reference(s)	
37.3.55	Profile exchange support	
37.3.56	Profile rejection cause	
37.3.57	Profile type	
37.3.58	Point-to-multipoint acknowledged service	
37.3.59	Point-to-multipoint broadcast service	
37.3.60	Point-to-multipoint service	
37.3.61	Point-to-point service	
37.3.62	Profile status	
37.3.63	Proprietary	
37.3.64	Recovery	
37.3.65	Recovery rejection cause	
37.3.66	Recovery type	
37.3.67	Restricted migration support	
37.3.68	RSI rejection cause	
37.3.69	SDS profile	330
37.3.70	Speech service	330
37.3.71	SS-information	331
37.3.72	SS-information response	331
37.3.73	SS-migration profile (original)	331
37.3.74	SS-migration profile response (temporary)	332
37.3.75	SS-profile response status	332
37.3.76	SS-profile update indicator	332
37.3.77	SS-response status	332
37.3.78	SS-status	333
37.3.79	SS-type	333
37.3.80	Subscriber information	333
37.3.81	Subscriber information in group profile	333
37.3.82	Subscriber status	334
37.3.83	Type 3 element identifier	334
37.3.84	Unlinking rejection cause	334
37.3.85	Validity time	334
37.3.86	Validity time type	335
20 /	ANE ICIMM mass dums store 2	225
	ANF-ISIMM procedures - stage 3	
38.1	General	
38.2	Generic procedures	
38.2.1	General	
38.2.2	Invoking SwMI	
38.2.3	Receiving SwMI	
38.2.4	Clearing of ISI GFP transport connection	
38.2.5	Convert primitive to PDU	
38.2.6	Convert PDU to primitive	
38.2.7	Correspondence between ANF-ISIMM primitives and PDUs	336
38 3	SDL descriptions	33.

38.4	Migration	337
38.4.1	General	
38.4.2	Individual subscriber visited SwMI ANF-ISIMM	337
38.4.3	Individual subscriber home SwMI ANF-ISIMM	338
38.5	Restricted migration	340
38.5.1	General	340
38.5.2	Individual subscriber visited SwMI ANF-ISIMM	340
38.5.3	Individual subscriber home SwMI ANF-ISIMM	341
38.6	Removal of Subscriber Information	
38.6.1	Individual subscriber home SwMI ANF-ISIMM	
38.6.2	Previous visited SwMI ANF-ISIMM	
38.7	De-registration	
38.7.1	Individual subscriber visited SwMI ANF-ISIMM	
38.7.2	Individual subscriber home SwMI ANF-ISIMM	
38.8	Profile update	
38.8.1	Individual subscriber or group home SwMI ANF-ISIMM	
38.8.2	Individual subscriber or group visited SwMI ANF-ISIMM	
38.9	SS-profile update	
38.9.1	Individual subscriber or group home SwMI ANF-ISIMM	
38.9.2	Individual subscriber or group visited SwMI ANF-ISIMM	
38.10	Authentication	
38.10.1	Individual subscriber visited SwMI ANF-ISIMM	
38.10.2	Individual subscriber home SwMI ANF-ISIMM	
38.11	Over the air re-keying.	
38.11.1	OTAR SCK generation	
38.11.1.1	Individual subscriber visited SwMI ANF-ISIMM	
38.11.1.2	Individual subscriber home SwMI ANF-ISIMM	
38.11.2	OTAR SCK delivery	
38.11.2.1	Individual subscriber visited SwMI ANF-ISIMM	
38.11.2.2		
38.12	Individual subscriber database recovery.	
38.12.1	HMM recovery	
38.12.1.1	Individual subscriber visited SwMI ANF-ISIMM	
38.12.1.1	Individual subscriber home SwMI ANF-ISIMM	
38.12.1.3	Previous visited SwMI ANF-ISIMM	
38.12.1	VMM recovery	
38.12.2.1	Individual subscriber visited SwMI ANF-ISIMM	
38.12.2.1	Individual subscriber home SwMI ANF-ISIMM	
38.12.2.3	Previous visited SwMI ANF-ISIMM	
38.12.2.3	Group attachment	
38.13.1	Group visited SwMI ANF-ISIMM	
38.13.1	Group Home SwMI ANF-ISIMM	
38.13.2 38.14	Group detachment	
	Group visited SwMI ANF-ISIMM	
38.14.1 38.14.2	<u>-</u>	
38.14.2 38.15	Group home SwMI ANF-ISIMM	
	Group database recovery	
38.15.1	Group visited SwMI ANF-ISIMM	
38.15.2	Group home SwMI ANF-ISIMM	
38.16	Linked Group Attachment	
38.16.1	Participating SwMI ANF-ISIMM	
38.16.2	Controlling SwMI ANF-ISIMM	
38.17	Detach Linked Group	
38.17.1	Participating SwMI ANF-ISIMM	
38.17.2	Controlling SwMI ANF-ISIMM	
38.18	Group linking/unlinking	376
39 Ge	eneral ANF-ISIMM service and protocol principles - stage 3	376
39.1	General	
39.2	ANF-ISIMM invoke id	
39.3	Inclusion of Short Subscriber Identity in PDUs	
39.4	PISN number exchange between SwMI MMs	
39.5	Timers	

39.6	Exceptional procedures		377
Annex .	A (normative):	The SwMI scenarios and the migration, the restricted migration and the RSI services	378
Annex	B (informative):	ANF-ISIMM services requirements for databases	379
Annex	C (informative):	Bibliography	381
Annex	D (informative):	Change Requests	382
History			383

Intellectual Property Rights

Essential patents

IPRs essential or potentially essential to normative deliverables may have been declared to ETSI. The declarations pertaining to these essential IPRs, if any, are publicly available for **ETSI members and non-members**, and can be found in ETSI SR 000 314: "Intellectual Property Rights (IPRs); Essential, or potentially Essential, IPRs notified to ETSI in respect of ETSI standards", which is available from the ETSI Secretariat. Latest updates are available on the ETSI Web server (https://ipr.etsi.org/).

Pursuant to the ETSI Directives including the ETSI IPR Policy, no investigation regarding the essentiality of IPRs, including IPR searches, has been carried out by ETSI. No guarantee can be given as to the existence of other IPRs not referenced in ETSI SR 000 314 (or the updates on the ETSI Web server) which are, or may be, or may become, essential to the present document.

Trademarks

The present document may include trademarks and/or tradenames which are asserted and/or registered by their owners. ETSI claims no ownership of these except for any which are indicated as being the property of ETSI, and conveys no right to use or reproduce any trademark and/or tradename. Mention of those trademarks in the present document does not constitute an endorsement by ETSI of products, services or organizations associated with those trademarks.

DECTTM, **PLUGTESTS**TM, **UMTS**TM and the ETSI logo are trademarks of ETSI registered for the benefit of its Members. **3GPP**TM and **LTE**TM are trademarks of ETSI registered for the benefit of its Members and of the 3GPP Organizational Partners. **oneM2M**TM logo is a trademark of ETSI registered for the benefit of its Members and of the oneM2M Partners. **GSM**[®] and the GSM logo are trademarks registered and owned by the GSM Association.

Foreword

This Technical Specification (TS) has been produced by ETSI Technical Committee TETRA and Critical Communications Evolution (TCCE).

The present document is part 3, sub-part 15 of a multi-part deliverable covering the Terrestrial Trunked Radio (TETRA); Voice plus Data (V+D), as identified below:

```
Part 1: "General network design";
```

Part 2: "Air Interface (AI)";

Sub-part 11:

Part 3: "Interworking at the Inter-System Interface (ISI)":

"General design, SIP/IP";

```
Sub-part 1:
              "General design";
               "Additional Network Feature Individual Call (ANF-ISIIC)";
Sub-part 2:
               "Additional Network Feature Group Call (ANF-ISIGC)";
Sub-part 3:
Sub-part 4:
               "Additional Network Feature Short Data Service (ANF-ISISDS)";
Sub-part 5:
               "Additional Network Feature for Mobility Management (ANF-ISIMM)";
Sub-part 6:
               "Speech format implementation for circuit mode transmission";
Sub-part 7:
               "Speech Format Implementation for Packet Mode Transmission";
Sub-part 8:
               "Generic Speech Format Implementation";
               "Transport layer independent, General design";
Sub-part 9:
Sub-part 10:
               "General design, PSS1 over E.1";
```

- Sub-part 12: "Transport layer independent Additional Network Feature Individual Call (ANF-ISIIC)";
- Sub-part 13: "Transport layer independent Additional Network Feature Group Call (ANF-ISIGC)";
- Sub-part 14: "Transport layer independent Additional Network Feature Short Data Service (ANF-ISISDS)";

Sub-part 15: "Transport layer independent Additional Network Feature, Mobility Management (ANF-ISIMM)";

- Part 4: "Gateways basic operation";
- Part 5: "Peripheral Equipment Interface (PEI)";
- Part 7: "Security";
- Part 9: "General requirements for supplementary services";
- Part 10: "Supplementary services stage 1";
- Part 11: "Supplementary services stage 2";
- Part 12: "Supplementary services stage 3";
- Part 13: "SDL model of the Air Interface (AI)";
- Part 14: "Protocol Implementation Conformance Statement (PICS) proforma specification";
- Part 15: "TETRA frequency bands, duplex spacings and channel numbering";
- Part 16: "Network Performance Metrics";
- Part 17: "TETRA V+D and DMO specifications";
- Part 18: "Air interface optimized applications";
- Part 19: "Interworking between TETRA and Broadband systems".
- NOTE 1: Part 3, sub-parts 1-7, part 4, sub-part 3 (Data networks gateway), part 10, sub-part 15 (Transfer of control), part 13 (SDL) and part 14 (PICS) of this multi-part deliverable are in status "historical" and are not maintained.
- NOTE 2: Some parts are also published as Technical Specifications such as ETSI TS 100 392-2 and those may be the latest version of the document.

The present document is based on ETSI EN 300 392-3-5 [i.1]. The main changes are:

- Removal of any reference to the bearer protocol (except what is carried in PDUs).
- 'visited SwMI' definition is replaced by 'individual subscriber visited SwMI' and 'group visited SwMI'.
- 'home SwMI' is replaced by 'individual subscriber home SwMI' and 'group home SwMI'.
- Removal of clause 9.5.1 as this clause was completely wrong (De-registration is about the MS deregistering from the SwMI, not that the SwMI tries to de-register the MS).
- Dynamic descriptions are removed they were not up to date and brought no additional information.
- Stage 2 sequences have been updated.

For all sub-parts in the TETRA specification ETSI EN 300 392-3 the terms ISI and TETRA ISI are equivalent.

Modal verbs terminology

In the present document "shall", "shall not", "should", "should not", "may", "need not", "will", "will not", "can" and "cannot" are to be interpreted as described in clause 3.2 of the <u>ETSI Drafting Rules</u> (Verbal forms for the expression of provisions).

"must" and "must not" are NOT allowed in ETSI deliverables except when used in direct citation.

Introduction

The present document is a transport layer independent description of ISI Mobility Management based on ETSI EN 300 392-3-5 [i.1]. All transport layer dependent information is described in separate documents for each transport protocol such as ETSI EN 300 392-3-10 [13] or ETSI EN 300 392-3-11 [i.6]. More transport describing sub-parts may be present (in the future).

1 Scope

The present document defines the mobility management of interworking at the Inter-System Interface (ISI) for Terrestrial Trunked Radio (TETRA) system supporting Voice plus Data (V+D).

The TETRA V+D Inter-working - basic operation part defines the Inter-System Interface (ISI) between the SwMIs as specified in the following sub-parts:

- Transport layer independent, General design [i.5].
- General design, PSS1 over E.1 [13].
- General design, SIP/IP [i.6].
- Transport layer independent Additional Network Feature Individual Call (ANF-ISIIC) [9].
- Transport layer independent Additional Network Feature Group Call (ANF-ISIGC) [10].
- Transport layer independent Additional Network Feature Short Data Service (ANF-ISISDS) [i.2].
- Transport layer independent Additional Network Feature, Mobility Management (ANF-ISIMM) (the present document).
- Generic Speech Format Implementation [i.4].

NOTE: These TSs are produced in analogy with Recommendation ITU-T I.130 [4].

The present document contains the ANF-ISIMM part. The ANF-ISIMM part defines additional Mobility Management (MM) services to the SwMIs. If supported, the ANF-ISIMM services complement the intra-SwMI-MM, authentication and key management services. In support of these, the ANF-ISIMM enables the invocation and operation of these services between the SwMIs over the ISI. Thus, ANF-ISIMM offers the following services:

- Migration and restricted migration.
- Individual subscriber and group profile update.
- Supplementary Service profile update.
- De-registration.
- Group attachment/detachment.
- Linked group attachment/detachment.
- Individual subscriber and group database recovery.
- Authentication, one-directionally or mutually between the individual subscriber and the home SwMI.
- Over-The-Air-Re-keying (OTAR) for Static Cipher Key (SCK) generation and SCK delivery.

For the following service are only included in the stage 1 descriptions:

- Group Linking/unlinking.
- GTSI attachment/detachment to a linking participating group from another SwMI.

2 References

[14]

Void.

2.1 Normative references

References are either specific (identified by date of publication and/or edition number or version number) or non-specific. For specific references, only the cited version applies. For non-specific references, the latest version of the referenced document (including any amendments) applies.

Referenced documents which are not found to be publicly available in the expected location might be found at https://docbox.etsi.org/Reference/.

- NOTE 1: While any hyperlinks included in this clause were valid at the time of publication, ETSI cannot guarantee their long term validity.
- NOTE 2: Note that for the TETRA standards, the reference is always to a European Standard (ETSI EN 300 xxx) if such has been published, but the latest version of that standard can be either an EN or a Technical Specification (ETSI TS 100 xxx), even if this is not visible in the reference list.

The following referenced documents are necessary for the application of the present document.

[1]	ETSI EN 300 392-2: "Terrestrial Trunked Radio (TETRA); Voice plus Data (V+D); Part 2: Air Interface (AI)".
[2]	ETSI EN/ETS 300 392-12 (all parts): "Terrestrial Trunked Radio (TETRA); Voice plus Data (V+D); Part 12: Supplementary services stage 3".
[3]	ETSI EN 300 392-7: "Terrestrial Trunked Radio (TETRA); Voice plus Data (V+D); Part 7: Security".
[4]	<u>Recommendation ITU-T I.130</u> : "Method for the characterization of telecommunication services supported by an ISDN and network capabilities of an ISDN".
[5]	ETSI EN/ETS 300 392-10 (all parts): "Terrestrial Trunked Radio (TETRA); Voice plus Data (V+D); Part 10: Supplementary services stage 1".
[6]	ETSI EN 300 392-10-6: "Terrestrial Trunked Radio (TETRA); Voice plus Data (V+D); Part 10: Supplementary services stage 1; Sub-part 6: Call Authorized by Dispatcher (CAD)".
[7]	ETSI EN 300 392-10-18: "Terrestrial Trunked Radio (TETRA); Voice plus Data (V+D); Part 10: Supplementary services stage 1; Sub-part 18: Barring of Outgoing Calls (BOC)".
[8]	ETSI EN 300 392-9: "Terrestrial Trunked Radio (TETRA); Voice plus Data (V+D); Part 9: General requirements for supplementary services".
[9]	ETSI EN 300 392-3-12: "Terrestrial Trunked Radio (TETRA); Voice plus Data (V+D); Part 3: Interworking at the Inter-System Interface (ISI); Sub-part 12: Transport Layer Independent Additional Network Feature Individual Call (ANF-ISIIC)".
[10]	ETSI EN 300 392-3-13: "Terrestrial Trunked Radio (TETRA); Voice plus Data (V+D); Part 3: Interworking at the Inter-System Interface (ISI); Sub-part 13: Transport Layer Independent Additional Network Feature Group Call (ANF-ISIGC)".
[11]	ETSI TS 101 747: "Terrestrial Trunked Radio (TETRA); Voice plus Data (V+D); IP Interworking (IPI)".
[12]	ETSI EN 300 392-12-22: "Terrestrial Trunked Radio (TETRA); Voice plus Data (V+D); Part 12: Supplementary services stage 3; Sub-part 22: Dynamic Group Number Assignment (DGNA)".
[13]	ETSI EN 300 392-3-10: "Terrestrial Trunked Radio (TETRA); Voice plus Data (V+D); Part 3: Interworking at the Inter-System Interface (ISI); Sub-part 10: General design, PSS1 over E.1".

[15] <u>ETSI EN 300 392-1</u>: "Terrestrial Trunked Radio (TETRA); Voice plus Data (V+D); Part 1: General network design".

2.2 Informative references

References are either specific (identified by date of publication and/or edition number or version number) or non-specific. For specific references, only the cited version applies. For non-specific references, the latest version of the referenced document (including any amendments) applies.

- NOTE 1: While any hyperlinks included in this clause were valid at the time of publication, ETSI cannot guarantee their long term validity.
- NOTE 2: Note that for the TETRA standards, the reference is always to a European Standard (ETSI EN 300 xxx) if such has been published, but the latest version of that standard can be either an EN or a Technical Specification (ETSI TS 100 xxx), even if this is not visible in the reference list.

The following referenced documents are not necessary for the application of the present document but they assist the user with regard to a particular subject area.

[i.1] ETSI EN 300 392-3-5: "Terrestrial Trunked Radio (TETRA); Voice plus Data (V+D); Part 3: Interworking at the Inter-System Interface (ISI); Sub-part 5: Additional Network Feature for Mobility Management (ANF-ISIMM)".

NOTE: ETSI EN 300 392-3-5 is in status "historical" and is not maintained.

- [i.2] ETSI EN 300 392-3-14: "Terrestrial Trunked Radio (TETRA); Voice plus Data (V+D); Part 3: Interworking at the Inter-System Interface (ISI); Sub-part 14: Transport layer independent Additional Network Feature Short Data Service (ANF-ISISDS)".
- [i.3] Void.
- [i.4] ETSI EN 300 392-3-8: "Terrestrial Trunked Radio (TETRA); Voice plus Data (V+D); Part 3: Interworking at the Inter-System Interface (ISI); Sub-part 8: Generic Speech Format Implementation".
- [i.5] ETSI EN 300 392-3-9: "Terrestrial Trunked Radio (TETRA); Voice plus Data (V+D); Part 3: Interworking at the Inter-System Interface (ISI); Sub-part 9: Transport Layer Independent, General design".
- [i.6] <u>ETSI EN 300 392-3-11</u>: "Terrestrial Trunked Radio (TETRA); Voice plus Data (V+D); Part 3: Interworking at the Inter-System Interface (ISI); Sub-part 11: General design, SIP/IP".

3 Definition of terms, symbols and abbreviations

3.1 Terms

For the purposes of the present document, the following terms apply:

age: age of a transaction relative to the initiation of the transaction

age stamp: actual age of a transaction relative to the initiation of the transaction

basic migration profile: basic service profile related to a particular TSI used in a visited SwMI of which the MNI is different from that of the TSI

Extended Session Key for OTAR for a visited network (KSOXv): key derived from an MS's authentication key and a random seed for OTAR that is used for OTAR in a visited network where an air interface encryption algorithm from TEA set B is in use

NOTE: KSOXv may be used to protect the transfer of the Extended Static Cipher Key, Extended Group Cipher Key and Extended Group Session Key for OTAR in a visited network. It may be sent from the home network to a visited network.

Extended Static Cipher Key (SCKX): predetermined cipher key that may be used to provide confidentiality in class 2 systems with a corresponding algorithm and may also be used in DMO or for fallback where an air interface encryption algorithm from TEA set B is in use

forward registration: registration that takes place during a call using announced type 1 cell re-selection mechanism

group home: SwMI owning the Group Home DataBase

Group Home DataBase (G-HDB): database at group home where the current attachment information and all group parameters are permanently stored

group home SwMI: SwMI where the Group Home DataBase (G-HDB) resides

NOTE: The MNI of the group home SwMI is equal to that of that group.

group home SwMI MM: logical entity which contains the G-HDB

group linking controlling SwMI: SwMI which controls the group linking and which controls a group call on linked groups

group linking participating SwMI: SwMI that participates in the group linking by linking (joining) one group to the group linking

group visited SwMI: SwMI not equal to group home SwMI

group visited SwMI MM: logical entity which contains the G-VDB

NOTE: The 'group visited SwMI MM' may reside in the physical entity 'group home SwMI' or in any other SwMI where individual subscribers or dispatchers have attached to the group.

Group Visitor DataBase (G-VDB): database where the current attachment information and all group parameters are stored when the group is attached within the area of the G-VDB

Home Authentication Centre (HAC): database where the authentication and the OTAR parameters are permanently stored

individual subscriber home SwMI: Switching and Management Infrastructure in which the subscription of a given user is registered

NOTE: The MNI of the individual subscriber home SwMI is equal to that of that subscriber.

individual subscriber home SwMI MM: logical entity which contains the I-HDB

individual subscriber visited SwMI MM: logical entity which contains the I-VDB

NOTE: The individual subscriber visited SwMI MM reside in the SwMI where the individual subscriber is currently located. This may be in the physical entity 'individual subscriber home SwMI' or in any other SwMI.

Individual subscriber-Home DataBase (I-HDB): database where the current location and all individual subscriber parameters are permanently stored

Individual subscriber-Visitor DataBase (I-VDB): database where the current location and all individual subscriber parameters are stored when the individual subscriber is registered within the area of the I-VDB

Individual TETRA Subscriber Identity (ITSI): TSI assigned to an individual user

linked group: group linked to one or more group identities in other TETRA SwMIs

Location Area (LA): area within radio coverage of a base station or group of base stations within which a MS is allowed to operate

location update registration: act of exchanging identity information with a SwMI in order to create or update a location record in this SwMI

migrated subscriber: individual subscriber that has migrated out of the individual subscriber home SwMI

migration: act of changing to a LA in another network (either with different MNC and/or MCC) where the user does not have subscription (ITSI) for that network

migration profile: basic migration or the SS-migration service profile related to a particular TSI used in an individual subscriber or group visited SwMI

Mobile Network Identity (MNI): identity that is broadcast by all TETRA base stations to uniquely identify the SwMI

NOTE: It consists of the Mobile Country Code (MCC) and the Mobile Network Code (MNC).

Mobile Station (MS): physical grouping that contains all of the mobile equipment that is used to obtain TETRA services

NOTE: By definition, a mobile station contains at least one Mobile Radio Stack (MRS).

original basic migration profile: basic service profile related to a particular TSI which is sent from the home SwMI to the individual subscriber or group visited SwMI

original migration profile: basic migration or the SS-migration service profile related to a particular TSI which is sent from the home SwMI to the individual subscriber or group visited SwMI

original SS-migration profile: supplementary service profile related to a particular TSI which is sent from the home SwMI to the individual subscriber or group visited SwMI

OTAR SCK generation service: service shall enable the assignment of SCK(s)/SCKX(s) that are generated in the individual subscriber visited SwMI

OTAR SCK delivery service: service shall enable the assignment of SCK(s)/SCKX(s) that are generated in the home SwMI

previous visited SwMI: SwMI where the individual subscriber resided before the latest migration

NOTE: The previous visited SwMI exists for the individual subscriber if he was registered or migrated prior to the migration. The previous visited SwMI may be the individual subscriber home SwMI or another SwMI.

protocol instance: entity that performs the protocol actions of one service instance

registration: act of becoming an active and recognized TETRA subscriber by exchange of ITSI with the SwMI

Sealed Static Cipher Key (SSCK or SSCKX): static cipher key that has been cryptographically protected

service instance: one invocation and the corresponding operation of the service

Session Authentication Key for a visited network (KSv, KSv'): key generated from the authentication key and a random seed for authentication that is used for authentication in a visited network

NOTE: It is sent from the home network to a visited network.

Session Key for OTAR for a visited network (KSOv/KSOXv): key derived from an MS's authentication key and a random seed for OTAR that is used for OTAR in a visited network

NOTE: KSOv/KSOXv may be used to protect the transfer of the Static Cipher Key, Group Cipher Key and Group Session Key for OTAR in a visited network. It may be sent from the home network to a visited network.

SS-migration profile: supplementary service profile related to a particular TSI used in an individual subscriber or group visited SwMI

Static Cipher Key (SCK): predetermined cipher key that may be used to provide confidentiality in class 2 systems with a corresponding algorithm and may also be used in DMO or for fallback where an air interface encryption algorithm from TEA set A is in use

supplementary service: service which modifies or supplements a basic bearer service or a basic teleservice

NOTE: A supplementary service cannot be offered to a customer as a standalone service. It should be offered in combination with a bearer service or a teleservice.

Switching and Management Infrastructure (SwMI): all of the TETRA equipment for a Voice plus Data (V+D) network except for subscriber terminals

NOTE: The SwMI enables subscriber terminals to communicate with each other via the SwMI.

Switching and Management Infrastructure - Mobility Management (SwMI-MM): peer MM entity of MS-MM that resides in the SwMI

NOTE: MS-MM is defined in ETSI EN 300 392-2 [1], clauses 15 and 16.

temporary basic migration profile: service profile related to a particular TSI which is sent from the individual subscriber or group visited SwMI to the individual subscriber or group home SwMI as a response to a received original basic migration profile

temporary migration profile: basic migration or the SS-migration service profile related to a particular TSI which is sent from the individual subscriber or group visited SwMI to the individual subscriber or group home SwMI as a response to a received original basic migration or SS-migration service profile

temporary SS-migration profile: supplementary service profile related to a particular TSI which is sent from the individual subscriber or group visited SwMI to the individual subscriber or group home SwMI as a response to a received original SS-migration profile

TETRA Subscriber Identity (TSI): global network address that is to identify an individual subscriber or a group within the domain of all TETRA SwMIs

visited SwMI: TETRA network which MNI is not equal to the user's MNI

NOTE: In the present document the term visited SwMI follows the definition of the Air Interface standard ETSI EN 300 392-2 [1].

Visitor Authentication Centre (VAC): database where the authentication and the OTAR parameters are stored when the individual subscriber is registered within the I-VDB collocated with the VAC

3.2 Symbols

Void.

3.3 Abbreviations

For the purposes of the present document, the following abbreviations apply:

AI Air Interface

ANF Additional Network Feature

ASSI Associated Short Subscriber Identity

ATT ATTachment

BOC Barring of Outgoing Calls
CAD Call Authorized by Dispatcher

CC Call Control

C-LDB Controlling Linking Data Base

conf, _conf confirmation
DB Data Base

DCK Derived Cipher Key

DCKX Extended Derived Cipher Key
DE-REG DE-REGISTRATION

DET DETachment

DMO Direct Mode Operation FE Functional Entity

GDR Group Database Recovery
GFP General Functional Protocol
G-HDB Group Home DataBase

G-HDR Group Home Database Recovery
GSSI Group Short Subscriber Identity
GTSI Group Tetra Subscriber Identity
G-VDB Group Visitor DataBase

G-VDR Group Visitor Database Recovery

HAC Home Authentication Centre

HDB Home DataBase

HMM Home Mobility Management

IDR Individual subscriber Database Recovery

IE Information Element

I-HDB Individual subscriber Home DataBase

ind, _ind indication
IP Internet Protocol
ISI Inter System Interface

ISIGC Inter-System Interface Group Call
ISIIC Inter-System Interface Individual Call
ISIMM Inter-System Interface Mobility Management

ISSI Individual Short Subscriber Identity
ITSI Individual Tetra Subscriber Identity
I-VDB Individual subscriber Visitor DataBase

K authentication Key
K2 authentication Key
KSO Session Key for OTAR

KSOv Session Key for OTAR for a visited network

KSOX Extended Session Key for OTAR

KSOXv Extended Session Key for OTAR for a visited network KSv, KSv' Session Authentication Key for a visited network

LA Location Area LDB Linking Data Base **MCC** Mobile Country Code **MLE** Mobile Link Entity Mobility Management MM Mobile Network Code **MNC** Mobile Network Identity MNI MRS Mobile Radio Stack Mobile Station MS

MSC Message Sequence Chart
OTAR Over The Air Re-keying
PDU Protocol Data Unit

PISN Private Integrated Services Network
P-LDB Participating Linking Data Base

PTT Push To Talk
req, _req request
resp, _resp response
RS Random Seed

RSI Removal of Subscriber Information

RSO Random Seed for OTAR
SAP Service Access Point
SCK Static Cipher Key

SCKN Static Cipher Key Number

SCK-VN Static Cipher Key Version Number SCKX Extended Static Cipher Key

SDL Specification and Description Language

SDS Short Data Service

SIP/IP Session Initiation Protocol/Internet Protocol

SS Supplementary Service

SSCK Sealed Static Cipher Key

SSCKX Sealed Extended Static Cipher Key

SSI Short Subscriber Identity

SwMI Switching and Management Infrastructure

SwMI-MM Switching and Management Infrastructure - Mobility Management

TEA TETRA Encryption Algorithm
TEI Terminal Equipment Identifier
TS Technical Specification
TSI TETRA Subscriber Identity
VAC Visitor Authentication Centre

VDB Visitor Data Base

VMM Visited Mobility Management

4 Overview

4.1 General

ANF-ISIMM shall allow the operation of MM, authentication and Over The Air Re-keying (OTAR) services for migrating or migrated individual subscribers. In addition, ANF-ISIMM supports the group linking and group attachment/detachment services over the ISI.

NOTE: The AI MM services are defined in ETSI EN 300 392-2 [1], clause 15. The AI authentication and the OTAR key management services are defined in ETSI EN 300 392-7 [3], clause 4.

4.2 Applicability

4.2.1 Entities

ANF-ISIMM is applicable for the MM entities in SwMIs, i.e. the SwMI MMs. The SwMI MMs correspond in the SwMI side to the MMs in MSs (MS-MMs) as defined in ETSI EN 300 392-2 [1], clauses 15 and 16.

4.2.2 Services

The ANF-ISIMM services shall be applicable, and thus, enable the extension of the following TETRA services over the ISI:

- a) registration on individual subscriber demand;
- b) registration on SwMI demand (on individual subscriber visited SwMI demand);
- c) registration initiated by MLE when change of Location Area (LA) occurs, except forward registration;
- d) de-registration on individual subscriber demand;
- e) de-registration on SwMI demand (on visited and on individual subscriber home SwMI demand);
- f) attachment of group identities on individual subscriber demand;
- g) attachment of group identities on SwMI demand (on group visited and on group home SwMI demand);
- h) detachment of group identities on individual subscriber demand;
- i) detachment of group identities on SwMI demand (on group visited and on group home SwMI demand);
- j) authentication on SwMI demand (on individual subscriber visited SwMI demand);
- k) authentication on individual subscriber demand;
- 1) OTAR SCK generation service on individual subscriber demand;

- m) OTAR SCK generation service on SwMI demand (on individual subscriber visited SwMI demand);
- n) OTAR SCK delivery service on individual subscriber demand;
- o) OTAR SCK delivery service on SwMI demand (on the individual subscriber home SwMI demand);

NOTE: The services in a) to i) are defined in ETSI EN 300 392-2 [1], clauses 15 and 16; the services in j) to o) are defined in ETSI EN 300 392-7 [3], clause 4.

The ANF-ISIMM services extend the above mentioned services over ISI as follows:

- migration: services in a) to c);
- de-registration: service in d) and e);
- group attachment and attachment to linked group: services in f) and g);
- group detachment and detachment from linked group: services in h) and i);
- authentication: services in j) and k);
- OTAR: services in l) to o).

In addition, the ANF-ISIMM profile update service supports, as part of migration service or as an independent service, the individual subscriber TETRA supplementary service profile exchange between the SwMI, as defined in ETSI EN/ETS 300 392-12 [2]. Consequently, the supplementary service profiles of a group may be exchanged as part of ANF-ISIMM group attachment service or as an independent service.

4.3 Testability

The ANF-ISIMM shall be testable over the ISI. Testing is intended to be performed at the ISI interface. The testing methods are outside the scope of the present document.

4.4 Provision/withdrawal

The provision and the withdrawal of the ANF-ISIMM services shall be by pre-arrangement between the SwMI operators. In addition, the services may be withdrawn for administrative reasons by the SwMI operator.

The definition of the provision and withdrawal of the ANF-ISIMM services are outside the scope of the present document.

4.5 Activation/deactivation

The activation and deactivation of the ANF-ISIMM services is done upon provision and withdrawal of the ANF-ISIMM services, respectively.

4.6 Charging

The charging is outside the scope of the present document.

5 The generic ANF-ISIMM stage 1 service model

5.1 ANF-ISIMM - the service provider

ANF-ISIMM shall be a SwMI V+D layer 3 (network layer) service provider. ANF-ISIMM shall offer services to SwMI MMs.

The generic stage 1 service model is illustrated in figure 5.1. The control aspects of the services are defined in terms of primitives. The primitives are sent across the ISIMM Service Access Points (ISIMM-SAPs) between the service provider and the service users. The ANF-ISIMM services use the following four generic service primitives:

- request (req);
- indication (ind);
- response (resp); and
- confirm (conf).

The service-specific primitives are defined for each service as part of the stage 1 service description in the following clauses. In the stage 1 descriptions, the ANF-ISIMM shall been seen as one entity.

NOTE: The stage 2 and 3 descriptions follow the stage 1 descriptions. In the stage 2 descriptions the ANF-ISIMM service behaviour is broken to Functional Entities (FEs). The stage 3 descriptions define the protocol aspects of the ANF-ISIMM services.



Figure 5.1: ANF-ISIMM stage 1 service model

5.2 SwMI MMs - the ANF-ISIMM service users

The SwMI MMs shall have the following generic roles as ANF-ISIMM service users:

- The individual subscriber home SwMI MM:
 - The home SwMI MM shall be the SwMI MM in which the individual subscriber has permanent subscription.
- The group home SwMI MM:
 - The group home SwMI MM shall be the SwMI MM in which group information is permanently stored.
- The individual subscriber visited SwMI MM:
 - The individual subscriber visited SwMI MM shall be the SwMI MM in which the individual subscriber is located.
- The previous visited SwMI MM:
 - The previous visited SwMI MM may exist for the migrating individual subscriber when he is migrating to the new visited SwMI MM if he was registered or migrated prior to the migration.
- The group visited SwMI MM:
 - The group visited SwMI MM shall be the SwMI MM in which the group is attached or being attached to at least one individual subscriber.

- The group linking controlling SwMI MM:
 - The group linking controlling SwMI MM shall be the SwMI MM in which is denominated as the group linking controlling SwMI for a set of linked groups.
- The group linking participating SwMI MM:
 - The group linking participating SwMI MM shall be the SwMI MM in which is denominated as the group linking participating SwMI for a set of linked groups.

The individual subscriber home SwMI MM shall reside within the individual subscriber home SwMI; the group home SwMI MM shall reside inside group home SwMI; the individual subscriber visited SwMI MM may reside in the individual subscriber home SwMI or a subscriber visited SwMI; the previous visited SwMI MM shall reside within the previous visited SwMI (which may be the individual subscriber home SwMI or any other SwMI); the group visited SwMI MM may reside in the group home SwMI or a group visited SwMI. The MNI of a SwMI MM shall be that of the SwMI in which it resides. These SwMI MMs may coincide, i.e. their MNIs may be the same; however, the ANF-ISIMM shall be invoked between these SwMI MMs when they do not coincide.

NOTE: The ANF-ISIMM services are applicable over the ISI, and thus, if the SwMI MMs coincide the internal actions within the SwMI may be carried out using different services and protocols than those defined for ANF-ISIMM. For example, the ISI Mediation Function, which provides the signalling capability across the ISI, may or may not be invoked within one SwMI.

The SwMI MMs shall be collocated with the SwMI databases as follows:

- The individual subscriber home SwMI MM:
 - shall be collocated with the Individual subscriber Home DataBase (I-HDB); and
 - may be collocated the Home Authentication Centre (HAC).
- The group home SwMI MM:
 - shall be collocated with the Group HDB (G-HDB).
- The group linking controlling SwMI MM:
 - shall be collocated with the Group Controlling Linking DB (C-LDB).
- The individual subscriber visited SwMI MM:
 - shall be collocated with the Individual subscriber Visitor DataBase (I-VDB); and
 - may be collocated with the Visitor Authentication Centre (VAC).
- The previous visited SwMI MM:
 - shall be collocated with the I-VDB;
 - may be collocated with the VAC.
- The group visited SwMI MM:
 - shall be collocated with the Group VDB (G-VDB).
- The group linking participating SwMI MM:
 - shall be collocated with the Group Participating Linking DB (P-LDB).

5.3 Stage 1 description conventions

The following clauses define the stage 1 service behaviour. These service descriptions are produced in accordance with Recommendation ITU-T I.130 [4]. Consequently, each stage 1 description comprises:

• the pre-requisite requirements for the service, if any;

- the service definition;
- the service description;
- the service architecture model;
- the normal operation definition:
 - the behaviour of the SwMI MMs, i.e. the actions within the SwMI MM, the updates to the collocated databases and CCs, and the service related actions in the AI (or in the corresponding medium between the SwMI and the individual subscriber). The defined operation shall take place in the order they are defined unless otherwise stated; and
 - the ANF-ISIMM actions which are defined in terms of primitives. In these primitive descriptions, the primitive arguments are defined when they are mapped to the information elements of the ANF-ISIMM Protocol Data Units (PDUs). Other arguments used internally in the SwMI, e.g. for ISI GFP connection establishment purposes, are outside the scope of the present document;

NOTE: The reader is advised to read the stage 2 information flow sequences in conjunction with the stage 1 normal (and exceptional) operation definitions.

- the exceptional operation definition, which shall be applied if the normal operation is rejected or fails;
- the interactions between the different ANF-ISIMM services, and between the ANF-ISIMM services and other TETRA ANF services. These interactions may be complemented by other TETRA ANF or TETRA supplementary service standards.

The service actions are defined for one service instance, i.e. for the invocation and operation of one service, but there may be multiple service instances simultaneously. Clause 39 defines generic ANF-ISIMM service and protocol issues which shall be applicable in conjunction with all ANF-ISIMM services and protocols unless otherwise stated.

6 Migration service description - stage 1

6.1 Pre-requisite requirements for the migration service

In order to hasten the migration for an individual subscriber associated to a MS, the SwMI MM should support the neighbour cell broadcast service, see ETSI EN 300 392-2 [1], clause 18, for the neighbour cells that reside in different SwMIs, i.e. to SwMIs having different MNIs.

NOTE: The neighbour cell information exchange needed between the SwMIs is outside the scope of the present document.

6.2 Service definition

The migration service enables the individual subscriber to migrate between SwMIs with different MNIs and ensure that the individual home SwMI is informed about the current location SwMI of the individual subscriber. The service ensures that the individual subscriber profile or profile reference can be exchanged between the individual subscriber home SwMI and the currently individual subscriber visited SwMI.

In addition, the migration service supports call restoration when the individual subscriber migrates during an established individual call.

6.3 Service description

The migration service as defined in this clause is a mandatory service for SwMI MMs that support ANF-ISIMM.

The migration service allows the individual subscriber to migrate from the individual subscriber home SwMI to an individual subscriber visited SwMI, from one individual subscriber visited SwMI to another individual subscriber visited SwMI or from an individual subscriber visited SwMI back to the individual subscriber home SwMI. In support of that, ANF-ISIMM shall comprise the following functionality:

- the individual subscriber home SwMI MM and the individual subscriber visited SwMI MM shall update the individual subscriber's migration to I-HDB and I-VDB, respectively, for location tracking purposes;
- the individual subscriber's migration profile(s) shall be created for service authorization purposes:
 - the migration profile(s) shall comprise the basic migration profile and the SS-migration profile(s) as applicable for the supplementary services. The migration profile(s) shall either be created from the pre-defined migration profile(s) or they shall be exchanged between the home SwMI MM and the individual subscriber visited SwMI MM. The service profile(s) shall be saved in the I-VDB and they may be saved in the I-HDB;
- NOTE 1: The parameter values of the pre-defined migration profiles are outside the scope of the present document.

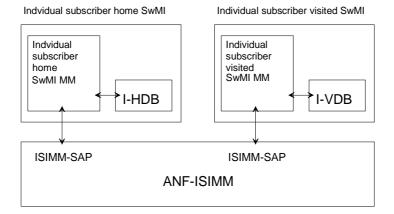
 Also the mechanisms how these pre-defined profiles are defined in the first place are outside the scope of the present document.
- if the individual subscriber is engaged in an individual call when he migrates and the call restoration is supported, the ANF-ISIMM shall support the exchange of information needed for the call restoration. The call restoration is described in sub-part ETSI EN 300 392-3-12 [9]; and
- NOTE 2: The support of call restoration in conjunction with announced type 1 cell re-selection, see ETSI EN 300 392-2 [1], clause 18.3.4.7.6, is outside the scope of the present document.
- if the previous visited SwMI MM exists for the individual subscriber, the Removal of Subscriber Information (RSI) service (as defined in clause 8) shall be invoked. The RSI service e.g. removes the old I-VDB record from the previous visited SwMI MM. In addition, if the individual subscriber is engaged in an individual call when he migrated, the RSI invokes the call restoration from the SwMI where the individual subscriber was previously located to the SwMI where the individual subscriber is now located (which might be the individual subscriber home SwMI or any other individual subscriber visited SwMI).

See also annex A which clarifies the interactions between the migration and RSI services.

6.4 Service architecture

Figure 6.1 illustrates the service architecture of the migration service.

NOTE: The home SwMI in figure 6.1 is the individual subscriber home SwMI.



NOTE: The arrows illustrate the information exchange routes of the service. In the case of a solid arrow, the information exchange is mandatory; in the case of a broken arrow, the information exchange is conditional.

Figure 6.1: The service architecture of the migration service

6.5 Normal procedures

6.5.1 Invocation

6.5.1.1 Invocation criteria

The individual subscriber visited SwMI MM shall invoke ANF-ISIMM if the following conditions are met:

- the individual subscriber visited SwMI MM receives the migration request from the individual subscriber. The migration request is identified by the receipt of U-LOCATION UPDATE DEMAND PDU as defined in ETSI EN 300 392-2 [1], clause 16;
- according to the I-VDB, the individual subscriber is not registered (nor migrated) in the individual subscriber visited SwMI MM, i.e. there is no valid I-VDB record for the individual subscriber; and
- there is no pre-defined information in the individual subscriber visited SwMI MM indicating that only the restricted migration as defined in clause 7 will be granted to the individual subscriber or that the individual subscriber is not allowed to migrate into the SwMI.

6.5.1.2 Invocation of ANF-ISIMM

If the migration invocation criteria is met, the individual subscriber visited SwMI MM shall create an I-VDB record for the individual subscriber. The I_VDB shall include the time when the record is created. Then, the individual subscriber visited SwMI MM shall invoke ANF-ISIMM by issuing the Migration_req. The primitive shall contain the following information:

- a) ANF-ISIMM invoke id: the individual subscriber visited SwMI MM shall allocate a unique value to be used during the invocation and operation of the service;
- b) Individual Short Subscriber Identity (ISSI) of the individual subscriber;
- c) MNI of the individual subscriber;
- d) MNI of the individual subscriber visited SwMI MM;
- e) migration type, which shall be either:
 - migration: if the location update type in the received U-LOCATION UPDATE PDU does not indicate call restoration, e.g. is "Migrating location updating"; or

- migration with call restoration: if the location update type in the received U-LOCATION UPDATE PDU indicates call restoration, e.g. "Call restoration migrating location updating";

the Migration type information shall be used to indicate whether the individual subscriber requests his ongoing individual calls to be restored for him;

- NOTE 1: If the AI location update type (indicated by migrating subscriber) indicates call restoration, it is interpreted as a request to restore the call across the ISI. In addition, the call restoration procedures as defined in clauses 14 and 18 in ETSI EN 300 392-2 [1], are applicable.
- NOTE 2: As defined in clause 8 the individual subscriber home SwMI MM indicates the call restoration to the previous visited SwMI MM, and the previous visited SwMI may restore or clear the ongoing individual call(s). The call(s) are restored if the individual subscriber home SwMI, the individual subscriber visited SwMI and the previous visited SwMI (which may be equal to the individual subscriber home SwMI) support the call restoration service for the individual subscriber. If the call restoration is not supported by all of the three SwMIs for the individual subscriber, the previous visited SwMI clears the ongoing calls.
- NOTE 3: If the TEI or ITSI is disabled then the first U-LOCATION UPDATE DEMAND PDU request sent by the migrating MS contains either "Migrating location updating" or "Service restoration migrating location updating". After the identity exchange (reception of D-LOCATION UPDATE PROCEEDING PDU containing V-ASSI) the MS sends U-LOCATION UPDATE DEMAND PDU with "Disabled MS updating". Thus the visited SwMI has knowledge of the disabled state of the MS/ITSI.
- NOTE 4: It is not mandatory to perform restricted migration to a temporarily disabled MS/ITSI. The visited SwMI is allowed to perform normal migration for a temporarily disabled MS/ITSI because of backward interoperability reasons or if the visited SwMI is going to enable the TEI/ITSI after the migration.
- f) restricted migration support, which shall be either:
 - supported: if the individual subscriber visited SwMI MM supports restricted migration for the individual subscriber; or
 - not supported: if the individual subscriber visited SwMI MM does not support restricted migration for the individual subscriber;
- supported pre-defined profile references: the information shall contain the references of the pre-defined migration profile set which may be used for the individual subscriber in the individual subscriber visited SwMI. The information shall be a set of one to sixteen pre-defined profile reference sets. Each Profile reference set shall be a number from one to sixteen. One profile reference set shall refer to the pre-defined migration profile(s) of which the contents are known to the individual subscriber home and to the visited SwMI MM. Each reference set shall correspond to a basic and possibly to one or more SS-migration profiles. One reference set shall contain all the profile information needed for the creation of the migration profile(s) for the individual subscriber in the visited SwMI MM;
- h) profile exchange support information, which shall be either:
 - supported: if the individual subscriber visited SwMI MM supports the exchange of basic and SS-migration profiles for the individual subscriber, i.e. if the individual subscriber home SwMI may send them to the individual subscriber visited SwMI MM to be used for the individual subscriber while he is migrated; or
- NOTE 5: The type "Supported" implies that the types 2), 3a) and 3b) as defined in clause 6.5.2 are supported by the individual subscriber visited SwMI MM.
 - not supported: if the individual subscriber visited SwMI MM does not support the exchange of the migration profile(s) for the individual subscriber;
- i) group information in subscriber profile:
 - supported: if the individual subscriber visited SwMI MM supports the inclusion of group information in the individual subscriber profile; or not supported: if the visited individual subscriber SwMI MM does not support the inclusion of group information in the individual subscriber profile;
- j) authentication invocation, which shall be "Not invoked". The information shall indicate that the authentication service is not invoked on the migrating individual subscriber;

NOTE 6: The interaction with the authentication service is defined in clause 12.7.

- k) recovery: the value shall be "No recovery";
- optionally: age stamp, if the age of the recorded migration request is greater than zero, i.e. if the Migration_req
 is not sent immediately upon receipt of the migration request from the individual subscriber. If included, the
 age stamp shall indicate in seconds the time that has elapsed since the individual subscriber visited SwMI MM
 received the individual subscriber's migration request;
- m) conditionally: call restoration support type, if migration type is "migration with call restoration". It shall be either:
 - supported: if the individual subscriber visited SwMI supports call restoration across the ISI for the individual subscriber; or
 - not supported: if the individual subscriber visited SwMI does not support call restoration across the ISI for the individual subscriber;
- NOTE 7: As defined in clause 8 the previous visited SwMI restores ongoing individual calls if the individual subscriber home SwMI, the individual subscriber visited SwMI and the previous visited SwMI (which may be the individual subscriber home SwMI) support the call restoration service for the individual subscriber. This parameter indicates whether the individual subscriber visited SwMI supports call restoration for the individual subscriber.
- n) optionally: the length of the PISN number of the individual subscriber visited SwMI MM and the PISN number. If included, the individual subscriber home SwMI MM shall save and use the PISN number for addressing purposes over the ISI to cater for the individual subscriber; and
- NOTE 8: The PISN number may be used to indicate the preferred gateway if the individual subscriber visited SwMI MM has several E1 bases gateways with different PISN numbers. The different gateways may be used e.g. to traffic load purposes or to optimize distances in the case of a wide area SwMI.
- o) optionally: proprietary information. The content of the proprietary information is outside the scope of the present document.

6.5.2 Operation

6.5.2.1 General

Upon receipt of the Migration_ind (containing the same information as the corresponding Migration_req) from ANF-ISIMM, the individual subscriber home SwMI MM shall verify that the migration is allowed to continue:

- if the age stamp is included, verify that the age stamp in the received Migration_ind indicates a newer migration than the currently recorded migration or registration in the individual subscriber's I-HDB record; and
- the individual subscriber home SwMI of the migrating subscriber may verify if the individual subscriber has the rights to migrate to the individual subscriber visited SwMI. The details of the verification on the individual subscriber's rights to migrate are outside the scope of the present document.

If the individual subscriber home SwMI MM does not reject the migration or grant the restricted migration to the individual subscriber as described in clause 7 then the individual subscriber home SwMI MM shall continue the operation of the migration service according to one of the following cases:

- by using the pre-defined profile(s) for the individual subscriber. In this case, the operation continues as defined in clause 6.5.2.2;
- 2) by exchanging the basic migration profile with the individual subscriber visited SwMI MM. In this case, the operation continues as defined in clause 6.5.2.3;
- 3) by exchanging the basic and SS-migration profiles with the individual subscriber visited SwMI MM. The SS-migration profile(s) are exchanged either before the final migration approval (sub-case 3a)) or after the final migration approval (sub-case 3b). In this case, the operation continues as defined in clause 6.5.2.3.

NOTE: After the final migration approval the individual subscriber visited SwMI MM allows the individual subscriber to migrate in the AI (i.e. the D-LOCATION UPDATE ACCEPT is sent), and the migration service does not support any means to reject the migration after that.

Figure 6.2 illustrates the cases 2), 3a) and 3b).

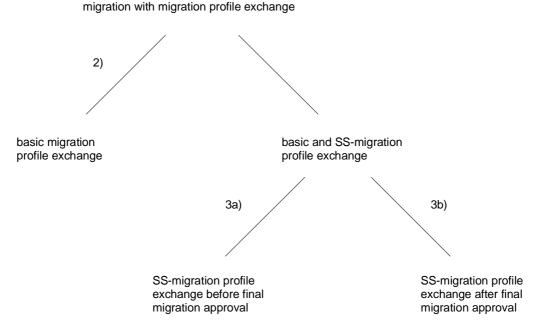


Figure 6.2: Illustration of the migration profile exchange cases 2), 3a) and 3b)

6.5.2.2 Migration with pre-defined migration profile(s) (applicable for case 1)

6.5.2.2.1 Support for call restoration

If the migration has not been rejected or the restricted migration is not to be granted to the individual subscriber (as described in clause 7), and if the migration type is "migration with call restoration" in the received Migration_ind, then the individual subscriber home SwMI MM shall continue the operation in one of the following ways:

- if the call restoration support type is "supported" in the Migration_ind the individual subscriber home SwMI shall indicate in the RSI service as defined in clause 8.4.1.1 that the new individual subscriber visited SwMI (which might be the individual subscriber home SwMI or any other SwMI) supports call restoration. The call restoration is defined in ETSI EN 300 392-3-12 [9]; or
- if the call restoration support type is "not supported" in the Migration_ind and/or if the individual subscriber home SwMI does not support call restoration: The individual subscriber home SwMI MM shall indicate in the RSI service that the new individual subscriber visited SwMI (which might be the individual subscriber home SwMI or any other SwMI) does not support call restoration.

NOTE: In order to hasten the call restoration it is invoked at this stage as the migration is to be approved, even if the final approval has not been sent. However, it is still possible that the individual subscriber's migration fails resulting in clearing the call. The call restoration and the clearing of the call are defined in ETSI EN 300 392-3-12 [9].

6.5.2.2.2 Final migration approval

6.5.2.2.2.1 Updates to I-HDB

If the migration has not been rejected or the restricted migration is not to be granted to the individual subscriber (as defined in clause 7), the individual subscriber home SwMI MM shall:

update the individual subscriber's registration status as "registered, migrated" in the I-HDB record;

- save the age of the migration request to the I-HDB so that the individual subscriber home SwMI MM is able to determine the age of the recorded migration at any time. If the age stamp was not included in the Migration_ind, the current age shall be considered as zero; and
- update the location information as the MNI of the individual subscriber visited SwMI (which might be the individual subscriber home SwMI or any other SwMI) and, if included, the PISN number of the individual subscriber visited SwMI MM in the I-HDB record.

In addition, the individual subscriber home SwMI MM may save the information that the pre-defined migration profile(s) are used for the individual subscriber.

The age of the recorded migration may be saved e.g. by updating the current real time or by using a relative time from which the individual subscriber home SwMI MM shall be able to derive the elapsed time. The individual subscriber home SwMI MM shall save the information in order to compare competing migration requests, if needed. This may take place e.g. if the individual subscriber home SwMI MM receives two Migration_inds for the individual subscriber from two different SwMI MMs. This, again, may take place when the individual subscriber is roaming between two individual subscriber visited SwMIs and the individual subscriber requests migration in both of them within a very short time.

6.5.2.2.2.2 Invocation of Removal of Subscriber Information (RSI)

The RSI service shall be invoked, if applicable, as defined in clause 8.4.1.1.

6.5.2.2.3 Sending of migration approval

The individual subscriber home SwMI MM shall send the Migration_resp to ANF-ISIMM indicating that the individual subscriber home SwMI MM has approved the migration. The primitive shall contain the following information:

- a) ANF-ISIMM invoke id: the value shall be the same as in the received Migration_ind;
- b) ISSI;
- c) migration type, which shall be either:
 - migration: if the migration type was "migration" in the received Migration_ind, or if the migration type was "migration with call restoration" but the call restoration support type was "not supported" in the received Migration ind; or
 - migration with call restoration: if the migration type was "migration with call restoration" and the call restoration support type was "supported" in the received Migration_ind;
- d) used pre-defined profile reference: the information shall contain the reference of the pre-defined migration profile set which shall be used for the individual subscriber in the individual subscriber visited SwMI MM. The information shall be a number from one to sixteen, and the value shall be one of the values received as Pre-defined profile information in the Migration_ind;
- e) recovery: the value shall be "No recovery";
- f) optionally: proprietary information. The content of the proprietary information is outside the scope of the present document.

Then, the individual subscriber home SwMI MM shall become idle.

6.5.2.2.2.4 Receipt of migration approval

Upon receipt of Migration_conf (containing the same information as the corresponding Migration_resp) from the ANF-ISIMM, the individual subscriber visited SwMI MM shall:

- verify that ANF-ISIMM invoke id is correct, i.e. the value is the same as in the sent Migration_req;
- derive the contents of the migrated profiles (both basic and if needed SS) for the individual as indicated by the pre-defined profile set reference;
- update the registration status as "registered, migrated" to the I-VDB record; and

• send the D-LOCATION UPDATE ACCEPT PDU granting the migration to the individual subscriber as defined in ETSI EN 300 392-2 [1], clause 16.

Then, the individual subscriber visited SwMI MM shall become idle.

6.5.2.3 Migration with migration profile exchange (applicable for case 2, 3a and 3b)

6.5.2.3.1 Basic migration profile exchange

6.5.2.3.1.1 Sending of original basic migration profile

The individual subscriber home SwMI MM shall provide the individual subscriber visited SwMI MM with the original basic migration profile by sending the Profile update_req to ANF-ISIMM. The primitive shall contain the following information:

NOTE 1: The term original migration profile, basic or SS-migration, is used for the profile which the individual subscriber home SwMI MM sends to the individual subscriber visited SwMI MM.

- a) ANF-ISIMM invoke id: the value shall be the same as in the received Migration_ind;
- b) ISSI;
- following conditional element(s) present information element shall be "Not present" and indicate that the MNI
 of the individual subscriber and the MNI of the individual subscriber visited SwMI MM shall not follow this
 information in the primitive;
- d) profile type: the value shall be "Individual subscriber";
- e) individual basic migration profile (original): the original individual basic migration profile shall indicate the individual basic service profile that the individual subscriber home SwMI MM requests to be used for the individual subscriber in the individual subscriber visited SwMI MM. The profile shall contain the following information:
 - profile status, shall be "Profile Replacement";
 - point-to-point service, shall be either:
 - supported; or
 - not supported;
 - point-to-multipoint service, shall be either:
 - supported; or
 - not supported;
 - point-to-multipoint acknowledged service, shall be either:
 - supported; or
 - not supported;
 - point-to-multipoint broadcast service, shall be either:
 - supported; or
 - not supported;
 - speech service, shall be either:
 - one of more of the supported services; or
 - not supported;

circuit mode unprotected data service, shall be either:

supported; or

not supported;

-	circuit mode protected (low) data service, shall be either of the following:
	■ supported; or
	■ not supported;
-	circuit mode protected (high) data service, shall be either of the following:
	supported; or
	not supported;
-	interleaving depth, shall be as follows:
	no interleaving:
	o supported; or
	o not supported;
	short interleaving depth shall be either of the following:
	o supported; or
	o not supported;
	medium interleaving depth shall be either of the following:
	o supported; or
	o not supported;
	long interleaving depth shall be either of the following:
	o supported; or
	o not supported;
-	duplex service, shall be either:
	supported; or
	not supported;
-	IP service shall be either:
	supported; or
	not supported;
-	authentication service shall be either:
	 supported; or
	not supported;
-	OTAR SCK generation service shall be either:
	 supported; or
	not supported;

- OTAR SCK delivery service shall be either:
 - supported; or
 - not supported;
- AI encryption state list, shall specify all the AI encryption states that the individual subscriber may support (i.e. is able to and allowed to support) in the SwMI where the individual subscriber is currently located. The possible supported states are the following:
 - 1;
 - 2; and
 - **3**;

the values are defined in ETSI EN 300 392-7 [3], clause 6.2 as security class and they indicate e.g. the type of the supported encryption keys for the individual subscriber, if any. In addition, the values 2 and 3 shall imply that the AI encryption is supported for the individual subscriber for the circuit mode speech and data services, SDS and IP service;

- end-to-end encryption shall be either:
 - supported; or
 - not supported;

the value supported shall mean that the end-to-end encryption may be used. The end-to-end encryption is applicable for the circuit mode speech and data services. The use of the end-to-end encryption shall be determined on the invocation of each service instance, when the call is invoked;

- number of SS-information: shall be a value from 0 to 32 and indicate the number of following SS-information elements:
 - conditionally: SS-information, element shall be present as many times as indicated by the "Number of SS-information" element. One information element shall define one supplementary service. The information element shall contain the following two sub-elements:
 - SS-type: shall identify a TETRA supplementary service, see clause 37.3.84;
 - SS-status: shall indicate if the supplementary service indicated in the first sub-element is supported or not for the individual subscriber, and if supported whether the original SS-migration profile will be sent to the individual subscriber visited SwMI MM. The element shall have one of the following:
 - not supported: shall indicate that the supplementary service is not supported;
 - supported, with original SS-migration profile: shall indicate that the supplementary service is supported with the corresponding original SS-migration profile (i.e. the original SS-migration profile will be sent in the following SS-profile update req); or
 - supported, without original SS-migration profile: without original SS-migration profile: shall indicate that the supplementary service is supported without the corresponding original SS-migration profile;
- optionally: default SS-information. If included, shall be one of the following:
 - shall not be supported: shall indicate that the TETRA supplementary services that are not listed in the SS-information elements shall not be supported for the individual subscriber; or
 - shall be supported: shall indicate that the TETRA supplementary services that are not listed in the SS-information elements may be supported for the individual subscriber;
- optionally: MS-ISDN digits shall be either:
 - supported; or

- not supported;
- optionally: SDS profile. If included, shall be used to indicate "Supported" or "Not supported" for each of the following SDS sub-elements:
 - pre-defined short message;
 - user defined short message;
 - user defined Data 1;
 - user defined Data 2;
 - user defined Data 3; and
 - user defined Data 4;
- optionally: advanced link, shall be either:
 - supported; or
 - not supported;
- optionally: maximum number of timeslots, shall be one of the following:
 - up to one slot;
 - up to two slots;
 - up to three slots; or
 - up to four slots;
- optionally: call time-out timer (T310), shall be one of the following:
 - 30 seconds;
 - 45 seconds;
 - 60 seconds;
 - 2 minutes;
 - 3 minutes;
 - 4 minutes;
 - 5 minutes;
 - 6 minutes;
 - 8 minutes;
 - 10 minutes;
 - 12 minutes;
 - 15 minutes;
 - 20 minutes; or
 - 30 minutes;

- optionally: call time-out set-up phase timer (T301), shall be one of the following:
 - 1 second;
 - 2 seconds;
 - 5 seconds;
 - 10 seconds;
 - 20 seconds;
 - 30 seconds; or
 - 60 seconds;
- optionally: group information, the information element may be repeated. One information element shall specify the relationship between the individual subscriber and the indicated group. One information element shall contain the following sub-elements:
 - GSSI of the group. The individual subscriber is allowed to attach to the group;
 - subscriber status, shall indicate one of the following:
 - not important subscriber; or
 - important subscriber;
 - class of usage: shall have a value from 0 to 7, see ETSI EN 300 392-2 [1], clause 16.10.6; and
 - optionally: proprietary information. The content of the proprietary information is outside the scope of the present document;
- optionally: proprietary information. The content of the proprietary information is outside the scope of the present document;
- f) SS-profile update indicator, which shall be one of the following:
 - SS-profile update_req not applicable: the sending of the original SS-migration profiles to the individual subscriber visited SwMI MM is not applicable for the individual subscriber;
 - SS-profile update_req sent before final migration approval: The original SS-migration profile(s) are exchanged before the Migration_resp is issued; or
 - SS-profile update_req sent after the Migration_resp: the original SS-migration profiles are exchanged after the Migration_resp is issued; and
- g) recovery: the value shall be "No recovery"; and
- h) optionally: proprietary information. The content of the proprietary information is outside the scope of the present document.

The SS-profile update indicator shall indicate if the individual subscriber home SwMI MM sends the original SS-migration profiles to the individual subscriber visited SwMI MM. The sending of a particular original SS-migration profile is mandatory if the two following conditions are met:

- if the SS-migration profile is required in the individual subscriber visited SwMI MM for a migrated individual subscriber according to the corresponding supplementary service sub-part of ETSI EN/ETS 300 392-12 [2]; and
- if the support of the corresponding supplementary service is requested for the individual subscriber in the individual subscriber visited SwMI MM as part of the basic migration profile.

In addition, if the individual subscriber home SwMI MMs sends one or more SS-migration profiles to the individual subscriber visited SwMI MM the SS-profile update indicator shall indicate when the SS-migration profiles are sent to the individual subscriber visited SwMI MM. Thus, they are sent to the individual subscriber visited SwMI MM, i.e. either:

- according to case 3a): before the Migration_resp is issued, i.e. immediately after the Profile update_req is issued:
- if the SS-migration profiles that are created by the individual subscriber visited SwMI MM may cause the individual subscriber home SwMI MM to reject the migration or to allow only the restricted migration for the individual subscriber, see clause 7, then the individual subscriber home SwMI MM shall send the SS-profile update_req before the Migration_resp is sent. This may be the case if certain supplementary services are not supported in the individual subscriber visited SwMI, e.g. Supplementary Service Call Authorized by Dispatcher (SS-CAD) or Supplementary Service Barring of Outgoing Calls (SS-BOC), see ETSI EN 300 392-10-6 [6] and ETSI EN 300 392-10-18 [7] respectively; or
- according to case 3b): immediately after the Migration resp.

NOTE 2: The possible advantage of sending the original SS-migration profiles after approving the migration is to hasten the individual subscriber's migration in the AI.

6.5.2.3.1.2 Creation of basic migration profile

Upon receipt of the Profile update_ind (containing the same information as the corresponding Profile update_req) from ANF-ISIMM, the individual subscriber visited SwMI MM shall verify that the received ANF-ISIMM invoke id is correct, i.e. the value is the same as in the sent Migration_req.

Then, the individual subscriber visited SwMI MM shall create the basic migration profile for the migrated individual subscriber. The profile shall contain the individual subscriber's service authorization in the current location of the individual subscriber (which might be in either the individual subscriber home SwMI or the individual subscriber visited SwMI) as defined in clause 6.5.2.3.1.3. The individual subscriber visited SwMI MM shall create the basic migration profile in one of the following ways:

- the original migration profile shall be used as received from the individual subscriber home SwMI MM, i.e. the services are supported for the individual subscriber as requested by the individual subscriber home SwMI;
- the temporary migration profile shall be created and used while the individual subscriber is migrated in the individual subscriber visited SwMI. In this case the individual subscriber visited SwMI MM does not offer services for the individual subscriber as proposed by the individual subscriber home SwMI MM but creates a temporary profile that shall be used instead. The reason for creating the temporary migration profile may be e.g. that the individual subscriber visited SwMI MM cannot support the services as requested by the individual subscriber home SwMI MM or that the individual subscriber visited SwMI MM restricts the use of its services for migrated individual subscribers.

NOTE: The term temporary migration profile, basic or SS-migration, is used for the profile which the individual subscriber visited SwMI MM sends to the individual subscriber home SwMI MM.

The individual subscriber visited SwMI MM shall save the created migration profile to the I-VDB.

6.5.2.3.1.3 Sending of temporary basic migration profile

The individual subscriber visited SwMI MM shall provide the individual subscriber home SwMI MM with the created basic migration profile information by sending the Profile update_resp to ANF-ISIMM. The primitive shall contain the following information:

- a) ANF-ISIMM invoke id: the value shall be the same as in the sent Migration_req;
- b) ISSI
- c) profile type: the value shall be "Individual subscriber";
- d) basic migration profile info: shall indicate whether the original individual basic migration profile was accepted as received or whether the temporary individual basic migration profile was created. If the temporary individual basic migration profile was created it shall be included in the primitive;

- e) conditionally: if the Basic migration profile info has the value "Redefined by visited SwMI MM", the Individual basic migration profile (temporary) shall be included as follows:

 profile status, shall be "Profile Response";

 point-to-point service, shall be:

 supported; or

 not supported;

 point-to-multipoint service, shall be:

 - supported; or
 - not supported;
 - point-to-multipoint acknowledged service, shall be:
 - supported; or
 - not supported;
 - point-to-multipoint broadcast service, shall be:
 - one of more of the supported services; or
 - not supported;
 - speech service, shall be either of the following:
 - supported; or
 - not supported;
 - circuit mode unprotected data service, shall be either of the following:
 - supported; or
 - not supported;
 - circuit mode protected (low) data service, shall be either of the following:
 - supported; or
 - not supported;
 - circuit mode protected (high) data service, shall be either of the following:
 - supported; or
 - not supported;
 - interleaving depth, shall be as follows:
 - no interleaving:
 - supported; or
 - o not supported;
 - short interleaving depth shall be either of the following:
 - o supported; or
 - not supported;

- medium interleaving depth shall be either of the following:
 - o supported; or
 - o not supported;
- long interleaving depth shall be either of the following:
 - o supported; or
 - o not supported;
- duplex service, shall be one of the following:
 - supported; or
 - not supported;
- IP service shall be one of the following:
 - supported; or
 - not supported;
- authentication service shall be one of the following:
 - supported; or
 - not supported;
- OTAR SCK generation service shall be one of the following:
 - supported; or
 - not supported;
- AI encryption state, shall specify the supported AI encryption state for the individual subscriber. The possible supported state shall be one of the following:
 - 1;
 - 2; and
 - **3**;

the values are defined in ETSI EN 300 392-7 [3], clause 6.2 as security class and they indicate e.g. the type of the supported encryption keys for the individual subscriber, if any. In addition, the values 2 and 3 shall imply that the AI encryption is supported for the individual subscriber for the circuit mode speech and data services, SDS and IP service;

- end-to-end encryption shall be one of the following:
 - supported; or
 - not supported;

the value supported shall mean that the end-to-end encryption may be used. The end-to-end encryption is applicable for the circuit mode speech and data services. The use of the end-to-end encryption shall be determined on the invocation of each service instance, when the call is invoked;

- number of SS-information: shall be a value from 0 to 32 and indicate the number of following SS-information elements:

- conditionally: SS-information, element shall be present as many times as indicated by the "Number of SS-information" element. One information element shall define one supplementary service. The information element shall contain the following two sub-elements:
 - SS-type: shall identify a TETRA supplementary service, see clause 37.3.84;
 - SS-response status: Shall indicate if the supplementary service is supported or not for the individual subscriber. The element shall be either of the following:
 - o not supported: shall indicate that the supplementary service is not supported;
 - o supported: shall indicate that the supplementary service is supported;

if the SS-migration profile is required for the supplementary service, the individual subscriber home SwMI MM shall send the profile in a SS-profile update_req to the individual subscriber visited SwMI MM or the supplementary service is not supported despite of the value of the SS-response status element;

- optionally: MS-ISDN digits shall be either:
 - supported; or
 - not supported;
- optionally: default SS-information. If included, shall be one of the following:
 - shall not be supported: shall indicate that the TETRA supplementary services that are not listed in the SS-information elements shall not be supported for the individual subscriber; or
 - shall be supported: shall indicate that the TETRA supplementary services that are not listed in the SS-information elements may be supported for the individual subscriber;
- optionally: SDS profile. If included, shall be used to indicate "Supported" or "Not supported" for each of the following SDS sub-elements:
 - pre-defined short message;
 - user defined short message;
 - user defined Data 1;
 - user defined Data 2;
 - user defined Data 3; and
 - user defined Data 4;
- optionally: advanced link, shall be one of the following:
 - supported; or
 - not supported;
- optionally: maximum number of timeslots, shall be one of the following:
 - up to one slot;
 - up to two slots;
 - up to three slots; or
 - up to four slots;
- optionally: call time-out timer (T310), shall be one of the following:
 - 30 seconds;
 - 45 seconds;

- 60 seconds;
- 2 minutes;
- 3 minutes;
- 4 minutes;
- 5 minutes;
- 6 minutes;
- 8 minutes;
- 10 minutes;
- 12 minutes;
- 15 minutes:
- 20 minutes; or
- 30 minutes;
- optionally: call time-out set-up phase timer (T301), shall be one of the following:
 - 1 second;
 - 2 seconds;
 - 5 seconds;
 - 10 seconds;
 - 20 seconds;
 - 30 seconds; or
 - 60 seconds;
- optionally: group information, the information element may be repeated. One information element shall specify the relationship between the individual subscriber and the indicated group. One information element shall contain the following sub-elements:
 - GSSI of the group. The individual subscriber is allowed to attach to the group;
 - subscriber status: shall indicate one of the following:
 - o not important subscriber; or
 - o important subscriber;
 - class of usage: shall have a value from 0 to 7, see ETSI EN 300 392-2 [1], clause 16.10.6; and
 - optionally: proprietary information. The content of the proprietary information is outside the scope of the present document;
- optionally: proprietary information. The content of the proprietary information is outside the scope of the present document;
- f) recovery: the value shall be "No recovery"; and
- g) optionally: proprietary information. The content of the proprietary information is outside the scope of the present document.

6.5.2.3.1.4 Receipt of temporary basic migration profile

Upon receipt of the Profile update_conf (containing the same information as the corresponding Profile update_resp) from ANF-ISIMM, the individual subscriber home SwMI MM shall:

- verify that the ANF-ISIMM invoke id is correct in the received primitive, i.e. the value is the same as in the received Migration_ind; and
- verify that the migration is allowed, i.e. that there is no reason to reject the migration based on the received temporary basic migration profile.

In addition, the individual subscriber home SwMI MM may save the temporary basic migration profile in the I-HDB. The saving and use of the temporary basic migration profile is optional in the individual subscriber home SwMI.

6.5.2.3.2 SS-migration profile(s) exchange (applicable for case 3a)

6.5.2.3.2.1 Sending of original SS-migration profile(s)

When applicable, the individual subscriber home SwMI MM shall send the original SS-migration profile(s) immediately after sending the Profile update_req. The original SS-migration profile(s) shall be sent to ANF-ISIMM by using the SS-profile update_req.

The SS-migration profile may be sent simultaneously with the Profile update (before receiving Profile update_conf) from the individual subscriber home SwMI to expedite the migration.

The primitive shall contain the following information:

- a) ANF-ISIMM invoke id: the value shall be the same as in the received Migration_ind;
- b) ISSI;
- following conditional element(s) present information element shall be "Not present" and indicate that the MNI
 of the individual subscriber and the MNI of the individual subscriber visited SwMI MM shall not follow this
 information in the primitive;
- d) profile type: the value shall be "Individual subscriber";
- e) recovery: the value shall be "No recovery";
- f) number of SS-migration profiles: the value shall indicate how many SS-migration profiles (original) follows;
- g) SS-migration profile (original): one or more original SS-migration profiles. Each original SS-migration profile shall be the supplementary service profile that the individual subscriber home SwMI MM requests to be used SwMI for the individual subscriber by the individual subscriber visited SwMI MM(for the corresponding supplementary service). The profile shall contain information as defined in clause 6.5.2.3.2.3 and in ETSI EN/ETS 300 392-12 [2]; and
- h) optionally: proprietary information. The content of the proprietary information is outside the scope of the present document.

6.5.2.3.2.2 Creation of SS-migration profile(s)

Upon receipt of the SS-profile update_ind (containing the same information as the corresponding SS-profile update_req) from ANF-ISIMM, the individual subscriber visited SwMI MM shall:

- verify that the received ANF-ISIMM invoke id is correct, i.e. the value is the same as in the sent Migration_req;
- verify for each received original SS-migration profile that:
 - the supplementary service is supported for the individual subscriber in the individual subscriber visited SwMI; and
 - the SS-migration profile is applicable for the supplementary service, see the corresponding sub-part of ETSI EN/ETS 300 392-12 [2].

If verification on the received original SS-migration profiles is successful, the individual subscriber visited SwMI MM shall create the corresponding SS-migration profile in one of the following ways:

- the original SS-migration profile shall be used as received from the individual subscriber home SwMI MM, i.e. the supplementary service is supported for the individual subscriber as requested by the individual subscriber home SwMI;
- the temporary SS-migration profile shall be created and used for the duration of the migration, i.e. the individual subscriber visited SwMI MM does not support the supplementary service for the individual subscriber as proposed by the individual subscriber home SwMI MM but creates instead a temporary profile (temporary SS-migration profile) that shall be used. The reason for creating the temporary SS-migration profile may be e.g. that the individual subscriber visited SwMI MM cannot support the supplementary service as requested by the individual subscriber home SwMI MM, that the individual subscriber visited SwMI MM restricts the use of the supplementary service for migrated individual subscribers, etc.;

NOTE: The term temporary migration profile, basic or SS-migration, is used for the profile which the individual subscriber visited SwMI MM sends to the individual subscriber home SwMI MM.

• the individual subscriber visited SwMI MM shall verify that the SS-migration profile is created for each supported supplementary service if required, see the corresponding supplementary service sub-part of ETSI EN/ETS 300 392-12 [2]. If not created when required, the supplementary service shall be considered as not supported for the individual subscriber and updated accordingly to the individual subscriber's basic migration profile.

Then, the individual subscriber visited SwMI MM shall save the created SS-migration profile(s) to the I-VDB.

6.5.2.3.2.3 Sending of temporary SS-migration profile(s)

Upon creation of the SS-migration profiles, the individual subscriber visited SwMI MM shall send the SS-profile update_resp to ANF-ISIMM containing the created SS-migration profile(s) information. The primitive shall contain the following information:

- a) ANF-ISIMM invoke id: the value shall be the same as in the sent Migration_req;
- b) ISSI;
- c) profile type: the value shall be "Individual subscriber";
- d) number of not supported SSs; the value shall indicate how many not supported supplementary service indications follows;
- e) conditionally: SS-xx not supported indication, for each supplementary service if the creation of the corresponding SS-migration profile has failed and if the supplementary service requires the SS-migration profile. If present, the information shall indicate that the supplementary service is not supported for the individual subscriber in the individual subscriber visited SwMI. In addition, if present, this information shall override the information included in the basic migration profile. The creation can have failed if e.g. the individual subscriber home SwMI MM did not send the original SS-migration profile for the supplementary service:

NOTE 1: The SS-xx stands for any TETRA supplementary service as defined in ETSI EN/ETS 300 392-10 [5].

- f) number of SS-migration profiles: the value shall indicate how many SS-migration profiles (original) follows;
- g) SS-migration profile (temporary): shall indicate for each received original SS-migration profile the corresponding SS-migration profile information which shall be one of the following:
 - the original SS-migration profile is saved in the I-VDB as the SS-migration profile for that supplementary service;

- the created temporary migration profile which is saved in the I-VDB as the SS-migration profile for that supplementary service. In addition, the contents of the temporary SS-migration profile may be included; or
- the creation of the temporary SS-migration profile failed. If the SS-migration profile is needed for the supplementary service, the corresponding information in the Profile update_resp shall indicate that the supplementary service is not supported for the individual subscriber; and
- NOTE 2: The rules to return a particular temporary SS-migration profile, if created, is supplementary service dependant and is defined in each supplementary service description, see ETSI EN/ETS 300 392-12 [2].
- h) optionally: proprietary information. The content of the proprietary information is outside the scope of the present document.

6.5.2.3.2.4 Receipt of temporary SS-migration profile(s)

Upon receipt of the SS-profile update_conf (containing the same information as the corresponding SS-profile update_resp) from ANF-ISIMM, the individual subscriber home SwMI MM shall:

- verify that the ANF-ISIMM invoke id is correct in the received primitive, i.e. the value is the same as in the received Migration_ind; and
- verify that the migration is allowed, i.e. that there is no reason to reject the migration based on the received temporary SS-migration profile(s).

In addition, the individual subscriber home SwMI MM may save the temporary SS-migration profile(s) in the I-HDB. The saving and use of the temporary SS-migration profile(s) is optional in the individual subscriber home SwMI.

6.5.2.3.3 Support for call restoration

As defined in clause 6.5.2.2.1, this clause shall be applicable for cases 2), 3a) and 3b).

6.5.2.3.4 Final migration approval (applicable for cases 2), 3a) and 3b))

6.5.2.3.4.1 Updates to I-HDB

As defined in clause 6.5.2.2.2.1, except that the individual subscriber home SwMI MM shall not save the information that the pre-defined migration profiles are used.

6.5.2.3.4.2 Invocation of RSI

The RSI service shall be invoked, if applicable, as defined in clause 8.4.1.1.

6.5.2.3.4.3 Sending of migration approval

As defined in clause 6.5.2.2.2.3 except that the following information shall replace the corresponding information in the Migration_resp (and in the corresponding Migration_conf):

a) used pre-defined profile reference: the information shall not refer to any pre-defined migration profile set as the pre-defined migration profile sets are not used (but replaced by the migration profile exchange between the SwMIs).

6.5.2.3.4.4 Receipt of migration approval

As defined in clause 6.5.2.2.2.4.

6.5.2.3.5 SS-migration profile exchange after final migration approval (applicable for case 3b))

6.5.2.3.5.1 Sending of original SS-migration profile(s) after final migration approval

As defined in clause 6.5.2.3.2.1, except that the SS-profile update req is sent immediately after the Migration resp.

6.5.2.3.5.2 Creation of SS-migration profile(s) after final migration approval

As defined in clause 6.5.2.3.2.2.

6.5.2.3.5.3 Sending of temporary SS-migration profile(s) after final migration approval

As defined in clause 6.5.2.3.2.3, except that the individual subscriber visited SwMI MM shall become idle after sending the SS-profile update_resp.

6.5.2.3.5.4 Receipt of temporary SS-migration profile(s) after final migration approval

Upon receipt of the SS-profile update_conf (containing the same information as the corresponding SS-profile update_resp) from ANF-ISIMM, the individual subscriber home SwMI MM shall verify that the ANF-ISIMM invoke id is correct in the received primitive, i.e. the value is the same as in the received Migration_ind.

In addition, the individual subscriber home SwMI MM may save the temporary SS-migration profile(s) in the I-HDB. The saving and use of the temporary SS-migration profile(s) is optional in the individual subscriber home SwMI.

Then, the individual subscriber home SwMI MM shall become idle.

6.6 Exceptional procedures

6.6.1 General

Clauses 6.6.2 and 6.6.3 define the exceptional procedures that shall be applied if the normal operation of the migration service fails. If applicable, these exceptional procedures shall be overridden by the restricted migration service.

NOTE 1: All exceptional procedures that are applied within one SwMI are outside the scope of the present document. Such exceptional procedures are e.g. exceptional procedures if the service cannot be invoked or continued over the ISI or if there is no inter-TETRA connection permanently or temporarily available to the peer SwMI MM, etc.

Both the individual subscriber home SwMI MM and the individual subscriber visited SwMI MM shall be able to abort the migration procedure at any time during the migration sequence by sending Migration reject_req indicating appropriate rejection cause.

Generally, if the Migration_resp and Migration_conf have been exchanged between the individual subscriber home and the individual subscriber visited SwMI MMs the migration shall be granted for the migrating individual subscriber in the AI and the databases shall be updated accordingly. However, if the operation fails before the exchange of the Migration_resp and the Migration_conf the ANF-ISIMM migration service shall be considered as rejected and the following shall take place:

- the individual subscriber home SwMI MM shall send the Migration reject_req to the ANF-ISIMM which shall deliver the corresponding Migration reject_ind to the individual subscriber visited SwMI MM, if possible; and
- the database updates as defined under normal operation shall be cancelled in the I-VDB and if the migrating MS was reliably identified the registration status shall be updated as "De-registered, migration rejected" in the I-HDB

The Migration reject_req (and the corresponding Migration reject_ind) shall contain the following information:

- a) ANF-ISIMM invoke id: the value shall be the same as in the received Migration_ind;
- b) ISSI;

- c) migration rejection cause, which shall be one of the following:
 - unknown error: a generic error cause, which shall be used when the other error causes are not applicable migration may be re-invoked;
 - unknown subscriber;
 - unknown SwMI:
 - temporary error migration may be re-invoked;
 - service not supported, e.g. service not supported for the subscriber;
 - too old age stamp, i.e. the age stamp in the received request is older than the age of the registration status update in the I-HDB;
 - migration/restricted migration not allowed;
 - migration profile rejection;
 - unknown pre-defined profile migration may be re-invoked; or
 - authentication failed;
- d) recovery: the value shall be "No recovery";
- e) optionally: MNI of the individual subscriber; and
- f) optionally: proprietary information. The content of the proprietary information is outside the scope of the present document.

Then, the individual subscriber visited SwMI MM may try to re-invoke the ANF-ISIMM migration service up once in certain error situations. If these re-invocations do not result in successful completion of the service the individual subscriber's migration shall be rejected in the AI as defined in ETSI EN 300 392-2 [1], clause 16.

If the individual subscriber's migration is rejected the Removal of Subscriber Information (RSI) service shall be invoked towards the previous visited SwMI if applicable.

If a temporary failure has caused the migration service to fail the Individual subscriber Database Recovery (IDR) service should be invoked as described in clause 13 to ensure that the concerned I-VDBs and I-HDBs are consistent.

NOTE 2: The invocation of the IDR service is especially needed if the individual subscribers have been allowed to migrate in the individual subscriber visited SwMI MM without successfully contacting the individual subscriber home SwMI MM.

6.6.2 Detected by the individual subscriber visited SwMI MM

If the individual subscriber visited SwMI MM detects an unrecoverable error in the received Profile update_ind it shall send the Profile reject_req instead of Profile update_resp to the ANF-ISIMM. The ANF-ISIMM shall deliver the Profile reject_ind to the individual subscriber home SwMI MM. Then, the individual subscriber home SwMI MM shall either:

- grant the migration with a predefined migration profile set: the individual subscriber home SwMI MM shall send the Migration_resp which shall contain the reference to the predefined migration profile set to be used for the subscriber; or
- reject the migration by sending the Migration reject_req as defined in clause 6.6.

If the individual subscriber visited SwMI MM detects an unrecoverable error in the received SS-profile update_ind it shall send the SS-profile reject_req instead of SS-profile update_resp to the ANF-ISIMM. The ANF-ISIMM shall deliver the SS-profile reject_ind to the individual subscriber home SwMI MM. Then, either of the following shall take place:

- if the Migration_resp has not been sent, the individual subscriber home SwMI MM shall either:
 - grant the migration with a predefined migration profile set: The individual subscriber home SwMI MM shall send the Migration_resp which shall contain the reference to the predefined migration profile set to be used for the subscriber; or
 - reject the migration by sending the Migration reject_req as defined in clause 6.6;

or

• if the Migration_resp has been sent prior to the receipt of the SS-profile reject_ind, the individual subscriber visited SwMI MM shall grant the migration for the migrating individual subscriber in the AI and complete the database actions.

NOTE: A migrated individual subscriber may be de-registered by applying the de-registration service as defined in clause 9 at any time after the unsuccessful completion of the migration service.

The Profile reject_req (and the corresponding Profile reject_ind) or the SS-profile reject_req (and the corresponding SS-profile reject_ind) shall contain the following information:

- a) ANF-ISIMM invoke id: the value shall be the same as in the related Migration ind;
- b) ISSI;
- c) profile rejection cause (in the case of Profile reject_req) or SS-profile rejection cause (in the case of SS-profile reject_req), which shall be one of the following (the values can be used only by the individual subscriber visited SwMI MM as the Profile reject_req and the SS-profile reject_req can be sent by the individual subscriber visited SwMI MM only):
 - unknown error: a generic error cause, which shall be used when the other error causes are not applicable;
 - temporary error;
 - service not supported, e.g. service not supported for the subscriber, for his fleet;
 - failed migration profile reception; or
 - SS-migration profile not applicable, if the SS-migration profile is not applicable for the particular supplementary service. Applicable for the SS-profile reject_req and SS-profile reject_ind;
- d) recovery: the value shall be "No recovery"; and
- e) optionally: proprietary information. The content of the proprietary information is outside the scope of the present document.

If the individual subscriber visited SwMI MM is not able to complete the individual subscriber's migration in the AI (upon receipt of the Migration_conf), the individual subscriber visited SwMI MM shall invoke the de-registration service in order to indicate to the individual subscriber home SwMI MM that the individual subscriber is not migrated into the SwMI.

6.6.3 Detected by the individual subscriber home SwMI MM

Upon receipt of the Migration_ind from the ANF-ISIMM, the individual subscriber home SwMI MM may reject the requested migration. The reason for the rejection may be e.g. that the individual subscriber is not allowed to migrate in the individual subscriber visited SwMI, that there is an unrecoverable error in the received Migration_ind, that the received age stamp indicates an older age than the age of the recorded migration, restricted migration or de-registration in the I-HDB. The age stamps may cause the rejection if the individual subscriber roams in a border area between two SwMIs; however, the comparison of the age stamps ensures that the correct (newer) migration is retained. The rejection of the migration shall take place as defined in clause 6.6.1.

In addition, the individual subscriber home SwMI MM may reject the individual subscriber's migration upon receipt of the Profile update_conf. In addition, if the SS-profile update_resp is sent before the Migration_resp the individual subscriber home SwMI MM may reject the individual subscriber's migration upon receipt of the SS-profile update_conf. The migration may be rejected at this time if e.g. the individual subscriber visited SwMI MM does not support a particular basic or supplementary service. The rejection of the migration shall take place as defined in clause 6.6.1.

6.7 Interactions

6.7.1 Interactions with the authentication service

See clause 12.7. This clause may be applicable for the cases 1), 2), 3a) and 3b).

6.7.2 Interactions with the group attachment and the group detachment services

The migration service shall be invoked and operated independently of the group attachment and the group detachment service, if either or both of these are invoked concurrently with the migration service. Thus, all possible interactions between the services shall be the responsibility of the SwMI MM.

If a group has been attached on behalf of an individual subscriber whose migration has been rejected, the SwMI MM shall invoke the group detachment service on behalf of the individual subscriber in order to detach the group.

7 Restricted migration service description - stage 1

7.1 Pre-requisite requirements for the restricted migration service

In order to hasten the restricted migration service for an individual subscriber associated to a MS, the SwMI should support the neighbour cell broadcast service, see ETSI EN 300 392-2 [1], clause 18, for the neighbour cells that reside in different SwMIs.

NOTE: The neighbour cell information exchange needed between the SwMIs is outside the scope of the present document.

7.2 Service definition

The restricted migration service enables the restricted migration for the individual subscriber, i.e. it enables the individual subscriber to migrate in a SwMI with the right to make and to receive circuit switched emergency calls.

NOTE: The emergency call is a call of which the call priority has an emergency value as defined in ETSI EN 300 392-2 [1], clauses 11.3.4 and 14.8.12.

In addition, the restricted migration service supports call restoration when the individual subscriber migrates during an established emergency individual call.

7.3 Service description

The restricted migration service is an optional service for SwMI MMs that support ANF-ISIMM. If supported, it shall be as defined in this clause. The service can only be applied if both the individual subscriber home SwMI MM and the individual subscriber visited SwMI MM support it.

NOTE 1: The restricted migration is normally granted to the migrating individual subscriber if the individual subscriber is not allowed to migrate as described in clause 6.

The restricted migration service allows the individual subscriber to migrate into a SwMI using the "restricted migration", i.e. with the right to make and to receive circuit-switched emergency calls.

ANF-ISIMM shall comprise the following functionality in support of the restricted migration service:

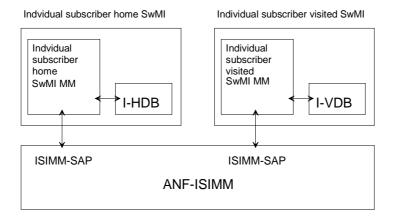
- the individual subscriber home SwMI MM and the individual subscriber visited SwMI MM shall update the individual subscriber's restricted migration to I-HDB and I-VDB, respectively, for location tracking purposes;
- the individual subscriber home SwMI MM and the individual subscriber visited SwMI MM shall authorize the individual subscriber's restricted migration;
- the restricted migration service profile shall be created indicating that the individual subscriber is only allowed to participate circuit-switched emergency calls. The individual subscriber shall be allowed to invoke and receive the emergency calls;
- NOTE 2: The meaning of the restricted migration service is to allow circuit-switched emergency calls to an individual subscriber that is in emergency situation. The emergency calls are identified as defined in ETSI EN 300 392-2 [1], clause 14.8.12. However, it is outside the scope of the present document to define which types of circuit-switched emergency calls are allowed, e.g. whether only individual or also group calls are allowed.
- if the previous individual subscriber visited SwMI MM exists, the Removal of Subscriber Information (RSI) service (as defined in clause 8) shall be invoked. The RSI service e.g. removes the old I-VDB record from the previous visited SwMI MM. In addition, if the individual subscriber is engaged in an individual emergency call when he migrated, the RSI invokes the call restoration from the previous visited SwMI to the individual subscriber visited SwMI.

See also annex A which clarifies the interactions between the restricted migration and RSI services.

7.4 Service architecture

Figure 7.1 illustrates the service architecture of the restricted migration service.

NOTE: The home SwMI in figure 7.1 is the individual subscriber home SwMI.



NOTE: The arrows illustrate the information exchange routes of the service. In the case of a solid arrow the information exchange is mandatory; in the case of a broken arrow the information exchange is conditional.

Figure 7.1: The service architecture of the restricted migration service

7.5 Normal procedures

7.5.1 Invocation

7.5.1.1 Invocation criteria

If supported, the restricted migration service shall be invoked in one of the following ways:

- 1) by the individual subscriber visited SwMI MM upon receipt of the individual subscriber's migration request if:
- NOTE 1: The migration request is identified by the receipt of U-LOCATION UPDATE DEMAND PDU as defined in ETSI EN 300 392-2 [1], clause 16.
 - according to the I-VDB, the individual subscriber is not registered (nor migrated) in the individual subscriber visited SwMI MM, i.e. there is no valid I-VDB record for the individual subscriber; and
 - there is pre-defined information in the individual subscriber visited SwMI MM indicating that restricted migration will be granted to the individual subscriber or that the individual subscriber is not allowed to migrate normally to the SwMI, but the SwMI allows restricted migration;
- NOTE 2: The definition of the pre-defined restricted migration information is outside the scope of the present document.
- 2) by the individual subscriber home SwMI MM upon receipt of the Migration_ind (received from the individual subscriber visited SwMI MM) as defined in clause 6.5 if:
 - the analysis in the individual subscriber home SwMI MM indicates that restricted migration will be allowed for the individual subscriber; and
 - the Restricted migration support information indicated "Supported" in the received Migration_ind; or
- 3) by the individual subscriber home SwMI MM upon receipt of the Profile update_conf or upon SS-profile update_conf (received from the individual subscriber visited SwMI MM if SS-migration profile(s) are sent immediately after basic migration profiles) as defined in clause 6.5 if:
 - the analysis in the individual subscriber home SwMI MM indicates that restricted migration will be allowed for the individual subscriber; and
 - the Restricted migration support information indicated "Supported" in the received Migration_ind.

7.5.1.2 Invocation of ANF-ISIMM

If the invocation criteria as defined in any of the cases 1) to 3) is met, the invocation shall continue according to the corresponding case as follows:

- 1) The individual subscriber visited SwMI MM shall create an I-VDB record. Then, the individual subscriber visited SwMI MM shall invoke ANF-ISIMM by issuing the Migration_req. The primitive shall contain the following information:
 - a) ANF-ISIMM invoke id: the individual subscriber visited SwMI MM shall allocate a unique value to be used during the invocation and operation of the service;
 - b) ISSI of the individual subscriber;
 - c) MNI of the individual subscriber;
 - d) MNI of the individual subscriber visited SwMI: shall be used for addressing purposes over the ISI to cater for the individual subscriber;

- e) migration type, which shall be either:
 - restricted migration: if the location update type in the received U-LOCATION UPDATE PDU does not indicate call restoration, e.g. is "Migrating location updating"; or
 - restricted migration with call restoration: if the location update type in the received U-LOCATION UPDATE PDU indicates call restoration, e.g. "Call restoration migrating location updating";
- NOTE 1: If the AI location update type (indicated by migrating subscriber) indicates call restoration, it is interpreted as a request to restore the call across the ISI. In addition, the call restoration procedures as defined in clauses 14 and 18 in ETSI EN 300 392-2 [1], are applicable.
- NOTE 2: As defined in clause 8 the individual subscriber home SwMI MM indicates the call restoration to the previous individual subscriber visited SwMI MM, and the previous visited SwMI may restore or clear the ongoing individual call(s). The call(s) are restored if the individual subscriber home SwMI, the SwMI where the individual subscriber is now located (which might be the individual subscriber home SwMI or another individual subscriber visited SwMI) and the SwMI where the individual subscriber was previously located support the call restoration service for the individual subscriber. If the call restoration is not supported by any of the three SwMIs for the individual subscriber, the SwMI where the individual subscriber was previously located clears the ongoing calls.
 - f) restricted migration support: supported;
 - g) supported pre-defined profile references: the information shall contain the references of the pre-defined migration profile set which may be used for the individual subscriber in the individual subscriber visited SwMI. The information shall be a set of one to sixteen pre-defined profile reference sets. Each Profile reference set shall be a number from one to sixteen. One profile reference set shall refer to the pre-defined migration profile(s) of which the contents are known to the individual subscriber home and to the individual subscriber visited SwMI MM. Each reference set shall correspond to a basic and possibly to one or more SS-migration profiles. One reference set shall contain all the profile information needed for the creation of the migration profile(s) in the individual subscriber visited SwMI MM;
 - h) profile exchange support information, which shall be either:
 - supported: if the individual subscriber visited SwMI MM supports the exchange of basic and SS-migration profiles for the individual subscriber, i.e. if the individual subscriber home SwMI may send them to the individual subscriber visited SwMI MM to be used for the individual subscriber while he is migrated; or
 - not supported: if the individual subscriber visited SwMI MM does not support the exchange of the migration profile(s) for the individual subscriber;
 - i) group information in subscriber profile:
 - supported: if the individual subscriber visited SwMI MM supports the inclusion of group information in the individual subscriber profile; or
 - not supported: if the individual subscriber visited SwMI MM does not support the inclusion of group information in the individual subscriber profile;
 - j) authentication invocation, which shall be "Not invoked". The information shall indicate that the authentication service is not invoked on the migrating individual subscriber;
- NOTE 3: The interaction with the authentication service is defined in clause 12.7.
 - k) recovery: the value shall be "No recovery";
 - optionally: age stamp, if the age of the recorded migration request is more than zero, i.e. if the Migration_req is not sent immediately upon receipt of the migration request from the individual subscriber. If included, the age stamp shall indicate in seconds the time that has elapsed since the individual subscriber visited SwMI MM received the individual subscriber's migration request;

- m) conditionally: call restoration support type, if Migration type is "Restricted migration with call restoration". It shall be either:
 - supported: if the individual subscriber visited SwMI supports call restoration across the ISI for the individual subscriber; or
 - not supported: if the individual subscriber visited SwMI does not support call restoration across the ISI for the individual subscriber:
- NOTE 4: As defined in clause 8 the previous visited SwMI restores ongoing individual calls if the individual subscriber home SwMI, the individual subscriber visited SwMI and the previous individual subscriber visited SwMI support the call restoration service for the individual subscriber. This parameter indicates whether the individual subscriber visited SwMI supports call restoration.
 - n) optionally: the length of the PISN number of the individual subscriber visited SwMI MM and the PISN number. If included, the individual subscriber home SwMI MM shall save and use the PISN number for addressing purposes over the ISI to cater for the individual subscriber; and
- NOTE 5: The PISN number may be used to indicate the preferred gateway if the individual subscriber visited SwMI MM has several E1 based ISI gateways with different numbers. The different gateways may be used e.g. to traffic load purposes or to optimize distances in the case of a wide area SwMI.
 - o) optionally: proprietary information. The content of the proprietary information is outside the scope of the present document.
- 2) and 3) The individual subscriber home SwMI MM shall:
 - update the individual subscriber's registration status as "registered, restricted migration" in the I-HDB record;
 - save the age of the migration request to the I-HDB so that the individual subscriber home SwMI MM is able to determine the age of the recorded migration at any time. If the age stamp was not included in the Migration_ind the current age shall be considered as zero; and
 - update the location information as the MNI of the individual subscriber visited SwMI MM and, if included, the PISN number of the individual subscriber visited SwMI MM in the I-HDB record.

The age of the recorded restricted migration may be saved e.g. by updating the current real time or by using a relative time from which the individual subscriber home SwMI MM shall be able to derive the elapsed time. The individual subscriber home SwMI MM shall save the information in order to compare competing migration requests, if needed. This may take place e.g. if the individual subscriber home SwMI MM receives two Migration_inds for the individual subscriber from two different SwMI MMs. This, again, may take place when the individual subscriber is roaming in an area between two SwMIs and the individual subscriber requests migration in both of them within a very short time.

Then, the individual subscriber home SwMI MM shall send the Migration_resp to ANF-ISIMM indicating that the restricted migration shall be granted to the individual subscriber. The primitive shall contain the following information:

- a) ANF-ISIMM invoke id: the value shall be the same as in the received Migration_ind;
- b) ISSI;
- c) migration type, which shall be either:
 - restricted migration: if the migration type was "migration" in the received Migration_ind, or if the
 migration type was "migration with call restoration" but the call restoration support type was "not
 supported" in the received Migration_ind; or
 - restricted migration with call restoration: if the migration type was "migration with call restoration" and the call restoration support type was "supported" in the received Migration_ind;
- d) used pre-defined profile reference: the information shall contain the reference of the pre-defined migration profile set which shall be used for the individual subscriber in the individual subscriber visited SwMI MM. The information shall be a number from one to sixteen, and the value shall be one of the values received as Pre-defined profile information in the Migration_ind;

- e) recovery: the value shall be "No recovery";
- f) optionally: the length of the PISN number of the individual subscriber home SwMI MM and the PISN number. If included, the individual subscriber visited SwMI MM shall save and use the PISN number for addressing purposes over the ISI to cater for the individual subscriber; and
- NOTE 6: The PISN number may be used to indicate the preferred gateway if the individual subscriber home SwMI MM has several E1 based ISI gateways with different PISN numbers. The different gateways may be used e.g. to traffic load purposes or to optimize distances in the case of a wide area SwMI.
 - g) optionally: proprietary information. The content of the proprietary information is outside the scope of the present document;

in addition, in case 3) the individual subscriber home SwMI MM shall remove the temporary migration profile(s), if any, from the I-HDB;

then, the individual subscriber home SwMI MM shall become idle.

7.5.2 Operation

7.5.2.1 General

The following three clauses shall be applicable as follows:

- clause 7.5.2.2, if the restricted migration has been invoked according to case 1);
- clause 7.5.2.3, if the restricted migration has been invoked according to cases 1) to 3); and
- clause 7.5.2.4, if the restricted migration has been invoked according to cases 1) to 3).

7.5.2.2 Operation when the individual subscriber visited SwMI MM invokes restricted migration

Upon receipt of the Migration_ind (containing the same information as the corresponding Migration_req) from ANF-ISIMM, the individual subscriber home SwMI MM shall verify that the restricted migration is allowed to continue:

- if the age stamp is included, verify that the age stamp in the received Migration_ind indicates a newer migration that the currently recorded migration or registration in the individual subscriber's I-HDB record; and
- verify that the individual subscriber has the right to migrate using restricted migration to the individual subscriber visited SwMI. The details of the verification on the individual subscriber's rights to use restricted migration are outside the scope of the present document.

Then, the individual subscriber home SwMI MM shall:

- update the individual subscriber's registration status as "registered, restricted migration" in the I-HDB record;
- save the age of the migration request to the I-HDB so that the individual subscriber home SwMI MM is able to determine the age of the recorded migration at any time. If the age stamp was not included in the Migration_ind the current age shall be considered as zero; and
- update the location information as the MNI of the SwMI where the individual subscriber is currently located and, if included, the PISN number of the individual subscriber visited SwMI MM in the I-HDB record.

The age of the recorded restricted migration may be saved e.g. by updating the current real time or by using a relative time from which the individual subscriber home SwMI MM shall be able to derive the elapsed time. The individual subscriber home SwMI MM shall save the information in order to compare competing migration requests, if needed. This may take place e.g. if the individual subscriber home SwMI MM receives two Migration_inds for the individual subscriber from two different SwMI MMs. This, again, may take place when the individual subscriber is roaming in an area between two SwMIs and the individual subscriber requests migration in both of them within a very short time.

Then, the individual subscriber home SwMI MM shall send the Migration_resp to ANF-ISIMM indicating that the restricted migration shall be granted to the individual subscriber. The primitive shall contain the following information:

- a) ANF-ISIMM invoke id: the value shall be the same as in the received Migration_ind;
- b) ISSI:
- c) migration type, which shall be either:
 - restricted migration: if the migration type was "migration" in the received Migration_ind, or if the migration type was "migration with call restoration" but the call restoration support type was "not supported" in the received Migration ind; or
 - restricted migration with call restoration: if the migration type was "migration with call restoration" and the call restoration support type was "supported" in the received Migration_ind;
- d) used pre-defined profile reference: the information shall contain the reference of the pre-defined migration profile set which shall be used for the individual subscriber in the individual subscriber visited SwMI MM. The information shall be a number from one to sixteen, and the value shall be one of the values received as Pre-defined profile information in the Migration_ind;
- e) recovery: the value shall be "No recovery";
- f) optionally: PISN number of the individual subscriber home SwMI MM to be used for addressing purposes over the ISI to cater for the individual subscriber; and
- g) optionally: proprietary information. The content of the proprietary information is outside the scope of the present document.

Then, the individual subscriber home SwMI MM shall either become idle or, if applicable, continue as defined below.

7.5.2.3 Invocation of RSI

If the RSI service shall be invoked, if applicable, as defined in clause 8.

7.5.2.4 Support for emergency call restoration

If the migration type is "Restricted migration with call restoration" in the received Migration_ind and:

- if the call restoration support type is "supported" in the Migration_ind the individual subscriber home SwMI shall indicate in the RSI service that the new SwMI where the individual subscriber is now located (which might be the individual subscriber home SwMI or another individual subscriber visited SwMI) supports call restoration. The call restoration is defined in ETSI EN 300 392-3-12 [9]; or
- if the call restoration support type is "not supported" in the Migration_ind. The individual subscriber home SwMI MM indicate in the invoke RSI service that the new SwMI where the individual subscriber is now located (which might be the individual subscriber home SwMI or another individual subscriber visited SwMI) does not support call restoration.

Then, the individual subscriber home SwMI MM shall become idle.

7.5.2.5 Receipt of restricted migration approval

Upon receipt of Migration_conf (containing the same information as the corresponding Migration_resp) from ANF-ISIMM, the individual subscriber visited SwMI MM shall:

- verify that ANF-ISIMM invoke id is correct, i.e. the value is the same as in the sent Migration_req;
- update the registration status as "registered, restricted migration" to the I-VDB record; and
- save the age of the migration request to the I-VDB so that the individual subscriber visited SwMI MM is able to determine the age of the recorded migration at any time. If the age stamp was not included in the Migration_req, the current age shall be considered as zero; and

• send the D-LOCATION UPDATE ACCEPT PDU to the migrating individual subscriber as defined in ETSI EN 300 392-2 [1], clause 16.

Then, the individual subscriber visited SwMI MM shall become idle.

7.6 Exceptional procedures

7.6.1 General

Clauses 7.6.2 and 7.6.3 define the exceptional procedures that shall be applied if the normal operation of the restricted migration service fails. These exceptional procedures may be overridden by exceptional procedures that are included in an additional agreement which is made between the SwMI operators, see note 1.

- NOTE 1: The contents of the additional agreements and their applicability in different situations are outside the scope of the present document.
- NOTE 2: All exceptional procedures that are applied within one SwMI are outside the scope of the present document. Such exceptional procedures are e.g. exceptional procedures if the service cannot be invoked or continued over the ISI or if there is no inter-TETRA connection permanently or temporarily available to the peer SwMI MM, etc.

Generally, if the Migration_resp and Migration_conf have been exchanged between the individual subscriber home and the individual subscriber visited SwMI MMs the restricted migration shall be granted for the migrating individual subscriber in the AI and the databases shall be updated as defined under normal operation. However, if the operation fails before the exchange of the Migration_resp and the Migration_conf the ANF-ISIMM migration service shall be considered as rejected and the following shall take place:

- the individual subscriber home SwMI MM shall send the Migration reject_req to the ANF-ISIMM which shall deliver the corresponding Migration reject_ind to the individual subscriber visited SwMI MM, if possible; and
- the database updates as defined under normal operation shall be cancelled in the I-VDB; and
- if the migrating MS was reliable identified, the registration status shall be update as "De-registered, migration rejected" in the I-HDB.

The Migration reject_req (and the corresponding Migration reject_ind) shall contain the following information:

- a) ANF-ISIMM invoke id: the value shall be the same as in the received Migration_ind;
- b) ISSI;
- c) migration rejection cause, which shall be one of the following:
 - unknown error: a generic error cause, which shall be used when the other error causes are not applicable;
 - unknown subscriber;
 - unknown SwMI:
 - temporary error;
 - service not supported, e.g. service not supported for the subscriber, for his fleet;
 - too old age stamp, i.e. the age stamp in the received request is older than the age of the registration status update in the I-HDB;
 - migration/restricted migration not allowed;
 - migration profile rejection;
 - unknown pre-defined profile; or
 - authentication failed; and
- d) recovery: the value shall be "No recovery";

- e) optionally: MNI of the individual subscriber; and
- f) optionally: proprietary information. The content of the proprietary information is outside the scope of the present document.

Then, the individual subscriber visited SwMI MM shall try to re-invoke the ANF-ISIMM restricted migration (or migration) service up to two times. If these re-invocations do not result in successful completion of the service the individual subscriber's migration shall be rejected in the AI as defined in ETSI EN 300 392-2 [1], clause 16.

If the individual subscriber's restricted migration is rejected and the migrating MS was reliable identified the RSI service shall be invoked, if applicable, as defined in clause 8, except if the migration rejection cause is "unknown subscriber" or "unknown error".

If a temporary failure has caused the restricted migration service to fail the IDR service should be invoked as described in clause 13 to ensure that the concerned I-VDBs and I-HDBs are consistent.

NOTE 3: The invocation of the IDR service is especially needed if the individual subscribers have been allowed to migrate in the individual subscriber visited SwMI MM without successfully contacting the individual subscriber home SwMI MM.

7.6.2 Detected by the individual subscriber visited SwMI MM

If the individual subscriber visited SwMI MM detects an unrecoverable error in the received Migration_conf or is not able to complete the individual subscriber's migration in the AI (upon receipt of the Migration_conf), the individual subscriber visited SwMI MM shall invoke the de-registration service as defined in clause 9 in order to indicate to the individual subscriber home SwMI MM that the individual subscriber is not migrated in the individual subscriber visited SwMI MM.

7.6.3 Detected by the individual subscriber home SwMI MM

Upon receipt of the Migration_ind from the ANF-ISIMM, the individual subscriber home SwMI MM may reject the individual subscriber's restricted migration. The reason for the rejection may be e.g. that the individual subscriber is not allowed to migrate in the individual subscriber visited SwMI MM, the individual subscriber home SwMI MM detects an unrecoverable error in the received Migration_ind or that the received age stamp indicates an older age than the age of the recorded migration, restricted migration or de-registration in the I-HDB. The latter can take place e.g. if the individual subscriber roams in a border area between two or more SwMIs. The rejection of the migration shall take place as defined in clause 7.6.1.

7.7 Interactions

7.7.1 Interactions with the authentication service

See clause 12.7. This clause may be applicable for the cases 1), 2) and 3).

7.7.2 Interactions with the group attachment and the group detachment services

The restricted migration service shall be invoked and operated independently of the group attachment and the group detachment service, if either or both of these are invoked concurrently with the restricted migration service. Thus, all possible interactions between the services shall be the responsibility of the SwMI MM.

If a group has been attached on behalf of an individual subscriber whose restricted migration has been rejected, the SwMI MM shall invoke the group detachment service on behalf of the individual subscriber in order to detach the group.

Removal of Subscriber Information (RSI) service description - stage 1

8.1 Service definition

The RSI service enables the individual subscriber home SwMI MM to remove the individual subscriber's information:

- from the previous individual subscriber visited SwMI MM when a migration to new SwMI is done;
- from the individual subscriber visited SwMI MM initiated by the individual subscriber home SwMI MM to
 remove a migrated individual subscriber e.g. when subscriber is deleted from the individual subscriber home
 SwMI database or the subscriber's authorization to receive any service in an individual subscriber visited
 SwMI is removed.

In addition, the service supports individual call restoration when the individual subscriber migrates during an established call.

8.2 Service description

The RSI service as defined in this clause is a mandatory service for SwMI MMs that support ANF-ISIMM.

The service shall take place when an individual subscriber migrates and the previous visited SwMI MM exists for the individual subscriber.

The service shall comprise the removal of individual subscriber information from the previous or current individual subscriber visited SwMI MM. The information shall be related to the individual subscriber's migration or restricted migration in the SwMI where the individual subscriber was previously located. This information may comprise e.g. the migration or restricted migration information, group attachments, authentication and OTAR information.

In addition, if the individual subscriber migrates during an established call the RSI service may comprise the support of individual call restoration. In this case, a circuit switched individual call may be re-established from the SwMI where the individual subscriber was previously located (which might be the individual subscriber home SwMI or another individual subscriber visited SwMI) to the SwMI where the individual subscriber is now located (which might be the individual subscriber home SwMI or another individual subscriber visited SwMI). Depending on the granted migration type, either all circuit switched individual calls or circuit switched individual emergency calls may be restored.

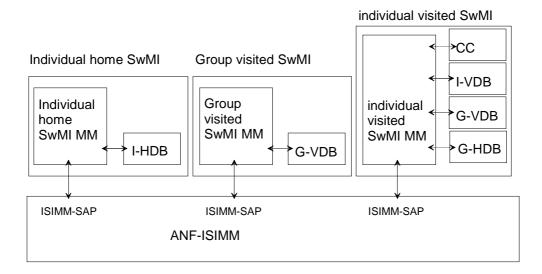
NOTE 1: The individual call restoration is defined in ETSI EN 300 392-3-12 [9].

NOTE 2: The support of call restoration in conjunction with announced type 1 cell re-selection, see ETSI EN 300 392-2 [1], clause 18.3.4.7.6, is outside the scope of the present document.

8.3 Service architecture

Figure 8.1 illustrates the service architecture of the RSI service.

NOTE: The home SwMI in the figure 8.1 is the individual subscriber home SwMI.



NOTE: The arrows illustrate the information exchange routes of the service. In the case of a solid arrow the information exchange is mandatory; in the case of a broken arrow the information exchange is conditional. The CC exists in the SwMI where the individual subscriber is now located (which might be the individual subscriber home SwMI or another individual subscriber visited SwMI) if the individual subscriber is engaged in a call when he migrates.

Figure 8.1: The service architecture of the RSI service

8.4 Normal procedures

8.4.1 Invocation

8.4.1.1 Invocation criteria

The individual subscriber home SwMI MM shall invoke the RSI service if any of the following cases is valid:

- the individual subscriber has requested migration or registration according to the AI procedures as defined in ETSI EN 300 392-2 [1], clause 16; and
- NOTE 1: The interaction with the authentication service is defined in clause 12.7.
- NOTE 2: Annex A illustrates the interactions of the migration or of the restricted migration service and of the RSI service.
 - the previous visited SwMI MM exists for the individual subscriber. The previous visited SwMI MM shall exist for the individual subscriber if the individual subscriber's registration status in the I-HDB is "registered, migrated" or "registered, restricted migration" prior to the migration (or the restricted migration); or
- 2) the individual subscriber has requested migration or registration according to the AI procedures as defined in ETSI EN 300 392-2 [1], clause 16; and
 - the individual subscriber home SwMI MM notices need to remove the subscriber from the individual subscriber visited SwMI MM, where the individual subscriber is now located (which might be the individual subscriber home SwMI or another individual subscriber visited SwMI), e.g. when the subscriber is deleted from the individual subscriber home SwMI database or the subscriber's authorization to receive any service in the individual subscriber visited SwMI MM is removed.

8.4.1.2 Invocation of ANF-ISIMM

If the RSI service invocation criteria is met, the individual subscriber home SwMI MM shall invoke ANF-ISIMM by issuing the Remove subs_req. The primitive shall contain the following information:

- a) ANF-ISIMM invoke id: the individual subscriber home SwMI MM shall allocate a unique value to be used until the restricted migration operation is completed;
- b) ISSI:
- c) MNI of the individual subscriber;
- d) MNI of the previous visited SwMI MM;
- e) migration type, which shall be one of the following:
 - migration, if either:
 - the individual subscriber visited SwMI MM received a U-LOCATION UPDATE DEMAND PDU from the individual subscriber with the location update type "Migrating location updating" and if the individual subscriber visited SwMI MM and the individual subscriber home SwMI MM coincide; or
 - the individual subscriber home SwMI MM has sent Migration_resp with the migration type "migration" as defined in clause 6.5.2;
 - migration with call restoration, if either:
 - the individual subscriber visited SwMI MM received a U-LOCATION UPDATE DEMAND PDU from the individual subscriber with the location update type "Service restoration migrating location updating" and if the individual subscriber visited SwMI MM and the individual subscriber home SwMI MM coincide; or
 - the individual subscriber home SwMI MM has sent ANF-ISIMM Migration_resp with the migration type "migration with call restoration" as defined in clause 6.5.2;
 - restricted migration, if either:
 - the individual subscriber visited SwMI MM received a U-LOCATION UPDATE DEMAND PDU from the individual subscriber with the location update type "Migrating location updating" and if the individual subscriber visited SwMI MM and the individual subscriber home SwMI MM coincide; or
 - the individual subscriber home SwMI MM has sent ANF-ISIMM Migration_resp with the migration type "restricted migration" as defined in clause 7.5.2;
 - restricted migration with call restoration, if either:
 - the visited individual subscriber SwMI MM received a U-LOCATION UPDATE DEMAND PDU from the individual subscriber with the location update type "Service restoration migrating location updating", if the individual subscriber visited SwMI MM and the individual subscriber home SwMI MM coincide and if the individual subscriber is allowed to participate only circuit switched emergency calls; or
 - the individual subscriber home SwMI MM has sent ANF-ISIMM Migration_resp with the migration type "restricted migration with call restoration" as defined in clause 7.5.2;

the migration type information shall be used to indicate to the SwMI where the individual subscriber was previously located to either restore or clear the possible ongoing call (or calls);

- f) call restoration support (of the SwMI where the individual subscriber is currently located): if Migration type is "Migration with call restoration" or "Restricted migration with call restoration". It shall be either:
 - supported: if the SwMI where the individual subscriber is currently located supports call restoration over the ISI for the individual subscriber; or
 - not supported: if the SwMI where the individual subscriber is currently located does not support call restoration over the ISI for the individual subscriber;
- g) conditionally: forced removal overriding the age stamp, individual subscriber visited SwMI MM cannot reject the removal e.g. if subscriber is deleted from the individual subscriber home SwMI database;
- h) conditionally: the MNI and the PISN number of the individual subscriber visited SwMI, if the migration type is Migration with call restoration or Restricted migration with call restoration; and
- i) recovery: the value shall be "No recovery";
- j) conditionally: age stamp, if the age of the latest recorded migration request is greater than zero, i.e. if the Migration_ind is received with an age stamp greater than zero or if the Remove subs_req is not sent immediately upon receipt of the migration request from the individual subscriber. If included, the age stamp shall indicate in seconds the time that has elapsed since the individual subscriber visited SwMI MM received the individual subscriber's migration request (Migration_ind {age stamp} + delay of sending Remove subs_req);
- k) optionally: proprietary information. The content of the proprietary information is outside the scope of the present document.

8.4.2 Operation

Upon receipt of the Remove subs_ind (containing the same information as the corresponding Remove subs_req) from ANF-ISIMM, the previous individual subscriber visited SwMI MM shall verify:

- that the individual subscriber has an I-VDB record; and
- that the age stamp in the received Remove subs_ind indicates a newer migration that the currently recorded migration or registration in the I-VDB record or forced removal is requested.

If both of the above mentioned cases are valid, the previous individual subscriber visited SwMI MM shall remove:

- the individual subscriber's I-VDB record;
- the individual subscriber's ITSI (V)ASSI association;
- the individual subscriber's VAC record, if any. The possible VAC record contains the authentication and/or OTAR information that has been created as part of the authentication and/or OTAR services as defined in clauses 12 and 13, respectively; and
- the individual subscriber's group attachments from the G-VDB, if any.

The possible group attachments have been created either locally (when attached to a local group) or as part of the group attachment service as defined in clause 15. They may be saved in the individual subscriber's I-VDB record and/or in the G-VDB or G-HDB, and they shall be removed as part of the RSI service regardless of in which database they are stored.

The previous visited SwMI MM shall remove the individual subscriber's group attachment(s) locally.

If the user was:

- attached to a visited group and was identified as an important user; or
- the group home SwMI has indicated that it shall be informed about all detachments; or

• the group becomes detached in the SwMI where the individual subscriber was previous located (which might be the individual subscriber home SwMI or another individual subscriber visited SwMI) due to the RSI service i.e. if there is no individual subscriber in the previous visited SwMI that is attached to the group,

the Group detachment service as defined in clause 16 shall be invoked.

If the user was:

- attached to a linked group; and
- the group home SwMI is a linking participating SwMI, i.e. the user was previous located in the linking participating SwMI or in a group visited SwMI; and
- the Linking group attachment service is supported; and
- the user was the last attached user to the group in that SwMI,

the Linked group detachment service as defined in clause 30 shall be invoked.

If the Migration type is "Migration with call restoration" or "Restricted migration with call restoration" in the received Remove subs_ind and:

- if the call restoration support type is "supported" in the Remove subs_ind and this SwMI (which might be the individual subscriber home SwMI or another individual subscriber visited SwMI) supports individual call restoration: call restoration shall be operated as defined in ETSI EN 300 392-3-12 [9]:
 - if the Migration type is "Migration with call restoration" then any type of individual call shall be restored;
 - if the Migration type is "Restricted migration with call restoration" then only the individual emergency calls may be restored;

NOTE: The emergency call is a call of which the call priority has an emergency value as defined ETSI EN 300 392-2 [1], clauses 11.3.4 and 14.8.12.

• if the call restoration support type is "not supported" in the Remove subs_ind and/or if this (which might be the individual subscriber home SwMI or another individual subscriber visited SwMI) does not support individual call restoration: The SwMI where the individual subscriber was previously located shall clear the calls.

Then, the previous individual subscriber visited SwMI MM shall send the Remove subs_resp to ANF-ISIMM. The primitive shall contain the following information:

- a) ANF-ISIMM invoke id: the value shall be the same as in the received Remove subs_ind; and
- b) ISSI:
- c) MNI (of the subscriber);
- d) recovery: the value shall be "No recovery"; and
- e) optionally: proprietary information. The content of the proprietary information is outside the scope of the present document.

Then, the previous individual subscriber visited SwMI MM shall become idle.

Upon receipt of Remove subs_conf (containing the same information as the corresponding Remove subs_resp) from ANF-ISIMM, the individual subscriber home SwMI MM shall become idle.

8.5 Exceptional procedures

This clause defines the exceptional procedures that shall be applied if the normal operation of the RSI service fails.

NOTE 1: The contents of the additional agreements and their applicability in different situations are outside the scope of the present document.

NOTE 2: All exceptional situations arising within one SwMI are outside the scope of the present document. Such exceptional cases are e.g. exceptional situations detected within the SwMI MM so that the service cannot be invoked over the ISI, if the service cannot be continued over the ISI or if there is no inter-TETRA connection permanently or temporarily available to the peer SwMI MM, etc.

Generally, the RSI database actions as defined under normal operation shall be carried out:

- if the Remove subs_resp and the corresponding Remove subs_conf has been exchanged between the individual subscriber home and the previous individual subscriber visited SwMI MMs; or
- if the operation of the RSI service is completed in the previous individual subscriber visited SwMI MM except that the sending of the Remove subs_resp and/or of the Remove subs_conf fails.

If neither of the above mentioned conditions is met, the following exceptional procedure shall take place:

- the previous individual subscriber visited SwMI MM shall send the Remove reject_req to the ANF-ISIMM
 which shall deliver the corresponding Remove reject_ind to the individual subscriber home SwMI MM, if
 possible; and
- the database updates as defined under normal operation shall be cancelled.

The Remove reject_req (and the corresponding Remove reject_ind) shall contain the following information:

- a) ANF-ISIMM invoke id: the value shall be the same as in the received Remove subs_ind;
- b) ISSI;
- c) MNI (of the subscriber);
- d) RSI rejection cause, which shall be one of the following:
 - unknown error: a generic error cause, which shall be used when the other error causes are not applicable;
 - unknown SwMI;
 - temporary error: e.g. SwMI indicates that currently not capable to perform RSI; or
 - too old age stamp, i.e. the age stamp in the received request is older than the age of the registration status update in the I-VDB. RSI not to be re-invoked;
- e) recovery: the value shall be "No recovery"; and
- f) optionally: proprietary information. The content of the proprietary information is outside the scope of the present document.

Then, if the exceptional procedure has been carried out the individual subscriber home SwMI MM shall re-invoke the service until the service is successfully completed.

Upon receipt of the Remove subs_ind, if there is not any I-VDB record corresponding to the ITSI received in the Remove subs_ind the previous individual subscriber visited SwMI MM shall acknowledge the service positively, i.e. using Remove subs_resp, as the service may be a re-invocation, e.g. if the previously sent Remove subs_conf has been lost.

If MNI of the individual subscriber is not known to the previous individual subscriber visited SwMI MM, if the previous individual subscriber visited SwMI MM detects an unrecoverable error in the received Remove subs_ind or if the RSI cannot be carried out due to any other reason in the previous individual subscriber visited SwMI MM, the previous individual subscriber visited SwMI MM shall reject the service as defined above.

8.6 Interaction with authentication

If the authentication has been invoked in conjunction with the migration (or the restricted migration) and if the authentication has been rejected, the RSI service shall not be invoked (in order to ensure that a malicious individual subscriber's migration request does not cause invocation of RSI service).

9 De-registration service description - stage 1

9.1 Service definition

The de-registration service enables the de registration of a migrated individual subscriber. After the de registration, the individual subscriber will not be offered any service in the SwMI where the individual subscriber is now located (which might be the individual subscriber home SwMI or another individual subscriber visited SwMI).

9.2 Service description

The de-registration service as defined in this clause shall be a mandatory service for SwMI MMs that support ANF-ISIMM.

The service shall enable the individual subscriber visited SwMI MM to inform the individual subscriber home SwMI MM about the de-registration of the migrated individual subscriber due to:

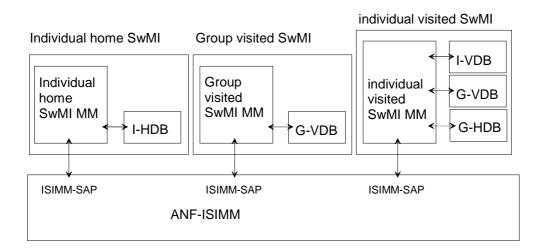
- the receipt of the de-registration indication from the migrated individual subscriber at power off; and
- if the individual subscriber visited SwMI MM has detected that the individual subscriber is de-registered, i.e. the SwMI has lost radio contact to the individual subscriber.

As part of the de-registration service, the individual subscriber information shall be updated in the databases in the individual subscriber home SwMI and his information related to the migration or restricted migration shall be removed from the databases in the SwMI where the individual subscriber is now located (which might be the individual subscriber home SwMI or another individual subscriber visited SwMI). Then, the individual subscriber will be considered as de-registered, and he will not be offered any service in the individual subscriber visited SwMI unless he migrates again as defined in clauses 6 and 7.

9.3 Service architecture

Figure 9.1 illustrates the service architecture of the de-registration service.

NOTE: The home SwMI in the figure 9.1 is the individual subscriber home SwMI.



NOTE 1: The arrows illustrate the information exchange routes of the service.

NOTE 2: The G-HDB and/or the G-VDB may also be involved in the group home SwMI and/or in the group visited SwMI if the individual subscriber's group attachments exist in these databases.

Figure 9.1: The service architecture of the de-registration service

9.4 Normal procedures

9.4.1 Invocation

9.4.1.1 Invocation criteria

The de-registration service shall be invoked using ANF-ISIMM if any of the following cases is valid:

- 1) The individual subscriber visited SwMI MM receives a de-registration request from the migrated individual subscriber as defined in ETSI EN 300 392-2 [1], clause 16.6, and the individual subscriber's registration status in the I-VDB indicates "registered, migrated" or "registered, restricted migration".
- NOTE 1: Upon receipt of the de-registration request, the individual subscriber visited SwMI MM may delay the invocation of the ANF-ISIMM de-registration service up to 10 seconds. This may be done in order to avoid unnecessary signalling between the SwMIs in the case of in immediate power on.
- 2) The individual subscriber visited SwMI MM determines that the individual subscriber is de-registered, i.e. the individual subscriber visited SwMI MM does not have radio contact with the individual subscriber, but the registration status in the I-VDB indicates "registered, migrated" or "registered, restricted migration".

NOTE 2: Case 2) may be detected e.g. after a failed call set-up attempt to the migrated individual subscriber.

9.4.1.2 Invocation of ANF-ISIMM

If the invocation criteria as defined in any of the cases 1) to 2) is met, the invocation shall continue according to the corresponding case as follows:

- The individual subscriber visited SwMI MM shall remove:
 - the individual subscriber's I-VDB record;
 - the individual subscriber's ITSI (V)ASSI association;
 - the individual subscriber's VAC record, if any. The possible VAC record contains the authentication and/or OTAR information that has been created as part of the authentication and/or OTAR services as defined in clauses 12 and 13, respectively; and
 - the individual subscriber's group attachments from the G-VDB, if any.

If the user was:

- attached to a visited group and was identified as an important user; or
- the group home SwMI has indicated that it shall be informed about all detachments; or
- the group becomes detached in the SwMI where the individual subscriber was previous located (which might be the individual subscriber home SwMI or another individual subscriber visited SwMI) due to the RSI service i.e. if there is no individual subscriber in the previous visited SwMI that is attached to the group,

the Group detachment service as defined in clause 16 shall be invoked.

If the user was:

- attached to a linked group; and
- the group home SwMI is a linking participating SwMI, i.e. the user was previous located in the linking participating SwMI or in a group visited SwMI; and
- the Linking group attachment service is supported; and

• the user was the last attached user to the group in that SwMI,

the Linked group detachment service as defined in clause 30 shall be invoked.

- If a group becomes detached in the individual subscriber visited SwMI due to the de-registration service, the Group detachment service as defined in clause 16 shall be invoked.
- Then, the individual subscriber visited SwMI MM shall invoke ANF-ISIMM by issuing the De-registration_req. The primitive shall contain the following information:
 - a) ANF-ISIMM invoke id: the individual subscriber visited SwMI MM shall allocate a unique value to be used during the invocation and the operation of the service;
 - b) ISSI:
 - c) MNI of the individual subscriber;
 - d) MNI of the individual subscriber visited SwMI;
 - e) de-registration type, which shall be either:
 - "Subscriber initiated", in case 1); or
 - "Visited SwMI MM detected", in case 2); and
 - f) age stamp, the age of latest recorded deregistration, i.e. if the De-registration_req is sent immediately upon the reception of the de-registration request the age stamp = zero; if the De-registration-reg is not sent immediately upon receipt of the de-registration request from the individual subscriber, the age stamp shall indicate in seconds the time that has elapsed since the individual subscriber visited SwMI MM received the individual subscriber's de-registration request;
 - g) optionally: proprietary information. The content of the proprietary information is outside the scope of the present document.

9.4.2 Operation

Upon receipt of the De-registration_ind (with the same information as the corresponding De-registration_req) from ANF-ISIMM, the individual subscriber home SwMI MM shall verify that according to the I-HDB:

- the age stamp in the received De-registration_ind indicates a newer de-registration than the currently recorded migration or registration in the individual subscriber's I-HDB record; and
- the individual subscriber is recorded as "registered, migrated" or "registered, restricted migration"; and
- the location information (the MNI of the individual subscriber visited SwMI MM) points to the invoking visited SwMI MM.

If the above mentioned is true, the individual subscriber home SwMI MM shall remove the individual subscriber's location information from the I-HDB and update the registration status as "de-registered" in the I-HDB.

Then, in case 1) and 2) the individual subscriber home SwMI MM shall acknowledge the service by sending De-registration_resp to ANF-ISIMM with the following information:

- a) ANF-ISIMM invoke id: the value shall be the same as in the received De-registration_ind; and
- b) ISSI; and
- c) optionally: proprietary information. The content of the proprietary information is outside the scope of the present document.

Then, the individual subscriber home SwMI MM shall become idle.

Upon receipt of the De-registration_conf (with the same information as the corresponding De-registration_resp), the individual subscriber visited SwMI MM shall become idle.

9.5 Exceptional procedures

This clause defines the exceptional procedures that shall be applied if the normal operation of the de-registration service fails. These exceptional procedures may be overridden by an additional agreement between the SwMI operators (that cover the exceptional situation), see note 1.

- NOTE 1: The contents of the additional agreements and their applicability in different situations are outside the scope of the present document.
- NOTE 2: All exceptional situations arising within one SwMI are outside the scope of the present document. Such exceptional cases are e.g. exceptional situations detected within the SwMI MM so that the service cannot be invoked over the ISI, if the service cannot be continued over the ISI or that there is no inter-TETRA connection permanently or temporarily available to the peer SwMI MM, etc.

Upon receipt of the De-registration_ind in the individual subscriber home SwMI:

• if the age stamp in the De-registration_ind is older than the age of the registration status update in the I-HDB the operation shall continue as defined under normal operation except that the individual subscriber home SwMI MM shall not update the I-HDB (so that the newer update shall be retained). The normal procedure shall be used as it is likely that the individual subscriber is roaming in border area of two or more SwMIs, and the normal procedure results in correct outcome.

The database actions of the de-registration service as defined under normal operation shall be carried out:

- if the De-registration_resp and the De-registration_conf have been exchanged between the individual subscriber home and the individual subscriber visited SwMI MMs; or
- if the operation of the de-registration service is completed except that the exchange of the De-registration_resp and/or the De-registration_conf fails;
- if neither of the above mentioned conditions is met, the following shall take place:
 - the De-reg reject_req and the De-reg reject_ind shall be exchanged between the individual subscriber home and the individual subscriber visited SwMI MMs, if possible. The De-reg reject_req shall be sent by the individual subscriber home SwMI; and
 - the database updates as defined under normal operation shall be cancelled.

The De-reg reject_req shall contain the following information:

- a) ANF-ISIMM invoke id: the value shall be the same as in the received De-registration ind;
- b) ISSI:
- c) de-registration rejection cause, which shall be one of the following:
 - unknown error: a generic error cause, which shall be used when the other error causes are not applicable;
 - unknown subscriber;
 - unknown SwMI;
 - temporary error;
- d) optionally: proprietary information. The content of the proprietary information is outside the scope of the present document.

Then, if the de-registration as defined in cases 1) and 2) fails due to a temporary or unknown error the individual subscriber visited SwMI MM shall re-invoke the service until the service is successfully completed.

NOTE 3: If the de-registration fails, e.g. if an individual subscriber home SwMI MM does not recognize the individual subscriber visited SwMI MM, the additional actions carried out by the invoking SwMI MM are outside the scope of the present document.

10 Profile update service description - stage 1

10.1 Service definition

The profile update service enables the individual subscriber home SwMI MM to update the basic migration profile to the individual subscriber visited SwMI where the individual subscriber is migrated. The profile update service enables the group home SwMI MM to update the basic migration profile to the group visited SwMI where the group is attached.

10.2 Service description

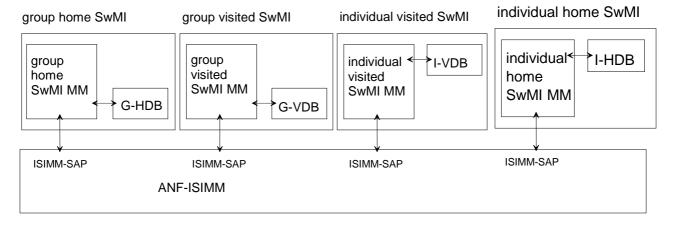
The profile update service is an optional service to SwMI MMs that support ANF-ISIMM. If supported, it shall be as defined in this clause.

The service shall allow the individual subscriber or group home SwMI MM to update the basic migration profile to the individual subscriber or group visited SwMI MM. The service shall be used in support of the migrated individual subscriber or of the group that is attached in the group visited SwMI. The basic migration profile update may be done for an individual subscriber at any time while he is migrated in the individual subscriber visited SwMI MM or for a group at any time while the group is attached in the group visited SwMI.

The individual subscriber or group visited SwMI MM may re-define the contents of the transported migration profiles. If the contents are changed the home SwMI MM shall be informed about it.

10.3 Service architecture

Figure 10.1 illustrates the service architecture of the profile update service.



NOTE: The arrows illustrate the information exchange routes of the service. In the case of a solid arrow, the information exchange is mandatory; in the case of a broken arrow, the information exchange is conditional. If the service is invoked against an individual subscriber the I-HDB and the I-VDB are involved; if against group the G-HDB and the G-VDB are involved.

Figure 10.1: The service architecture of the profile update service

10.4 Normal procedures

10.4.1 Invocation

10.4.1.1 Invocation criteria

The individual subscriber or group home SwMI MM shall invoke the profile update service if it wishes to update the basic migration profile of an individual subscriber of a group as follows:

- on behalf of an individual subscriber:
 - if the individual subscriber is migrated, i.e. his registration status in the I-HDB indicates "registered, migrated"; and
 - the basic migration profile has been exchanged as part of the individual subscriber's migration in the individual subscriber visited SwMI, i.e. if the migration has taken place as case 2), 3a) or 3b) as defined in clause 6; or
- on behalf of a group:
 - the group is attached in the group visited SwMI, i.e. the group attachment information in its G-HDB record; and
 - the basic migration profile has been exchanged as part of the first group attachment in the group visited SwMI as defined in clause 15.

NOTE: This service enables the individual subscriber or group home SwMI MM to update the service authorizations for a migrated individual subscriber or for a group attached in the individual subscriber or group visited SwMI MM, e.g. if the individual subscriber or group home SwMI MM has changed the authorizations; however, in order to be effective the changes need to be approved by the individual subscriber or group visited SwMI MM as when the migration profile update is made in conjunction with the migration or the group attachment service.

10.4.1.2 Invocation of ANF-ISIMM

The individual subscriber or group home SwMI MM shall provide the individual subscriber or group visited SwMI MM with the updated original basic migration profile by sending the Profile update_req to ANF-ISIMM. The primitive shall contain the following information:

NOTE 1: The term original basic migration profile is used for the basic profile which the individual subscriber or group home SwMI MM sends to the individual subscriber or group visited SwMI MM.

- a) ANF-ISIMM invoke id: the individual subscriber or group visited SwMI MM shall allocate a unique value to be used during the invocation and the operation of the service;
- b) ISSI or GSSI;
- following conditional element(s) present information element shall be "Present" and indicate that the MNI of
 the group and the MNI of the individual subscriber or group visited SwMI MM follow this information in the
 primitive;
- d) MNI of the individual subscriber or of the group;
- e) MNI of the individual subscriber or group visited SwMI MM;
- f) profile type: the value shall be either "Individual" or "Group" indicating whether the included basic migration profile is that of an individual subscriber or of a group;

- g) basic migration profile (original): the original basic migration profile shall indicate the basic service profile that the individual subscriber or group home SwMI MM requests to be used for the individual subscriber or group in the individual subscriber or group visited SwMI. The profile update status shall be one of the following:
 - the entire replacement of the individual subscriber migration profile currently saved in the I-VDB: The contents of the original migration profile shall be as defined in clause 6.5.2.3.1.1;
 - the entire replacement of the group migration profile currently saved in the G-VDB: The contents of the original migration profile shall be as defined in clause 15.4.2.1.3.2;
 - one or more parameters in the currently saved individual subscriber migration profile shall be updated (but not the entire profile).

The contents of the original migration profile shall be as follows:

- profile status, shall be "Profile Update" or "Profile Replacement";
- point-to-point service, shall be one of the following:
 - o undefined, indicating that the currently saved value shall not be changed;
 - supported; or
 - o not supported;
- point-to-multipoint service, shall be one of the following:
 - o undefined, indicating that the currently saved value shall not be changed;
 - supported; or
 - o not supported;
- point-to-multipoint acknowledged service, shall be one of the following:
 - o undefined, indicating that the currently saved value shall not be changed;
 - supported; or
 - o not supported;
- point-to-multipoint broadcast service, shall be one of the following:
 - o undefined, indicating that the currently saved value shall not be changed;
 - supported; or
 - o not supported;
- speech service, shall be one of the following:
 - undefined, indicating that the currently saved value shall not be changed;
 - one of the supported services; or
 - o not supported;
- circuit mode unprotected data service, shall be one of the following:
 - o undefined, indicating that the currently saved value shall not be changed;
 - o supported; or
 - not supported;

- circuit mode protected (low) data service, shall be either of the following:
 - o undefined, indicating that the currently saved value shall not be changed;
 - o supported; or
 - o not supported;
- circuit mode protected (high) data service, shall be either of the following:
 - o undefined, indicating that the currently saved value shall not be changed;
 - o supported; or
 - not supported;
- interleaving depth, shall be as follows:
 - o undefined, indicating that the currently saved value shall not be changed; or
 - o no interleaving:
 - supported; or
 - not supported;
 - o short interleaving depth shall be either of the following:
 - supported; or
 - not supported;
 - o medium interleaving depth shall be either of the following:
 - supported; or
 - not supported;
 - o long interleaving depth shall be either of the following:
 - supported; or
 - not supported;
- duplex service, shall be one of the following:
 - o undefined, indicating that the currently saved value shall not be changed;
 - o supported; or
 - not supported;
- IP service shall be one of the following:
 - o undefined, indicating that the currently saved value shall not be changed;
 - o supported; or
 - o not supported;
- authentication service shall be one of the following:
 - o undefined, indicating that the currently saved value shall not be changed;
 - o supported; or
 - o not supported;

- OTAR SCK generation service shall be one of the following:
 - o undefined, indicating that the currently saved value shall not be changed;
 - supported; or
 - o not supported;
- OTAR SCK delivery service shall be one of the following:
 - o undefined, indicating that the currently saved value shall not be changed;
 - o supported; or
 - not supported;
- AI encryption state list, shall indicate one of the following:
 - "Undefined" indicating that the currently saved value shall not be changed; or
 - all the AI encryption states that the individual subscriber may support (i.e. is able to and allowed to support) in the individual subscriber or group visited SwMI. The possible supported states are the following:
 - 1;
 - 2; and
 - 3;
- the values are defined in ETSI EN 300 392-7 [3], clause 6.2 as security class and they indicate e.g. the type of the supported encryption keys for the individual subscriber, if any. In addition, the values 2 and 3 shall imply that the AI encryption is supported for the individual subscriber for the circuit mode speech and data services, SDS and IP service;
- end-to-end encryption shall be one of the following:
 - undefined, indicating that the currently saved value shall not be changed;
 - o supported; or
 - o not supported;
- the value supported shall mean that the end-to-end encryption may be used. The end-to-end encryption is applicable for the circuit mode speech and data services. The use of the end-to-end encryption shall be determined on the invocation of each service instance, when the call is invoked;
- number of SS-information: shall be a value from 0 to 32 and indicate the number of following SS-information elements;
- conditionally: SS-information, element shall be present as many times as indicated by the "Number of SS-information" element. One information element shall define one supplementary service. The information element shall contain the following two sub-elements:
 - SS-type: shall identify a TETRA supplementary service, see clause 37.3.84;
 - SS-status: shall indicate if the supplementary service indicated in the first sub-element is supported or not for the individual subscriber, and if supported whether the original SS-migration profile will be sent to the individual subscriber or group visited SwMI MM. The element shall have one of the following:
 - not supported: shall indicate that the supplementary service is not supported;
 - supported, with original SS-migration profile: shall indicate that the supplementary service is supported with the corresponding original SS-migration profile (i.e. the original SS-migration profile will be sent in the following SS-profile update_req); or

- supported, without original SS-migration profile: without original SS-migration profile: shall indicate that the supplementary service is supported without the corresponding original SS-migration profile;
- the SS-information shall be an amendment to the currently saved SS-information, if the following Default SS-information is not sent; the SS-information shall replace the currently saved SS-information (in the VDB record) with the following Default SS-information if the latter is sent;

NOTE 2: In addition, the Profile status type "Profile replacement" may be used to replace all the existing SS-information in the VDB.

- optionally: default SS-information. If included, shall be one of the following:
 - shall not be supported: shall indicate that the TETRA supplementary services that are not listed in the SS-information elements shall not be supported for the individual subscriber; or
 - shall be supported: shall indicate that the TETRA supplementary services that are not listed in the SS-information elements may be supported for the individual subscriber;
- if the Default SS-information is included that shall either alone or with the SS-information, if included, replace the existing SS-information in the VDB;
- optionally: MS-ISDN digits shall be either:
 - o supported; or
 - not supported;
- optionally: SDS profile. If included, shall be used to indicate "Supported" or "Not supported" for each of the following SDS sub-elements:
 - pre-defined short message;
 - user defined short message;
 - o user defined Data 1;
 - o user defined Data 2;
 - o user defined Data 3; and
 - o user defined Data 4;
- optionally: advanced link, shall be either:
 - o undefined, indicating that the currently saved value shall not be changed;
 - supported; or
 - not supported;
- optionally: maximum number of timeslots, shall be one of the following:
 - o up to one slot;
 - o up to two slots;
 - o up to three slots; or
 - o up to four slots;
- optionally: call time-out timer (T310), shall be one of the following:
 - 30 seconds;
 - 45 seconds;
 - 60 seconds;

0	2 minutes;	
0	3 minutes;	
0	4 minutes;	
0	5 minutes;	
0	6 minutes;	
0	8 minutes;	
0	10 minutes;	
0	12 minutes;	
0	15 minutes;	
0	20 minutes; or	
0	30 minutes;	
optionally: call time-out set-up phase timer (T301), shall be one of the following:		
0	1 second;	
0	2 seconds;	
0	5 seconds;	
0	10 seconds;	

- optionally: group information, the information element may be repeated. One information element shall specify the relationship between the individual subscriber and the indicated group. One information element shall contain the following sub-elements:
 - GSSI of the group. The individual subscriber is allowed to attach to the group;
 - o subscriber status, shall indicate one of the following:
 - not important subscriber; or
 - important subscriber;

20 seconds:

60 seconds;

30 seconds; or

- class of usage: shall have a value from 0 to 7, see ETSI EN 300 392-2 [1], clause 16.10.6; and
- optionally: proprietary information. The content of the proprietary information is outside the scope of the present document;
- if the element is included, it shall be an amendment to the existing Group information that is saved in the individual subscriber's VDB record;
- NOTE 3: The Profile status type "Profile replacement" may be used to replace all the existing Group information in the VDB.
 - optionally: proprietary information. The content of the proprietary information is outside the scope of the present document;
 - the optional information may be included if the individual subscriber or group home SwMI MM requests support for the corresponding service or feature;

- one or more parameters in the currently saved group profile shall be updated (but not the entire profile). The contents of the original migration profile shall be as follows:
 - profile status, shall be "Profile Update";
 - point-to-multipoint service, shall be one of the following:
 - o undefined, indicating that the currently saved value shall not be changed;
 - o supported; or
 - o not supported;
 - point-to-multipoint acknowledged service, shall be one of the following:
 - o undefined, indicating that the currently saved value shall not be changed;
 - o supported; or
 - not supported;
 - point-to-multipoint broadcast service, shall be one of the following:
 - o undefined, indicating that the currently saved value shall not be changed;
 - o supported; or
 - not supported;
 - speech service, shall be one of the following:
 - o undefined, indicating that the currently saved value shall not be changed;
 - one or more of the supported services; or
 - not supported;
 - circuit mode unprotected data service, shall be one of the following:
 - o undefined, indicating that the currently saved value shall not be changed;
 - o supported; or
 - o not supported;
 - circuit mode protected (low) data service, shall be either of the following:
 - o undefined, indicating that the currently saved value shall not be changed;
 - o supported; or
 - not supported;
 - circuit mode protected (high) data service, shall be either of the following:
 - o undefined, indicating that the currently saved value shall not be changed;
 - o supported; or
 - o not supported;

- interleaving depth, shall be as follows:
 - o undefined, indicating that the currently saved value shall not be changed; or
 - no interleaving:
 - supported; or
 - not supported;
 - o short interleaving depth shall be either of the following:
 - supported; or
 - not supported;
 - medium interleaving depth shall be either of the following:
 - supported; or
 - not supported;
 - o long interleaving depth shall be either of the following:
 - supported; or
 - not supported;
- IP service shall be one of the following:
 - o undefined, indicating that the currently saved value shall not be changed;
 - o supported; or
 - o not supported;
- AI encryption state list, shall indicate one of the following:
 - o "Undefined" indicating that the currently saved value shall not be changed; or
 - all the AI encryption states that the group may support (i.e. is able to and allowed to support)
 in the individual subscriber or group visited SwMI. The possible supported states are the
 following:
 - 1;
 - 2; and
 - 3;
- the values are defined in ETSI EN 300 392-7 [3], clause 6.2 as security class and they indicate e.g. the type of the supported encryption keys for the group, if any. In addition, the values 2 and 3 shall imply that the AI encryption is supported for the group for the circuit mode speech and data services, SDS and IP service;
- end-to-end encryption shall be one of the following:
 - o undefined, indicating that the currently saved value shall not be changed;
 - o supported; or
 - o not supported;
- the value supported shall mean that the end-to-end encryption may be used. The end-to-end encryption is applicable for the circuit mode speech and data services. The use of the end-to-end encryption shall be determined on the invocation of each service instance, when the call is invoked;

- group attachment/detachment, shall be one of the following:
 - o undefined, indicating that the currently saved value shall not be changed;
 - o first group attachment and last group detachment;
 - o important user group attachment shall be sent to home SwMI; or
 - every group attachment shall be sent to home SwMI;
- number of SS-information: shall be a value from 0 to 32 and indicate the number of following SS-information elements:
- conditionally: SS-information, element shall be present as many times as indicated by the "Number of SS-information" element. One information element shall define one supplementary service. The information element shall contain the following two sub-elements:
 - SS-type: shall identify a TETRA supplementary service, see clause 37.3.84;
 - SS-status: shall indicate if the supplementary service indicated in the first sub-element is supported or not for the individual subscriber, and if supported whether the original SS-migration profile will be sent to the individual subscriber or group visited SwMI MM. The element shall have one of the following:
 - not supported: shall indicate that the supplementary service is not supported;
 - supported, with original SS-migration profile: shall indicate that the supplementary service is supported with the corresponding original SS-migration profile (i.e. the original SS-migration profile will be sent in a SS-profile update_req); or
 - supported, without original SS-migration profile: without original SS-migration profile: shall indicate that the supplementary service is supported without the corresponding original SS-migration profile;
- the SS-information shall be an amendment to the currently saved SS-information, if the following Default SS-information is not sent; the SS-information shall replace the currently saved SS-information (in the VDB record) with the following Default SS-information if the latter is sent;
- NOTE 4: In addition, the Profile status type "Profile replacement" may be used to replace all the existing SS-information in the VDB.
 - optionally: default SS-information. If included, shall be one of the following:
 - o shall not be supported: shall indicate that the TETRA supplementary services that are not listed in the SS-information elements shall not be supported for the group; or
 - shall be supported: shall indicate that the TETRA supplementary services that are not listed in the SS-information elements may be supported for the group;
 - if the Default SS-information is included that shall either alone or with the SS-information, if included, replace the existing SS-information in the VDB;
 - optionally: MS-ISDN digits shall be either:
 - o supported; or
 - not supported;

•		onally: SDS profile. If included, shall be used to indicate "Supported" or "Not supported" for of the following SDS sub-elements:
	0	pre-defined short message;
	0	user defined short message;
	0	user defined Data 1;
	0	user defined Data 2;
	0	user defined Data 3; and
	0	user defined Data 4;
•	optio	onally: advanced link, shall be either:
	0	undefined, indicating that the currently saved value shall not be changed;
	0	supported; or
	0	not supported;
•	optio	onally: maximum number of timeslots, shall be one of the following:
	0	up to one slot;
	0	up to two slots;
	0	up to three slots; or
	0	up to four slots;
•	optio	onally: call time-out timer (T310), shall be one of the following:
	0	30 seconds;
	0	45 seconds;
	0	60 seconds;
	0	2 minutes;
	0	3 minutes;
	0	4 minutes;
	0	5 minutes;
	0	6 minutes;
	0	8 minutes;
	0	10 minutes;
	0	12 minutes;
	0	15 minutes;
	0	20 minutes; or
	0	30 minutes;

optio	onally: call time-out set-up phase timer (T301), shall be one of the following:
0	1 second;

5 seconds;

2 seconds;

e seconds,

o 10 seconds;

20 seconds;

o 30 seconds; or

60 seconds;

- optionally: group priority, if included, shall indicate an internally defined priority to be used within the group visited SwMI. It shall be used in the call set up in addition to the call priority element:
 - o no priority;
 - o low priority;
 - normal priority;
 - o high priority; or
 - emergency priority;

NOTE 5: This priority is not related to the AI call priority.

- optionally: subscriber information, the information element may be repeated. One information element shall specify the relationship between the group and the indicated individual subscriber. One information element shall contain the following sub-elements:
 - o ISSI of the individual subscriber and the following conditional element(s) present information element shall be set to "Present", if the MNI of the individual subscriber is also present, otherwise it shall be set to "Not present". The individual subscriber may attach to it;
 - o subscriber status, shall indicate one of the following:
 - not important subscriber; or
 - important subscriber;
 - class of usage: shall have a value from 0 to 7, see ETSI EN 300 392-2 [1], clause 16.10.6; and
 - optionally: proprietary information. The content of the proprietary information is outside the scope of the present document;
- if included, the subscriber information shall be an amendment to the currently saved subscriber information;
- optionally: any type 3 elements as defined in the present document;
- h) optionally: proprietary information. The content of the proprietary information is outside the scope of the present document.

10.4.2 Operation

Upon receipt of the Profile update_ind (containing the same information as the corresponding Profile update_req) from ANF-ISIMM, the individual subscriber or group visited SwMI MM shall verify that:

- if the profile update service in invoked against an individual subscriber that the individual subscriber's registration status in the I-VDB indicates "registered, migrated"; or
- if the profile update service in invoked against a group that is attached in the group visited SwMI, i.e. of which the group attachment information in its G-VDB record or in at least one I-VDB record indicates "attached in visited SwMI MM".

Then, the individual subscriber or group visited SwMI MM shall create the basic migration profile as requested either for the migrated individual subscriber or for the group. The profile shall define the individual subscriber's or group's service authorization in the individual subscriber or group visited SwMI. The individual subscriber or group visited SwMI MM shall create the basic migration profile in one of the following ways:

- the original migration profile shall be used as received from the home SwMI MM, i.e. the services are supported for the individual subscriber or group as requested by the home SwMI;
- the temporary migration profile shall be created and used while the individual subscriber is migrated or group is attached in the individual subscriber or group visited SwMI MM. In this case the individual subscriber or group visited SwMI MM does not offer services for the individual subscriber or group as proposed by the individual subscriber or group home SwMI MM but creates a temporary profile that shall be used instead. The reason for creating the temporary migration profile may be e.g. that the individual subscriber or group visited SwMI MM cannot support the services as requested by the individual subscriber or group home SwMI MM or that the individual subscriber or group visited SwMI MM restricts the use of its services for migrated individual subscribers or their groups.

NOTE 1: The term temporary basic migration profile is used for the basic profile which the individual subscriber or group visited SwMI MM sends to the individual subscriber or group home SwMI MM.

The individual subscriber or group visited SwMI MM shall save the created migration profile to the individual subscriber's I-VDB record or to the group's G-VDB record and it shall replace the previous migration profile.

The individual subscriber or group visited SwMI MM shall provide the individual subscriber or group home SwMI MM with the created basic migration profile information by sending the Profile update_resp to ANF-ISIMM. The primitive shall contain the following information:

- a) ANF-ISIMM invoke id: the value shall be the same as in the received Profile update_ind;
- b) ISSI or GSSI;
- c) profile type: the value shall be either "Individual subscriber" or "Group" indicating whether the included basic migration profile is that of an individual subscriber or of a group;
- d) basic migration profile info: shall indicate whether the original basic migration profile was accepted as received or whether the temporary basic migration profile was created. If the temporary migration profile was created, the contents shall be included in the primitive:
 - the contents of the individual subscriber temporary migration profile shall be as follows:
 - profile status, shall be "Profile Response";
 - point-to-point service, shall be one of the following:
 - o undefined, indicating that the currently saved value shall not be changed;
 - supported; or
 - o not supported;
 - point-to-multipoint service, shall be one of the following:
 - o undefined, indicating that the currently saved value shall not be changed;

- o supported; or
- o not supported;
- point-to-multipoint acknowledged service, shall be one of the following:
 - undefined, indicating that the currently saved value shall not be changed;
 - o supported; or
 - o not supported;
- point-to-multipoint broadcast service, shall be one of the following:
 - o undefined, indicating that the currently saved value shall not be changed;
 - o supported; or
 - not supported;
- speech service, shall be one of the following:
 - o undefined, indicating that the currently saved value shall not be changed;
 - one or more of the supported services; or
 - o not supported;
- circuit mode unprotected data service, shall be one of the following:
 - o undefined, indicating that the currently saved value shall not be changed;
 - o supported; or
 - o not supported;
- circuit mode protected (low) data service, shall be either of the following:
 - o undefined, indicating that the currently saved value shall not be changed;
 - o supported; or
 - o not supported;
- circuit mode protected (high) data service, shall be either of the following:
 - o undefined, indicating that the currently saved value shall not be changed;
 - o supported; or
 - not supported;
- interleaving depth, shall be as follows:
 - o undefined, indicating that the currently saved value shall not be changed; or
 - no interleaving;
 - supported; or
 - not supported;
 - o short interleaving depth shall be either of the following:
 - supported; or
 - not supported;

- o medium interleaving depth shall be either of the following:
 - supported; or
 - not supported;
- o long interleaving depth shall be either of the following:
 - supported; or
 - not supported;
- duplex service, shall be one of the following:
 - o undefined, indicating that the currently saved value shall not be changed;
 - o supported; or
 - not supported;
- IP service shall be one of the following:
 - o undefined, indicating that the currently saved value shall not be changed;
 - o supported; or
 - o not supported;
- authentication service shall be one of the following:
 - o undefined, indicating that the currently saved value shall not be changed;
 - o supported; or
 - o not supported;
- OTAR SCK generation service shall be one of the following:
 - o undefined, indicating that the currently saved value shall not be changed;
 - o supported; or
 - o not supported;
- OTAR SCK delivery service shall be one of the following:
 - o undefined, indicating that the currently saved value shall not be changed;
 - o supported; or
 - o not supported;
- AI encryption state list, shall indicate one of the following:
 - o "Undefined" indicating that the currently saved value shall not be changed; or
 - the supported AI encryption state for the individual subscriber. The possible supported state shall be one of the following:
 - 1;
 - 2; and
 - 3;
- the values are defined in ETSI EN 300 392-7 [3], clause 6.2 as security class and they indicate e.g. the type of the supported encryption keys for the individual subscriber, if any. In addition, the values 2 and 3 shall imply that the AI encryption is supported for the individual subscriber for the circuit mode speech and data services, SDS and IP service;

- end-to-end encryption shall be one of the following:
 - o undefined, indicating that the currently saved value shall not be changed;
 - o supported; or
 - o not supported;
- the value supported shall mean that the end-to-end encryption may be used. The end-to-end encryption is applicable for the circuit mode speech and data services. The use of the end-to-end encryption shall be determined on the invocation of each service instance, when the call is invoked;
- number of SS-information: shall be a value from 0 to 32 and indicate the number of following SS-information elements:
- conditionally: SS-information, element shall be present as many times as indicated by the "Number of SS-information" element. One information element shall define one supplementary service. The information element shall contain the following two sub-elements:
 - SS-type: shall identify a TETRA supplementary service, see clause 37.3.84;
 - SS-response status: shall indicate if the supplementary service is supported or not for the individual subscriber. The element shall be either of the following:
 - not supported: shall indicate that the supplementary service is not supported;
 - supported: shall indicate that the supplementary service is supported;
- if the SS-migration profile is required for the supplementary service, the home SwMI MM shall send the profile in a SS-profile update_req to the individual subscriber or group visited SwMI or the supplementary service is not supported despite of the value of the SS-response status element;
- optionally: default SS-information. If included, shall be one of the following:
 - shall not be supported: shall indicate that the TETRA supplementary services that are not listed in the SS-information elements shall not be supported for the individual subscriber; or
 - o shall be supported: shall indicate that the TETRA supplementary services that are not listed in the SS-information elements may be supported for the individual subscriber;
- if the Default SS-information is included it shall either alone or with the SS-information, if included in the primitive, replace the existing SS-information in the VDB;
- optionally: MS-ISDN digits shall be either:
 - o supported; or
 - o not supported;
- optionally: SDS profile. If included, shall be used to indicate "Supported" or "Not supported" for each of the following SDS sub-elements:
 - pre-defined short message;
 - o user defined short message;
 - o user defined Data 1:
 - o user defined Data 2;
 - o user defined Data 3: and
 - o user defined Data 4;
- optionally: advanced link, shall be either:
 - supported; or

0	not supported;
optio	onally: maximum number of timeslots, shall be one of the following:
0	up to one slot;
0	up to two slots;
0	up to three slots; or
0	up to four slots;
optio	onally: call time-out timer (T310), shall be one of the following:
0	30 seconds;
0	45 seconds;
0	60 seconds;
0	2 minutes;
0	3 minutes;
0	4 minutes;
0	5 minutes;
0	6 minutes;
0	8 minutes;
0	10 minutes;
0	12 minutes;
0	15 minutes;
0	20 minutes; or
0	30 minutes;
optio	onally: call time-out set-up phase timer (T301), shall be one of the following:
0	1 second;
0	2 seconds;
0	5 seconds;
0	10 seconds;
0	20 seconds;
0	30 seconds; or
0	60 seconds;

- optionally: group information, the information element may be repeated. One information element shall specify the relationship between the individual subscriber and the indicated group. One information element shall contain the following sub-elements:
 - o GSSI of the group. The individual subscriber is allowed to attach to the group;
 - subscriber status, shall indicate one of the following:
 - not important subscriber; or
 - important subscriber;

- o class of usage: shall have a value from 0 to 7, see ETSI EN 300 392-2 [1], clause 16.10.6; and
- optionally: proprietary information. The content of the proprietary information is outside the scope of the present document;
- if the element is included, it shall be an amendment to the existing Group information that is saved in the individual subscriber's VDB record;
- NOTE 2: The Profile status type "Profile replacement" may be used to replace all the existing Group information in the VDB.
 - optionally: proprietary information. The content of the proprietary information is outside the scope of the present document;
 - the value "Undefined" may be used for a parameter only if the corresponding parameter in the received Profile update_ind had the value "Undefined";
 - the contents of the group temporary migration profile shall be as follows:
 - profile status, shall be "Profile Response";
 - point-to-multipoint service, shall be one of the following:
 - o undefined, indicating that the currently saved value shall not be changed;
 - o supported; or
 - o not supported;
 - point-to-multipoint acknowledged service, shall be one of the following:
 - o undefined, indicating that the currently saved value shall not be changed;
 - o supported; or
 - o not supported;
 - point-to-multipoint broadcast service, shall be one of the following:
 - o undefined, indicating that the currently saved value shall not be changed;
 - o supported; or
 - not supported;
 - speech service, shall be one of the following:
 - o undefined, indicating that the currently saved value shall not be changed;
 - one or more of the supported services; or
 - not supported;
 - circuit mode unprotected data service, shall be one of the following:
 - o undefined, indicating that the currently saved value shall not be changed;
 - supported; or
 - not supported;
 - circuit mode protected (low) data service, shall be either of the following:
 - o undefined, indicating that the currently saved value shall not be changed;
 - supported; or
 - o not supported;

- circuit mode protected (high) data service, shall be either of the following:
 - o undefined, indicating that the currently saved value shall not be changed;
 - o supported; or
 - o not supported;
- interleaving depth, shall be as follows:
 - o undefined, indicating that the currently saved value shall not be changed; or
 - no interleaving;
 - supported; or
 - not supported;
 - o short interleaving depth shall be either of the following:
 - supported; or
 - not supported;
 - medium interleaving depth shall be either of the following:
 - supported; or
 - not supported;
 - o long interleaving depth shall be either of the following:
 - supported; or
 - not supported;
- IP service shall be one of the following:
 - o undefined, indicating that the currently saved value shall not be changed;
 - o supported; or
 - o not supported;
- AI encryption state list, shall indicate one of the following:
 - "Undefined" indicating that the currently saved value shall not be changed; or
 - all the AI encryption states that the group may support (i.e. is able to and allowed to support) in the individual subscriber or group visited SwMI. The possible supported states are the following:
 - 1;
 - 2; and
 - 3:
- the values are defined in ETSI EN 300 392-7 [3], clause 6.2 as security class and they indicate e.g. the type of the supported encryption keys for the group, if any. In addition, the values 2 and 3 shall imply that the AI encryption is supported for the group for the circuit mode speech and data services, SDS and IP service;
- end-to-end encryption shall be one of the following:
 - o undefined, indicating that the currently saved value shall not be changed;
 - o supported; or

- o not supported;
- the value supported shall mean that the end-to-end encryption may be used. The end-to-end encryption is applicable for the circuit mode speech and data services. The use of the end-to-end encryption shall be determined on the invocation of each service instance, when the call is invoked;
- group attachment/detachment, shall be one of the following:
 - o undefined, indicating that the currently saved value shall not be changed;
 - first group attachment and last group detachment;
 - o important user group attachment shall be sent to home SwMI; or
 - every group attachment shall be sent to home SwMI;
- number of SS-information: shall be a value from 0 to 32 and indicate the number of following SS-information elements;
- conditionally: SS-information, element shall be present as many times as indicated by the "Number of SS-information" element. One information element shall define one supplementary service. The information element shall contain the following two sub-element:
 - SS-type: shall identify a TETRA supplementary service, see clause 37.3.84;
 - SS-response status: Shall indicate if the supplementary service is supported or not for the individual subscriber. The element shall be either of the following:
 - not supported: shall indicate that the supplementary service is not supported;
 - supported: shall indicate that the supplementary service is supported;
- if the SS-migration profile is required for the supplementary service, the home SwMI MM shall send the profile in a SS-profile update_req to the individual subscriber or group visited SwMI or the supplementary service is not supported despite of the value of the SS-response status element;
- optionally: default SS-information. If included, shall be one of the following:
 - o shall not be supported: shall indicate that the TETRA supplementary services that are not listed in the SS-information elements shall not be supported for the group; or
 - o shall be supported: shall indicate that the TETRA supplementary services that are not listed in the SS-information elements may be supported for the group;
- if the Default SS-information is included that shall either alone or with the SS-information, if included, replace the existing SS-information in the VDB;
- optionally: MS-ISDN digits shall be either:
 - o supported; or
 - o not supported;
- optionally: SDS profile. If included, shall be used to indicate "Supported" or "Not supported" for each of the following SDS sub-elements:
 - pre-defined short message;
 - user defined short message;
 - o user defined Data 1;
 - o user defined Data 2;
 - o user defined Data 3; and
 - user defined Data 4;

optionally: advanced link, shall be either:		
0	undefined, indicating that the currently saved value shall not be changed;	
0	supported; or	
0	not supported;	
optic	onally: maximum number of timeslots, shall be one of the following:	
0	up to one slot;	
0	up to two slots;	
0	up to three slots; or	
0	up to four slots;	
optic	onally: call time-out timer (T310), shall be one of the following:	
0	30 seconds;	
0	45 seconds;	
0	60 seconds;	
0	2 minutes;	
0	3 minutes;	
0	4 minutes;	
0	5 minutes;	
0	6 minutes;	
0	8 minutes;	
0	10 minutes;	
0	12 minutes;	
0	15 minutes;	
0	20 minutes; or	
0	30 minutes;	
optic	onally: call time-out set-up phase timer (T301), shall be one of the following:	
0	1 second;	
0	2 seconds;	
0	5 seconds;	
0	10 seconds;	
0	20 seconds;	
0	30 seconds; or	
0	60 seconds:	

- optionally: group priority, if included, shall indicate an internally defined priority to be used within the group visited SwMI. It shall be used in the call set up in addition to the call priority element:
 - no priority;
 - low priority;
 - o normal priority;
 - o high priority; or
 - emergency priority;

NOTE 3: This priority is not related to the AI call priority.

- optionally: subscriber information, the information element may be repeated. One information element shall specify the relationship between the group and the indicated individual subscriber. One information element shall contain the following sub-elements:
 - o ISSI of the individual subscriber and the following conditional element(s) present information element shall be set to "Present", if the MNI of the individual subscriber is also present, otherwise it shall be set to "Not present". The individual subscriber may attach to it;
 - o subscriber status, shall indicate one of the following:
 - not important subscriber; or
 - important subscriber;
 - class of usage: shall have a value from 0 to 7, see ETSI EN 300 392-2 [1], clause 16.10.6; and
 - o optionally: proprietary information. The content of the proprietary information is outside the scope of the present document;
- if included, the subscriber information shall be an amendment to the currently saved subscriber information:
- optionally: any type 3 elements as defined in the present document;
- the value "Undefined" may be used for a parameter only if the corresponding parameter in the received Profile update ind had the value "Undefined";
- e) optionally: proprietary information. The content of the proprietary information is outside the scope of the present document.

Upon receipt of the Profile update_conf (containing the same information as the corresponding Profile update_resp) from ANF-ISIMM, the home SwMI MM shall verify that the ANF-ISIMM invoke id is correct in the received primitive, i.e. the value is the same as in the sent Profile update_req.

NOTE 4: The home SwMI may cancel the migration of the individual subscriber due to the temporary basic migration profile information by using the RSI as defined in clause 8.

Then, the home SwMI MM may save the temporary basic migration profile in the I-HDB or the G-HDB. The saving and use of the temporary basic migration profile is optional in the home SwMI.

Then, the home SwMI MM shall become idle.

10.5 Exceptional operation

This clause defines the exceptional procedures that shall be applied if the normal operation of the profile update service fails. These exceptional procedures may be overridden by exceptional procedures that are included in an additional agreement which is made between the SwMI operators, see note 1.

- NOTE 1: The contents of the additional agreements and their applicability in different situations are outside the scope of the present document.
- NOTE 2: All exceptional procedures that are applied within one SwMI are outside the scope of the present document. Such exceptional procedures are e.g. exceptional procedures if the service cannot be invoked or continued over the ISI or of the group or if there is no inter-TETRA connection permanently or temporarily available to the peer SwMI MM, etc.

Generally, if the Profile update_resp and the Profile update_conf have been exchanged between the home and the individual subscriber or group visited SwMI MMs the database updates as defined under normal operation shall be completed. However, if the service fails before the exchange of the Profile update_resp and the Profile update_conf the following shall take place:

- the service related database actions shall be cancelled in the I-VDB and I-HDB (if the service is invoked against an ISSI) or in the G-VDB and G-HDB (if the service is invoked against a GSSI); and
- the individual subscriber or group visited SwMI MM shall send the Profile reject_req to the ANF-ISIMM which shall deliver the corresponding Profile reject_ind to the home SwMI MM, if possible.

The Profile reject_req (and the corresponding Profile reject_ind) shall contain the following information:

- a) ANF-ISIMM invoke id: the value shall be the same as in the received Profile update_ind;
- b) ISSI or GSSI;
- c) profile rejection cause, which shall be one of the following:
 - unknown error: a generic error cause, which shall be used when the other error causes are not applicable;
 - unknown subscriber;
 - unknown SwMI:
 - temporary error;
 - service not supported, e.g. service not supported for the subscriber;
 - failed migration profile reception; or
 - SS-migration profile not applicable; and
- d) optionally: proprietary information. The content of the proprietary information is outside the scope of the present document.

The home SwMI MM may re-invoke the service dependent on the reject cause until the service is successfully completed.

NOTE 3: The home SwMI MM may invoke the RSI service as defined in clause 8 to cancel the migration of the individual subscriber e.g. if the profile update service fails.

11 SS-profile update service description - stage 1

11.1 Service definition

The SS-profile update service enables the home SwMI MM to update the SS-migration profiles to the individual subscriber or group visited SwMI in which the individual subscriber is migrated or in which the group is attached.

11.2 Service description

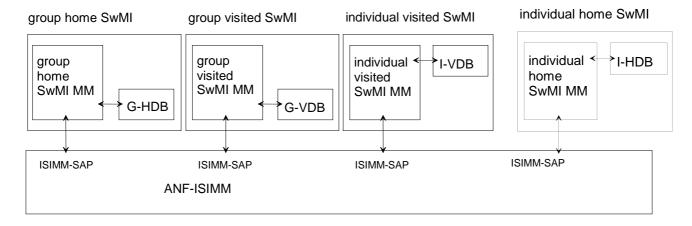
The SS-profile update service is an optional service to SwMI MMs that support ANF-ISIMM. If supported, it shall be as defined in this clause.

The service shall allow the home SwMI MM to update one or more SS-migration profile(s) to the individual subscriber or group visited SwMI MM. The service shall be used in support of the migrated individual subscriber or of the group that is attached in the individual subscriber or group visited SwMI. The SS-migration profile update may be done for an individual subscriber at any time while he is migrated in the individual subscriber visited SwMI or for a group at any time while the group is attached in the group visited SwMI.

The individual subscriber or group visited SwMI MM may re-define the contents of the transported SS-migration profile(s). If the contents are changed the home SwMI MM shall be informed about it.

11.3 Service architecture

Figure 11.1 illustrates the service architecture of the SS-profile update service.



NOTE: The arrows illustrate the information exchange routes of the service. In the case of a solid arrow, the information exchange is mandatory; in the case of a broken arrow, the information exchange is conditional. If the service is invoked against an individual subscriber the I-HDB and the I-VDB are involved; if against group the G-HDB and the G-VDB are involved.

Figure 11.1: The service architecture of the SS-profile update service

11.4 Normal procedures

11.4.1 Invocation

11.4.1.1 Invocation criteria

The individual subscriber or group home SwMI MM shall invoke the SS-profile update service if it wishes to update one or more SS-migration profile(s) of an individual subscriber of a group as follows:

- on behalf of an individual subscriber:
 - if the individual subscriber is migrated, i.e. his registration status in the I-HDB indicates "registered, migrated"; and
 - if the basic migration profile has been exchanged as part of the individual subscriber's migration in the individual subscriber visited SwMI, i.e. if the migration has taken place as case 2), 3a) or 3b) as defined in clause 6; or

- if the corresponding supplementary service is supported for the migrated individual subscriber and if the SS-migration profile is applicable for the supplementary service as defined in the corresponding sub-part of ETSI EN/ETS 300 392-12 [2]; or

• on behalf of a group:

- the group is attached in the visited SwMI, i.e. the group attachment information in its G-HDB record or in at least one I-HDB record indicates "attached in visited SwMI MM"; and
- the basic migration profile has been exchanged as part of the first group attachment in the group visited SwMI as defined in clause 15; or
- if the corresponding supplementary service is supported for the group in the group visited SwMI and if the SS-migration profile is applicable for the supplementary service as defined in the corresponding sub-part of ETSI EN/ETS 300 392-12 [2].

NOTE: This service enables the individual subscriber or group home SwMI MM to update the service authorizations for a migrated individual subscriber or for a group attached in the individual subscriber or group visited SwMI MM, e.g. if the individual subscriber or group home SwMI MM has changed the authorizations; however, in order to be effective the changes need to be approved by the individual subscriber or group visited SwMI MM as when the migration profile update is made in conjunction with the migration service.

11.4.1.2 Invocation of ANF-ISIMM

The individual subscriber or group home SwMI MM shall send the original SS-migration profile(s) to ANF-ISIMM by using the SS-profile update_req. The primitive shall contain the following information:

- a) ANF-ISIMM invoke id: the individual subscriber or group visited SwMI MM shall allocate a unique value to be used during the invocation and operation of the service;
- b) ITSI or GTSI;
- c) following conditional element(s) present information element shall be "Present" and indicate that the MNI of the individual subscriber or group and the MNI of the visited SwMI MM follow this information in the primitive;
- d) MNI of the individual subscriber or of the group;
- e) MNI of the individual subscriber or group visited SwMI MM;
- f) number of SS-migration profiles which shall indicate the number of the following profiles;
- g) original SS-migration profile(s): one or more original SS-migration profiles. Each original SS-migration profile shall be the supplementary service profile that the individual subscriber or group home SwMI MM requests to be used for the individual subscriber or the group in the individual subscriber or group visited SwMI (for the corresponding supplementary service). The profile shall contain information as defined in clause 6.5.2.3.2.1 (in the case of individual subscriber) or clause 15.4.2.1.4.1 (in the case of group) and in ETSI EN/ETS 300 392-12 [2] (both individual subscriber and group); and
- h) optionally: proprietary information. The content of the proprietary information is outside the scope of the present document.

11.4.2 Operation

11.4.2.1 Creation of temporary SS-migration profiles

Upon receipt of the SS-profile update_ind (containing the same information as the corresponding SS-profile update_req) from ANF-ISIMM, the individual subscriber or group visited SwMI MM shall verify that:

• if the profile update service is invoked against an individual subscriber that the individual subscriber's registration status in the I-VDB indicates "registered, migrated"; or

• if the profile update service in invoked against a group that is attached in the group visited SwMI, i.e. of which the group attachment information is in its G-VDB.

In addition, the individual subscriber or group visited SwMI MM shall verify for each received original SS-migration profile that:

- 1) the supplementary service is supported for the individual subscriber or the group in the individual subscriber or group visited SwMI;
- 2) the SS-migration profile is applicable for the supplementary service, see the corresponding sub-part of ETSI EN/ETS 300 392-12 [2].

If cases 1) and 2) are valid, the individual subscriber or group visited SwMI MM shall create/update the corresponding SS-migration profile in one of the following ways:

- the original SS-migration profile shall be used as received from the individual subscriber or group home SwMI MM, i.e. the supplementary service is supported for the individual subscriber or group as requested by the individual subscriber or group home SwMI;
- the temporary SS-migration profile shall be created and used for the duration of the migration, i.e. the individual subscriber or group visited SwMI MM does not support the supplementary service for the individual subscriber or for the group as proposed by the individual subscriber or group home SwMI MM but creates instead a temporary profile (temporary SS-migration profile) that shall be used. The reason for creating the temporary SS-migration profile may be e.g. that the individual subscriber or group visited SwMI MM cannot support the supplementary service as requested by the individual subscriber or group home SwMI MM, that the individual subscriber or group visited SwMI MM restricts the use of the supplementary service for migrated individual subscribers, etc.;

NOTE: The term temporary migration profile, basic or SS-migration, is used for the profile which the individual subscriber or group visited SwMI MM sends to the individual subscriber or group home SwMI MM; and

• the individual subscriber or group visited SwMI MM shall verify that the SS-migration profile is created for each supported supplementary service if required, see the corresponding supplementary service sub-part of ETSI EN/ETS 300 392-12 [2]. If not created when required, the supplementary service shall be considered as not supported for the individual subscriber and updated accordingly to the individual subscriber's basic migration profile.

The individual subscriber or group visited SwMI MM shall save the created migration profile to the individual subscriber's I-VDB record or to the group's G-VDB record and it shall replace the previous migration profile.

11.4.2.2 Informing home SwMI MM about the temporary SS-migration profiles

Upon creation of the SS-migration profiles, the individual subscriber or group visited SwMI MM shall send the SS-profile update_resp to ANF-ISIMM containing the created SS-migration profile(s) information. The primitive shall contain the following information:

- a) ANF-ISIMM invoke id: the value shall be the same as in the received SS-profile update ind:
- b) ISSI or GSSI;
- c) profile type: the value shall be "individual subscriber" or "group" based on the parameter b);
- d) recovery: the value shall be "No recovery";
- e) number of not supported SSs: shall indicate the number of not supported SSs. The number shall be zero if no SS-migration profile(s) were required or, if required, and the creation was successful;
- f) conditionally: SS-xx not supported indication, shall be present as many times as indicated by the "Number of not supported SSs". Each element shall identify one not supported supplementary service (as the creation of the mandatory SS-migration profile has failed). If present, this information shall override the information included in the Profile update_resp. The creation can have failed if e.g. the home SwMI MM did not send the original SS-migration profile for the supplementary service;

NOTE 1: The SS-xx stands for any TETRA supplementary service.

- g) number of SS-migration profiles which shall indicate the number of the following profiles;
- h) SS-migration profile (temporary): shall contain the information of one created temporary SS-migration profile, if the corresponding original SS-migration profile was received. The information shall be as follows:
 - SS-type: shall identify the TETRA supplementary service to which the following SS-migration profile refers, see clause 37.3.84:
 - SS-profile response status, shall specify the relationship between the original SS-migration profile (received in the SS-profile update_ind) and the created temporary SS-migration profile. Shall be one of the following:
 - original SS-migration profile accepted as received, the original SS-migration profile is saved in the I-VDB or in the G-VDB as the SS-migration profile for that supplementary service;
 - original SS-migration profile redefined, contents not sent to the home SwMI MM, the created temporary migration profile created does not equal the received original SS-migration profile. The contents of the created temporary SS-migration profile are not sent to the home SwMI MM;
 - original SS-migration profile redefined, contents sent to the home SwMI MM, the created temporary migration profile created does not equal the received original SS-migration profile. The contents of the created temporary SS-migration profile are sent to the home SwMI MM; or
 - creation of the SS-migration profile failed: the creation of the SS-migration profile failed. If the SS-migration profile is needed for the supplementary service, the corresponding information in the SS-profile update_resp shall indicate that the supplementary service is not supported for the individual subscriber or for the group;
 - conditionally: SS-ISI-PROFILE, if the "SS-profile response status" has the value "Original SS-migration profile redefined, contents sent to the home SwMI MM". Shall indicate the used temporary SS-migration profile. The element shall contain the ISI profile as defined for the indicated supplementary service in the corresponding sub-part of ETSI EN/ETS 300 392-12 [2];
- NOTE 2: The rules to return a particular temporary SS-migration profile, if created, is supplementary service dependant and is defined in each supplementary service description, see ETSI EN/ETS 300 392-12 [2].
 - SS-migration profile response element shall be repeated; there shall be as many SS-migration profile response elements in the SS-profile update_resp as there were SS-migration profile request elements in the SS-profile update ind;
- i) optionally: proprietary information. The content of the proprietary information is outside the scope of the present document.

Then, the individual subscriber or group visited SwMI MM shall become idle.

Upon receipt of the SS-profile update_conf (containing the same information as the corresponding SS-profile update_resp) from ANF-ISIMM, the home SwMI MM shall verify that the ANF-ISIMM invoke id is correct in the received primitive, i.e. the value is the same as in the sent SS-profile update_req.

NOTE 3: The RSI service as defined in clause 9 may be used to cancel the migration of the individual subscriber e.g. if the profile update service fails.

Then, if received, the home SwMI MM may save the temporary SS-basic migration profile(s) in the I-HDB or the G-HDB. The saving and use of the temporary SS-migration profile(s) is optional in the home SwMI.

Then, the home SwMI MM shall become idle.

11.5 Exceptional operation

This clause defines the exceptional procedures that shall be applied if the normal operation of the SS-profile update service fails. These exceptional procedures may be overridden by exceptional procedures that are included in an additional agreement which is made between the SwMI operators, see note 1.

- NOTE 1: The contents of the additional agreements and their applicability in different situations are outside the scope of the present document.
- NOTE 2: All exceptional procedures that are applied within one SwMI are outside the scope of the present document. Such exceptional procedures are e.g. exceptional procedures if the service cannot be invoked or continued over the ISI or if there is no inter-TETRA connection permanently or temporarily available to the peer SwMI MM, etc.

Generally, if the SS-profile update_resp and the SS-profile update_conf have been exchanged between the home and the individual subscriber or group visited SwMI MMs the database updates shall be completed as defined under normal operation. However, if the service fails before the exchange of the SS-profile update_resp and the SS-profile update_conf the following shall take place:

- the service related database actions shall be cancelled in the I-VDB and I-HDB (if the service is invoked against an ISSI) or in the G-VDB and G-HDB (if the service is invoked against a GSSI); and
- the individual subscriber or group visited SwMI MM shall send the SS-profile reject_req to the ANF-ISIMM
 which shall deliver the corresponding SS-profile reject_ind to the individual subscriber or group home SwMI
 MM, if possible.

The SS-profile reject_req (and the corresponding SS-profile reject_ind) shall contain the following information:

- a) ANF-ISIMM invoke id: the value shall be the same as in the received SS-profile update_ind;
- b) ISSI or GSSI;
- c) profile rejection cause, which shall be one of the following:
 - unknown subscriber;
 - unknown error: a generic error cause, which shall be used when the other error causes are not applicable;
 - unknown SwMI;
 - temporary error;
 - service not supported, e.g. service not supported for the subscriber, for his fleet;
 - failed migration profile reception; or
 - SS-migration profile not applicable, if the SS-migration profile is not applicable for the particular supplementary service; and
- d) optionally: proprietary information. The content of the proprietary information is outside the scope of the present document.

The home SwMI MM may, dependent on the reject reason, re-invoke the service until successfully completed.

12 Authentication service description - stage 1

12.1 Pre-requisite requirements for the authentication service

As a pre-requisite for the authentication service as provided by ANF-ISIMM the second stage algorithms TA12 and TA22, see ETSI EN 300 392-7 [3], clause 4.1.4, shall be common for the migrating individual subscriber and for the individual subscriber visited SwMI. The use of algorithm TA101, see ETSI EN 300 392-7 [3], clauses 4.1.7, 4.1.8 and 4.1.9 is optional for the MS and the individual subscriber home SwMI.

In addition, for the assignment of the DCK, which may be assigned in conjunction with the authentication, the algorithm TB4, see ETSI EN 300 392-7 [3], clause 4.2.1.2, shall be common for the migrating individual subscriber and for the individual subscriber visited SwMI. For the assignment of the DCKX, which may be assigned in conjunction with the authentication, the algorithm TA14, see ETSI EN 300 392-7 [3], clause 4.2.1.3, shall be common for the migrating individual subscriber and for the individual subscriber visited SwMI.

12.2 Service definition

The authentication service enables the individual subscriber visited SwMI MM to authenticate the migrated individual subscriber and/or the migrated individual subscriber to authenticate the individual subscriber home SwMI MM.

NOTE: As the original authentication parameters are provided by the home SwMI MM it is considered to be the authenticated SwMI MM.

12.3 Service description

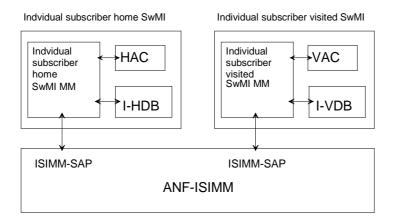
The authentication service is an optional service for SwMI MMs that support ANF-ISIMM. If supported, it shall be as defined in the present document.

The authentication service shall enable the individual subscriber visited SwMI MM to fetch the session authentication key parameters from the individual subscriber home SwMI MM. The parameters are the Session authentication Keys for a visited network (KSv, KSv'), the Random Seed (RS) and their validity time.

The individual subscriber visited SwMI MM shall use the parameters to authenticate the individual subscriber, to allow the individual subscriber to authenticate the individual subscriber home SwMI MM or both. In addition, the parameters may be used to assign the Derived Cipher Key (DCK or DCKX), which is generated in the individual subscriber visited SwMI, to the migrated individual subscriber, see ETSI EN 300 392-7 [3], clause 4.

12.4 Service architecture

Figure 12.1 illustrates the service architecture of the authentication service.



NOTE 1: The arrows illustrate the information exchange routes of the service.

NOTE 2: The HAC and the VAC may also be located outside the individual subscriber home SwMI and the individual subscriber visited SwMI, respectively; however, the individual subscriber home SwMI MM and the individual subscriber visited SwMI MM shall have access to these databases as illustrated in the figure.

Figure 12.1: The service architecture of the authentication service

12.5 Normal procedures

12.5.1 Invocation

12.5.1.1 Invocation criteria

ANF-ISIMM shall be invoked when a request for authentication has been initiated in an individual subscriber visited SwMI MM in the following case, hence known as case 1):

• if the migrated individual subscriber's valid session authentication key parameters are not available in the individual subscriber visited SwMI MM; and

• if the individual subscriber is migrating or is migrated in the individual subscriber visited SwMI MM, i.e. if the individual subscriber's record exits in the I-VDB in the individual subscriber visited SwMI MM.

In addition, ANF-ISIMM may be invoked in the following case, hence known as case 2):

- if the individual subscriber's authentication has been carried out using the previously fetched session authentication key parameters as defined in ETSI EN 300 392-7 [3], clause 4, and the authentication has been successfully completed; and
- if the individual subscriber's registration status is "registered, migrated" or "registered, restricted migration" in the I-VDB in the individual subscriber visited SwMI MM.

12.5.1.2 Invocation of ANF-ISIMM

If the invocation criteria as defined in case 1) is met, the individual subscriber visited SwMI MM shall invoke ANF-ISIMM by issuing Authentication demand_req. The Authentication demand_req shall contain the following information:

- a) ANF-ISIMM invoke id: the individual subscriber visited SwMI MM shall allocate a unique value to be used during the invocation and the operation of the service;
- b) ISSI:
- c) MNI of the individual subscriber;
- d) MNI of the individual subscriber visited SwMI MM; and
- e) optionally: proprietary information. The content of the proprietary information is outside the scope of the present document.

If the invocation criteria as defined in case 2) is met, the individual subscriber visited SwMI MM shall invoke ANF-ISIMM by issuing Authentication result_req. The Authentication result_req shall contain the following information:

- a) ANF-ISIMM invoke id: the individual subscriber visited SwMI MM shall allocate a unique value to be used during the invocation and the operation of the service;
- b) ISSI;
- c) MNI of the individual subscriber;
- d) MNI of the individual subscriber visited SwMI MM; and
- e) authentication type, which shall be one of the following:
 - "ITSI authenticated";
 - "SwMI authenticated"; or
 - "ITSI and SwMI authenticated";
- f) Subsequent/Original use of parameters: Shall indicate that the authentication has been carried out with the subsequently fetched session authentication key parameters and shall have the value: "Subsequent use";
- g) conditionally: MNI (of the subscriber);
- h) conditionally: MNI (of the individual subscriber visited SwMI MM);
- i) optionally: proprietary information. The content of the proprietary information is outside the scope of the present document.

After sending the Authentication result_req the individual subscriber visited SwMI MM shall become idle. Upon receipt of the Authentication result_ind (containing the same information as the corresponding Authentication result_req) from ANF-ISIMM, the individual subscriber home SwMI MM shall become idle.

12.5.2 Operation (relevant for case 1)

12.5.2.1 Exchange of authentication parameters

Upon receipt of the Authentication demand_ind (containing the same information as the corresponding Authentication demand_req) from the ANF-ISIMM, the individual subscriber home SwMI MM shall verify that according to the I-HDB:

- the individual subscriber is performing a migration procedure in the visited SwMI, i.e. Migration_ind has been received for the nominated individual subscriber; or
- the individual subscriber is recorded as "registered, migrated" or "registered, restricted migration"; and
- the location information (the MNI of the individual subscriber visited SwMI MM) points to the invoking individual subscriber visited SwMI MM.

If the above mentioned is true, the home SwMI MM shall record the ANF-ISIMM invoke id, fetch the session authentication key parameters from the collocated HAC and send the Authentication response_req to ANF-ISIMM.

The Authentication response_req shall contain the following information:

- a) ANF-ISIMM invoke id: the value shall be the same as in the received Authentication demand ind;
- b) ISSI;
- c) KSv: shall be used as input for the algorithm TA12 in the individual subscriber visited SwMI;
- d) RS: shall be used as input for the algorithm TA11 and/or TA21 in the migrating MS;
- e) KSv': shall be used as input for the algorithm TA22 in the individual subscriber visited SwMI;
- f) validity time type: shall define the maximum length of the time the KSv, the RS and the KSv' may be used in the individual subscriber visited SwMI. The value shall be one of the following: "Once", "Hours", "Days", "Weeks" and "No limit", see also Validity time;
- g) conditionally: validity time: shall be present if the value of the Validity time type is "Hours", "Days" or "Weeks". It shall be used to define the number of hours, days or weeks corresponding to the value of the Validity time type. The value shall be a number from 1 to 32; and
- h) optionally: proprietary information. The content of the proprietary information is outside the scope of the present document.

Upon receipt of the Authentication response_ind (containing the same information as the corresponding Authentication response_req), the individual subscriber visited SwMI MM shall verify that the ANF-ISIMM invoke id is correct. Then, the individual subscriber visited SwMI MM shall authenticate the individual subscriber and/or allow the individual subscriber to authenticate the individual subscriber home SwMI MM as defined in ETSI EN 300 392-7 [3], clause 4. In addition, the individual subscriber visited SwMI MM shall save the visited session authentication key parameters to the collocated VAC as indicated by the received validity time, or the individual subscriber visited SwMI MM shall define for its own purposes a shorter validity time than the received validity time.

12.5.2.2 Sending of authentication result

When the authentication of the individual subscriber's and/or of the individual subscriber home SwMI is completed in the individual subscriber visited SwMI, the individual subscriber visited SwMI MM shall send the Authentication result req to ANF-ISIMM.

The Authentication result_req shall contain the following information:

- a) ANF-ISIMM invoke id: the value shall be the same as in the sent Authentication demand_req;
- b) ISSI;
- c) authentication type, which shall be one of the following:
 - "ITSI authenticated";

- "SwMI authenticated"; or
- "ITSI and SwMI authenticated";
- d) Subsequent/Original use of parameters: Shall indicate that the authentication has been carried out with the session authentication key parameters that are fetched as part of the service operation and shall have the value: "Original use"; and
- e) optionally: proprietary information. The content of the proprietary information is outside the scope of the present document.

After sending the Authentication result_req the individual subscriber visited SwMI shall become idle. Upon receipt of the Authentication result_ind (containing the same information as the corresponding Authentication result_req) from ANF-ISIMM, the individual subscriber home SwMI MM shall verify that the ANF-ISIMM invoke id is correct. Then, the individual subscriber home SwMI MM shall become idle.

12.6 Exceptional procedures

12.6.1 General

This clause defines the exceptional procedures that shall be applied if the normal operation of the authentication service fails. These exceptional procedures may be overridden by an additional agreement between the SwMI operators (that cover the exceptional situation), see note 1.

- NOTE 1: The contents of the additional agreements and their applicability in different situations are outside the scope of the present document.
- NOTE 2: All exceptional situations arising within one SwMI are outside the scope of the present document. Such exceptional cases are e.g. exceptional situations detected within the SwMI MM if the service cannot be invoked over the ISI, if the service cannot be continued or if there is no inter-TETRA connection permanently or temporarily available to the peer SwMI MM, etc.
- NOTE 3: Clause 12.7.2 defines the exceptional procedures if the authentication is invoked in conjunction with the migration or the restricted migration services and the authentication fails.

Generally, if the Authentication result_req and the Authentication result_ind have been exchanged between the home and the individual subscriber visited SwMI MMs the database updates and the AI actions shall be completed as defined under normal operation. However, if the service fails before the exchange the Authentication result_req and the Authentication result_ind the following shall take place:

- the Auth reject_req and the Auth reject_ind shall be exchanged between the individual subscriber home and the individual subscriber visited SwMI MMs, if possible; and
- the database updates as defined under normal operation shall be cancelled in the VAC and in the HAC.

The Auth reject_req (and the corresponding Auth reject_ind) shall contain the following information:

- a) ANF-ISIMM invoke id: If this primitive does not invoke a new ANF-ISIMM service instance, the value shall be the same as in the Authentication demand_req and the Authentication demand_ind, otherwise the individual subscriber visited SwMI MM shall allocate a unique value to be used;
- b) ISSI;
- c) authentication rejection cause:
 - unknown error: a generic error cause, which shall be used when the other error causes are not applicable;
 - unknown subscriber;
 - unknown SwMI:
 - temporary error;
 - service not supported;

- ITSI authentication failed;
- SwMI authentication failed;
- SwMI and ITSI authentication failed;
- acceptable number of authentication parameter requests failed, detected by home SwMI; or
- obsolete authentication parameters; and
- d) Original/Subsequent use of parameters: Shall define original/subsequent use of parameters if the Authentication rejection cause is "ITSI authentication failed", "SwMI authentication failed" or "SwMI and ITSI authentication failed", otherwise the element shall be set to value "Original";
- e) conditionally: MNI of the individual subscriber, shall be present if the value of the Original/Subsequent use of parameters is "Subsequent use", otherwise shall be omitted;
- f) conditionally: MNI of the individual subscriber visited SwMI MM, shall be present if the value of the Original/Subsequent use of parameters is "Subsequent use", otherwise shall be omitted; and
- g) optionally: proprietary information. The content of the proprietary information is outside the scope of the present document.

Then, the individual subscriber visited SwMI MM may re-invoke the authentication service as defined under normal operation several times in order to (try to) complete the authentication service successfully. If the service is not re-invoked or if the re-invocations are not successful, the following shall take place:

• the individual subscriber visited SwMI MM shall reject the individual subscriber's migration in the AI as defined in ETSI EN 300 392-2 [1], clause 16.

If a temporary failure has caused the authentication service to fail the IDR service should be invoked as described in clause 14 to ensure that the concerned I-VDBs and I-HDBs are consistent.

NOTE 4: The invocation of the IDR service is especially needed if the individual subscribers have been de-registered in the individual subscriber visited SwMI MM without contacting the home SwMI, e.g. during a temporary failure situation that has affected the link between the individual subscriber home and the individual subscriber visited SwMI MMs.

12.6.2 Detected by the individual subscriber visited SwMI MM

Upon receipt of the Authenticate response_ind, if the individual subscriber visited SwMI MM detects an unrecoverable error in the received parameters or if the authentication fails in the AI, the authentication may be re-invoked over the ISI. In addition, if the authentication fails in the AI, it may be re-invoked several times. However, if the possible re-invocation(s) does not result in successful authentication, the authentication shall be rejected as defined in clause 12.6.1.

12.6.3 Detected by the individual subscriber home SwMI MM

Upon receipt of the Authenticate demand_ind, if the individual subscriber home SwMI MM cannot support the authentication service or detects an unrecoverable error in the received parameters the individual subscriber home SwMI MM shall reject the service as defined in clause 12.6.1.

Upon receipt of the Authentication result_ind, if the individual subscriber home SwMI MM detects an error it shall discard the received primitive.

12.7 Interaction with migration and restricted migration

12.7.1 Normal operation

If the individual subscriber visited SwMI MM authenticates the migrating individual subscriber the authentication service should be carried out in conjunction with the migration or restricted migration service as described in clauses 6 and 7, respectively. Thus, the individual subscriber visited SwMI MM shall send the Authentication demand_req and the Migration_req simultaneously to ANF-ISIMM. In addition, the Migration_req shall contain the following information:

- in case of migration:
 - a) authentication invocation, which shall be "Invoked". The information shall indicate that the authentication service is invoked on the migrating individual subscriber; and
- in case of restricted migration:
 - b) authentication invocation, which shall be "Invoked". The information shall indicate that the authentication service is invoked on the migrating individual subscriber.

Upon receipt of the Migration_ind containing the information that the authentication service is carried out with the migration or restricted migration service, the individual subscriber home SwMI MM shall record the information. Then, the individual subscriber home SwMI MM shall neither update the individual subscriber's I-HDB record nor send the Migration_resp until it has received the Authentication result_ind indicating that the authentication has been successfully carried out.

NOTE: The individual subscriber home SwMI MM waits for the Authentication result_ind in order to avoid updating the individual subscriber information and/or granting the migration in the case of a malicious individual subscriber.

12.7.2 Exceptional procedures

If the authentication is invoked in conjunction with the migration or the restricted migration service, and the authentication fails, the following shall take place:

- the individual subscriber visited SwMI MM shall reject the individual subscriber's migration in the AI as defined in ETSI EN 300 392-2 [1], clause 16;
- the individual subscriber visited SwMI MM shall send the Auth reject_req and the Migration reject_req to the ANF-ISIMM and remove the individual subscriber's I-VDB record; and
- upon receipt of the corresponding Auth reject_ind the individual subscriber home SwMI MM shall update the
 individual subscriber's registration status as "De-registered, migration rejected" in the I-HDB.

The Auth reject_req shall contain the information as defined in clause 12.6.1. The Migration reject_req shall contain the information in the case of migration service or in the case of restricted migration service as defined in clause 6.6 or clause 7.6, respectively, except that:

- the Migration rejection cause shall be "Authentication failed"; and
- the RSI service shall not be invoked as it is likely that the migrating individual subscriber is not subscribed to the ITSI he claims to be.

Over The Air Re-keying (OTAR) service description - stage 1

13.1 Pre-requisite requirements

As a pre-requisite for the Static Cipher Key (SCK/SCKX) generation service, as defined in this clause, the migrated individual subscriber and the individual subscriber visited SwMI shall hold the TA51/TA53 and TA52/TA54 of the matched algorithm pair, respectively, see ETSI EN 300 392-7 [3], clause 4.2.4.

13.2 Service definition

The OTAR service enables the assignment of the SCK/SCKX to the migrated individual subscriber. The SCK/SCKX may be generated in the individual subscriber visited SwMI or in the individual subscriber home SwMI.

13.3 Service description

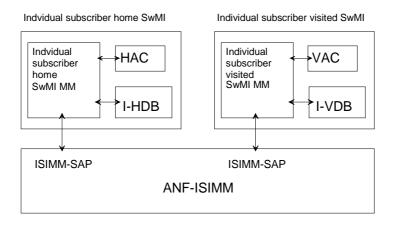
The OTAR service is an optional service for SwMIs MMs that support ANF-ISIMM. If supported, it shall be as defined in this clause.

The OTAR service shall allow the assignment of SCK(s)/SCKX(s) for a migrated individual subscriber as follows:

- The OTAR SCK generation service:
 - the service shall enable the assignment of SCK(s)/SCKX(s) that are generated in the individual subscriber visited SwMI. In support of that, the OTAR SCK generation parameters shall be transported from the home SwMI MM to the individual subscriber visited SwMI MM. The parameters shall comprise the Session Key for OTAR (for a visited network KSOv/KSOXv), the Random Seed for OTAR (RSO) and the validity time type (once, hours, days, weeks, no limit) and, if needed, the validity time (number of hours, days or weeks). The parameters may be saved in the VAC in the individual subscriber visited SwMI in order to be used several times. The service shall be invoked by the individual subscriber visited SwMI MM.
- The OTAR SCK delivery service:
 - the service shall enable the assignment of SCK(s)/SCKX(s) that are generated in the home SwMI. In support of that, the OTAR SCK delivery parameters shall be transported from the individual subscriber home SwMI MM to the individual subscriber visited SwMI MM. The parameters shall comprise the RSO and one or more sets of the Sealed SCK (SSCK) / SCKX (SSCKX), of the SCK Version Number (SCK-VN) and of the SCK Number (SCKN). One parameter set shall enable the assignment of one SCK/SCKX. The service may be invoked by the individual subscriber home SwMI MM or by the individual subscriber visited SwMI MM.
- NOTE 1: Normally, if the individual subscriber visited SwMI MM requests the delivery of the SCK/SCKX which is provided by the individual subscriber home SwMI MM the request originates from the migrated individual subscriber.
- NOTE 2: The SCK/SCKX that is assigned using the OTAR SCK delivery service cannot be used in the visited SwMI as the key is transported in sealed form to the migrated individual subscribers.

13.4 Service architecture

Figure 13.1 illustrates the service architecture of the OTAR service.



- NOTE 1: The arrows illustrate the information exchange routes of the service.
- NOTE 2: The HAC and the VAC may also be located outside the individual subscriber home SwMI and the individual subscriber visited SwMI, respectively; however, the individual subscriber home SwMI MM and the individual subscriber visited SwMI MM shall have access to these databases as illustrated in the figure.

Figure 13.1: The service architecture of the OTAR service

13.5 Normal procedures

13.5.1 Invocation

13.5.1.1 Invocation criteria

If supported the OTAR service shall be invoked using ANF-ISIMM in the following cases:

- if the invocation of the OTAR SCK generation service is requested in the individual subscriber visited SwMI MM in order to obtain the OTAR SCK generation parameters for the migrated individual subscriber; and
 - if the individual subscriber's registration status in the I-VDB record is either "registered, migrated" or "registered, restricted migration";
- 2) if the invocation of the OTAR SCK delivery service is requested in the individual subscriber visited SwMI MM in order to obtain the OTAR SCK delivery parameters for the migrated individual subscriber; **and**
 - if the individual subscriber's registration status in the I-VDB record is "registered, migrated";
- 3) if the invocation of the OTAR SCK delivery service is requested in the individual subscriber home SwMI MM in order to deliver the OTAR SCK delivery parameters for the migrated individual subscriber; **and**
 - if the individual subscriber's registration status in the I-HDB record is "registered, migrated";

The OTAR service may be invoked in the following case:

- 4) if the previously fetched OTAR SCK generation parameters (as defined in case 1)) have been subsequently used by the individual subscriber visited SwMI MM to assign a SCK/SCKX to a migrated individual subscriber as defined in ETSI EN 300 392-7 [3], clause 5 or 6; and
 - if the SCK/SCKX assignment has been successfully completed; and
 - if the individual subscriber's registration status in the I-VDB record is either "registered, migrated" or "registered, restricted migration".

NOTE: The case of an unsuccessful subsequent use of OTAR SCK generation parameters as well as other unsuccessful cases are defined in clause 13.6.

13.5.1.2 Invocation of ANF-ISIMM

13.5.1.2.1 Case 1)

If the invocation criteria as defined in case 1) is met, the individual subscriber visited SwMI MM shall invoke ANF-ISIMM by issuing the OTAR-param demand_req. The OTAR-param demand_req shall contain the following information:

- a) ANF-ISIMM invoke id: the individual subscriber visited SwMI MM shall allocate a unique value to be used during the invocation and the operation of the service;
- b) ISSI:
- c) MNI of the individual subscriber;
- d) MNI of the individual subscriber visited SwMI MM; and
- e) optionally: proprietary information. The content of the proprietary information is outside the scope of the present document.

13.5.1.2.2 Case 2)

If the invocation criteria as defined in case 2) is met, the individual subscriber visited SwMI MM shall invoke ANF-ISIMM by issuing the OTAR-key demand_req. The OTAR-key demand_req shall contain the following information:

- a) ANF-ISIMM invoke id: the individual subscriber visited SwMI MM shall allocate a unique value to be used during the invocation and the operation of the service;
- b) ISSI;
- c) MNI of the individual subscriber;
- d) MNI of the individual subscriber visited SwMI MM;
- e) number of SCKs requested: shall indicate the number of SCKs/SCKXs expected to be provided. The value shall be a number from 1 to 4:
- f) SCKN(s): shall indicate the position of the SCK/SCKX in the SCK/SCKX set. The value shall be repeated as many times as indicated by the value of the Number of SCKs requested. Each SCKN shall be a number from 1 to 32: and
- g) optionally: proprietary information. The content of the proprietary information is outside the scope of the present document.

13.5.1.2.3 Case 3)

If the invocation criteria as defined in case 3) is met, the home SwMI MM shall invoke ANF-ISIMM by issuing the OTAR-key provide_req. The OTAR-key provide_req shall contain the following information:

- ANF-ISIMM invoke id: the home SwMI MM shall allocate a unique value to be used during the invocation and the operation of the service;
- b) ISSI;
- c) Random Seed for OTAR (RSO): shall be used as input for the Session Key for OTAR for a visited network (KSOv/KSOXv) generation. The value shall be an 80 bit number;
- d) number of SCKs provided: shall indicate the number of provided SCKs/SCKXs. The value shall be a number from 1 to 4;

- e) SCKN(s): the SCKN shall indicate the position of the SCK/SCKX in the SCK/SCKX set. The SCKN shall be a number from 1 to 32:
- f) SCK Version Numbers (SCK-VN(s)): the SCK-VN shall identify the version of the SCK/SCKX. The value shall be a 16 bit number;
- g) Sealed keys (SSCK(s)): the SSCK shall be the result of the application of TA51 to SCK, SCK-VN, KSO and SCKN. The value shall be a bit string of 120 bits;
 - Similarly for SSCKX(s): the SSCKX shall be the result of the application of TA53 to SCKX, SCK-VN, KSOX and SCKN. The value shall be a bit string of 224 bits;
- h) Home/Visited SwMI MM initiated: shall indicate that the OTAR SCK delivery service has been initiated by the individual subscriber home SwMI MM and shall have the value "Home SwMI MM initiated";
- i) conditionally: MNI of the individual subscriber;
- j) conditionally: MNI of the individual subscriber visited SwMI MM; and
- k) optionally: proprietary information. The content of the proprietary information is outside the scope of the present document.

The SCKN, the SCK-VN and the SSCK/SSCKX shall appear in conjunction and as many times as indicated by the Number of SCKs provided.

13.5.1.2.4 Case 4)

If the invocation criteria as defined in case 4) is met, the individual subscriber visited SwMI MM shall invoke ANF-ISIMM by issuing the OTAR-param result_req. The OTAR-param result_req shall contain the following information:

- a) ANF-ISIMM invoke id: the individual subscriber visited SwMI MM shall allocate a unique value;
- b) ISSI;
- c) SCKN(s): the SCKN shall indicate the position of the SCK/SCKX in the SCK/SCKX set. Each SCKN shall be a number from 1 to 32;
- d) Original/Subsequent use of parameters: shall indicate that the OTAR has been carried out with the subsequently fetched OTAR SCK generation parameters and shall have the value: "Subsequent use";
- e) conditionally: MNI of the individual subscriber;
- f) conditionally: MNI of the individual subscriber visited SwMI MM; and
- g) optionally: proprietary information. The content of the proprietary information is outside the scope of the present document.

13.5.2 Operation

13.5.2.1 Case 1)

Upon receipt of the OTAR-param demand_ind (containing the same information as the corresponding OTAR-param demand_req) from the ANF-ISIMM, the individual subscriber home SwMI MM shall verify that according to the I-HDB:

- the individual subscriber's registration status "registered, migrated" or "registered, restricted migration"; and
- the location information (the MNI of the individual subscriber visited SwMI MM) points to the invoking individual subscriber visited SwMI MM.

Then, the individual subscriber home SwMI MM shall record the ANF-ISIMM invoke id, fetch the OTAR SCK generation parameters from the HAC and send the OTAR param provide_req to ANF-ISIMM with the following parameters:

- a) ANF-ISIMM invoke id: the value shall be the same as in the received OTAR-param demand_ind;
- b) ISSI;
- c) KSOv/KSOXv: shall be used for the generation of SSCK/SSCKX in the individual subscriber visited SwMI;
- d) RSO: shall be used as input for the KSOv/KSOXv generation (in the MS);
- e) validity time type: shall indicate with the Validity time the maximum length of the time the KSO/KSOX and the RSO may be used in the individual subscriber visited SwMI. The value shall be one of the following: "Once", "Hours", "Days", "Weeks" and "No limit";
- f) conditionally: validity time: shall be present if the value of the Validity time type is "Hours", "Days" or "Weeks"; shall be used to define the number of hours, days or weeks in the Validity time type information. The value shall be a number from 1 to 32; and
- g) optionally: proprietary information. The content of the proprietary information is outside the scope of the present document.

Upon receipt of the OTAR-param provide_ind (containing the same information as the corresponding OTAR-param provide_req) from ANF-ISIMM, the individual subscriber visited SwMI MM shall verify that the ANF-ISIMM invoke id is correct. The individual subscriber visited SwMI MM shall generate and assign the SCK/SCKX to the individual subscriber as defined in ETSI EN 300 392-7 [3], clause 4. In addition, the individual subscriber visited SwMI MM shall save the received OTAR SCK generation parameters in the VAC for the received validity time, or the individual subscriber visited SwMI MM shall define for its own purposes a shorter validity time than the received validity time. The individual subscriber visited SwMI MM shall send the OTAR-param result_req to ANF-ISIMM with the following parameters:

- a) ANF-ISIMM invoke id: the value shall be the same as in the sent OTAR-param demand_req;
- b) ISSI;
- c) SCK Number (SCKN);
- d) Original/Subsequent use of parameters: shall indicate that the OTAR has been carried out with the OTAR SCK generation parameters that are fetched as part of the service operation and shall have the value: "Original use"; and
- e) optionally: proprietary information. The content of the proprietary information is outside the scope of the present document.

Upon receipt of the OTAR-param result_ind (containing the same information as the corresponding OTAR-param result_req) from ANF-ISIMM, the individual subscriber home SwMI MM shall verify that the ANF-ISIMM invoke id is correct. Then, the individual subscriber home SwMI MM shall become idle, and the individual subscriber visited SwMI MM shall become idle.

13.5.2.2 Case 2)

Upon receipt of the OTAR-key demand_ind (containing the same information as the corresponding OTAR-key demand_req) from the ANF-ISIMM, the individual subscriber home SwMI MM shall verify that according to the I-HDB the individual subscriber's:

- registration status is "registered, migrated"; and
- the location information (the MNI of the individual subscriber visited SwMI MM) points to the invoking individual subscriber visited SwMI MM.

Then, then individual subscriber home SwMI MM shall record the ANF-ISIMM invoke id and fetch the OTAR SCK delivery parameters from the HAC and send the OTAR key provide_req to ANF-ISIMM with the following parameters:

a) ANF-ISIMM invoke id: the value shall be the same as in the received OTAR-key demand_ind;

- b) ISSI;
- c) Random Seed for OTAR (RSO): shall be used as input for the Session Key for OTAR for a visited network (KSOv/KSOXv) generation. The value shall be an 80 bit number;
- d) number of SCKs provided: shall indicate the number of provided SCKs/SCKXs. The value shall be a number from 1 to 4:
- e) SCKN(s): the SCKN shall indicate the position of the SCK/SCKX in the SCK/SCKX set. Each SCKN shall be a number from 1 to 32;
- f) SCK Version Numbers (SCK-VN(s)): the SCK-VN shall identify the version of the SCK/SCKX. The value shall be a 16 bit number;
- g) Sealed keys (SSCK(s)): the SSCK shall be the result of the application of TA51 to SCK, SCK-VN, KSO and SCKN. The value shall be a bit string of 120 bits;
 - Similarly for SSCKX(s): the SSCKX shall be the result of the application of TA53 to SCKX, SCK-VN, KSOX and SCKN. The value shall be a bit string of 224 bits;
- h) Home/Visited SwMI MM initiated: shall indicate that the OTAR SCK delivery service has been initiated by the individual subscriber visited SwMI MM and shall have the value "Visited SwMI MM initiated"; and
- i) optionally: proprietary information. The content of the proprietary information is outside the scope of the present document.

The SCKN, the SCK-VN and the SSCK/SSCKX shall appear in conjunction and as many times as indicated by the Number of SCKs provided.

Upon receipt of the OTAR-key provide_ind (containing the same information as the corresponding OTAR-key provide_req) from ANF-ISIMM, the individual subscriber visited SwMI MM shall verify that the ANF-ISIMM invoke id is correct. Then, the individual subscriber visited SwMI MM shall assign the SCK/SCKX to the individual subscriber as defined in ETSI EN 300 392-7 [3], clause 4. In addition, the individual subscriber visited SwMI MM shall send the OTAR-key result_req to ANF-ISIMM with the following information:

- a) ANF-ISIMM invoke id: the value shall be the same as in the sent OTAR-key demand_req; and
- b) ISSI:
- c) number of SCKs requested;
- d) SCK number and result; and
- e) optionally: proprietary information. The content of the proprietary information is outside the scope of the present document.

Upon receipt of the OTAR-key result_ind (containing the same information as the corresponding OTAR-key result_req) from ANF-ISIMM, the individual subscriber home SwMI MM shall verify that the ANF-ISIMM invoke id is correct. Then, the individual subscriber home SwMI MM shall become idle, and the individual subscriber visited SwMI MM shall become idle.

13.5.2.3 Case 3)

Upon receipt of the OTAR-key provide_ind (containing the same information as the corresponding OTAR-key provide_req) from ANF-ISIMM, the individual subscriber visited SwMI MM shall verify that the individual subscriber's registration status in the I-VDB is "registered, migrated". Then, the individual subscriber visited SwMI MM shall assign the SCK to the individual subscriber as defined in ETSI EN 300 392-7 [3], clause 4. Then, the individual subscriber visited SwMI MM shall send the OTAR-key result_req to ANF-ISIMM with the following information:

- a) ANF-ISIMM invoke id: the value shall be the same as in the received OTAR-key provide_ind;
- b) ISSI;
- c) number of SCKs requested;
- d) SCK number and result; and

e) optionally: proprietary information. The content of the proprietary information is outside the scope of the present document.

Upon receipt of the OTAR-key result_ind (containing the same information as the corresponding OTAR-key result_req) from ANF-ISIMM, the individual subscriber home SwMI MM shall verify that the ANF-ISIMM invoke id is correct. Then, the individual subscriber home SwMI MM shall become idle, and the individual subscriber visited SwMI MM shall become idle.

13.5.2.4 Case 4)

Upon receipt of the OTAR-param result_ind (containing the same information as the corresponding OTAR-param result_req) from ANF-ISIMM, the individual subscriber home SwMI MM may save the result. Then, the individual subscriber home SwMI MM shall become idle, and the individual subscriber visited SwMI MM shall become idle.

13.6 Exceptional procedures

13.6.1 General

This clause defines the exceptional procedures that shall be applied if the normal operation of the OTAR service fails. However, in the case of OTAR SCK delivery service, if the assignment of one or more SCKs/SCKXs fail in the AI the rejection shall be reported as part of normal operation, i.e. using the OTAR-key result_req (and the corresponding OTAR-key result_ind) which shall indicate the rejected SCKN(s) of the rejected key(s).

The exceptional procedures as defined in this clause may be overridden by an additional agreement between the SwMI operators (that cover the exceptional situation), see note 1.

- NOTE 1: The contents of the additional agreements and their applicability in different situations are outside the scope of the present document.
- NOTE 2: All exceptional situations arising within one SwMI are outside the scope of the present document. Such exceptional cases are e.g. exceptional situations detected within the SwMI MM if the service cannot be invoked over the ISI, if the service cannot be continued or if there is no inter-TETRA connection permanently or temporarily available to the peer SwMI MM.

Generally, if the OTAR-param result_req and the OTAR-param result_ind or the OTAR-key result_req and the OTAR-key result_ind have been exchanged between the individual subscriber home and the individual subscriber visited SwMI MMs the database updates and the AI actions as defined under normal operation shall be completed. However, if the service fails before the exchange the OTAR-param result_req and the OTAR-param result_ind or the OTAR-key result_req and the OTAR-key result_ind the following shall take place:

- in the case of OTAR SCK generation service the OTAR-param reject_req and the OTAR-param reject_ind shall be exchanged between the home and the individual subscriber visited SwMI MMs, if possible; or
- in the case of OTAR SCK delivery service the OTAR-key reject_req and the OTAR-key reject_ind shall be exchanged between the home and the individual subscriber visited SwMI MMs, if possible; and
- the database updates as defined in clause 13.5 shall be cancelled in the VAC and in the HAC.

The OTAR-param reject_req (and the corresponding OTAR-param reject_ind) shall contain the following information:

- a) ANF-ISIMM invoke id: the value shall be the same as in the OTAR-param demand_req and the OTAR-param demand_req;
- b) ISSI;
- c) OTAR SCK param rejection cause, which shall be one of the following:
 - unknown error: a generic error cause, which shall be used when the other error causes are not applicable;
 - unknown subscriber;
 - unknown SwMI;

- temporary error;
- service not supported, e.g. service not supported for the subscriber, for his fleet;
- assignment fails in the air i/f;
- subscriber not reachable; or
- obsolete OTAR SCK generation service parameters; and
- d) SCK number (SCKN);
- e) Original/Subsequent use of parameters: shall be either "Original use" or "Subsequent use" as applicable;
- f) conditionally: MNI of the individual subscriber, if the Original/Subsequent use of parameters has the value "Subsequent use";
- g) conditionally: MNI of the individual subscriber visited SwMI MM, if the Original/Subsequent use of parameters has the value "Subsequent use"; and
- h) optionally: proprietary information. The content of the proprietary information is outside the scope of the present document.

The OTAR-key reject_req (and the corresponding OTAR-key reject_ind) shall contain the following information:

- a) ANF-ISIMM invoke id: the value shall be the same as in the OTAR-key demand_req and the OTAR-key demand_req or in the OTAR-key provide_req and the OTAR-key provide_req;
- b) ISSI;
- c) OTAR SCK key rejection cause, which shall be one of the following:
 - unknown subscriber;
 - unknown error: a generic error cause, which shall be used when the other error causes are not applicable;
 - unknown SwMI;
 - temporary error;
 - service not supported, e.g. service not supported for the subscriber, for his fleet;
 - subscriber not reachable; or
 - obsolete OTAR SCK key service parameters; and
- d) optionally: proprietary information. The content of the proprietary information is outside the scope of the present document.

Then, the individual subscriber home or visited SwMI MM may re-invoke the service (as defined in cases 1) to 4)) up to two times in order to (try to) complete the service successfully. However, the peer SwMI MM may reject the subsequent requests, e.g. based on its own security policies. If the service is not re-invoked or if the re-invocations are not successful, the related database actions (as defined in clause 13.5) shall be cancelled in HAC and VAC.

13.6.2 Detected by the individual subscriber visited SwMI MM

Upon receipt of the OTAR-param response_ind or the OTAR-key response_ind, if the individual subscriber visited SwMI MM detects an unrecoverable error in the received parameters or if the service fails in the AI, the service may be re-invoked over the ISI. If the possible re-invocation does not result in successful OTAR, the service shall be rejected as defined in clause 13.6.1.

13.6.3 Detected by the individual subscriber home SwMI MM

Upon receipt of the OTAR-param demand_ind and the OTAR-key demand_ind, if the individual subscriber home SwMI MM cannot support the OTAR service or detects an unrecoverable error in the received parameters the individual subscriber home SwMI MM shall reject the service as defined in clause 13.6.1.

Upon receipt of the OTAR-param result_ind or the OTAR-key result_ind, if the individual subscriber home SwMI MM detects an error it shall discard the received primitive. If the individual subscriber home SwMI MM has invoked the OTAR key delivery service, the individual subscriber home SwMI MM may re-invoke the service as defined in clause 13.6.1.

14 Individual subscriber Database Recovery (IDR) service description - stage 1

14.1 Service definition

The IDR service enables the recovery of individual subscriber data in databases between SwMIs.

14.2 Service description

The IDR service as defined in this clause is a mandatory service for SwMI MMs that support ANF-ISIMM.

The IDR service shall enable both of the following across the ISI:

- the SwMI MM to recover the inconsistent individual subscriber information in their databases after a faulty situation:
 - the service shall be invoked after a faulty situation which may be a full or partial system, database or connection close-down (crash). It shall be any faulty situation that have affected directly or indirectly the database services so that the individual subscriber information distributed in the databases in the different SwMIs is not correct;
- the SwMI MM the means to verify (e.g. periodically) that the individual subscriber information is consistent in the SwMI databases across the ISI.

The service is defined between two SwMI MMs in this clause. These two SwMI MMs shall be the invoking SwMI MM and the invoked SwMI MM and they shall carry out the service as a collaborating pair. There shall be as many of these pairs as there are SwMI MMs connected to the invoking SwMI MM, unless it is certain that the recovery is not needed across certain ISI(s). From the IDR service point of view the different collaborating pairs operate independently from each other.

The service shall comprise both of the following:

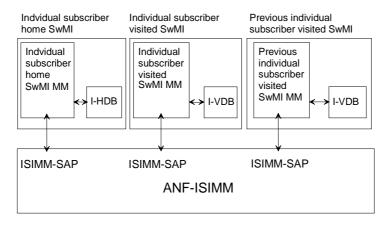
- Home Mobility Management (HMM) recovery: the service recovers the I-HDB, e.g. if it has been affected by a faulty situation. The service also removes the obsolete data related to the individual subscribers from the collocated HAC and G-HDB, if needed;
- Visitor Mobility Management (VMM) recovery: the service recovers the I-VDB, e.g. if it has been affected by a faulty situation. The service also removes the obsolete data related to the individual subscribers from the collocated VAC and G-VDB, if needed.

NOTE: It is possible that the SwMI MM initiates the HMM and the VMM recovery at the same time. This is needed if both the I-VDB and the I-HDB in the SwMI are affected by the faulty situation.

The service shall apply the migration, the restricted migration and the RSI services as defined in the present document with the amendments as defined in this clause.

14.3 Service architecture

Figure 14.1 illustrates the service architecture of the IDR service.



- NOTE 1: The arrows illustrate the information exchange routes of the service.
- NOTE 2: In addition, the following databases may be applicable for the IDR service:
 - the G-VDB and the VAC; and
 - the G-HDB and the HAC.

Figure 14.1: The service architecture of the IDR service

14.4 Normal procedures

14.4.1 Invocation

14.4.1.1 Invocation criteria

The IDR shall be invoked as defined in the following two cases:

- 1) HMM recovery shall be invoked if both of the following are valid:
 - if there is a need to invoke the service, i.e. if either of the following is valid:
 - if there is a risk that the individual subscriber information saved in the I-HDB is not consistent with the I-VDB in another SwMI; or
 - in order to verify (e.g. periodically) that the individual subscriber information in the I-HDB is consistent with the I-VDB in another SwMI; and
 - if the following I-HDB information is available for each individual subscriber:
 - the individual subscriber numbers to be recovered (ISSIs); and
 - the migration profile(s), basic and SS, of the individual subscriber.
- 2) VMM recovery shall be invoked if both of the following are valid:
 - if there is a need to invoke the service, i.e. if either of the following is valid:
 - if there is a risk that the individual subscriber information saved in the I-VDB is not consistent with the I-HDB of the individual subscriber home SwMI; or
 - in order to verify (e.g. periodically) that the individual subscriber information saved in the I-VDB is consistent with the I-HDB of the individual subscriber home SwMI; and

- if the following I-VDB information is available: At least the ITSIs of the visiting individual subscribers and the age stamp information of the original migration or of a newer recorded interaction between the individual subscriber visited SwMI MM and the individual subscriber. Such interaction may be e.g. a periodic registration in the individual subscriber visited SwMI.

As stated before, the IDR service shall be invoked separately between the invoking SwMI MM and every SwMI MMs which share the ISI with the invoking SwMI MM if the above mentioned conditions are met.

14.4.1.2 Invocation of ANF-ISIMM

In case 1) the individual subscriber home SwMI MM shall start the HMM recovery as follows:

- The individual subscriber home SwMI MM shall prepare the I-HDB ready for the HMM recovery. Thus, it shall restore the latest reliable copy of the I-HDB or if such copy is not available the I-HDB records shall be cleared. If the I-HDB records are cleared, they shall be created with the following information: the individual subscriber numbers to be recovered (ISSIs) and the migration profile(s), basic and SS, of the individual subscriber.
- NOTE 1: It is assumed that each I-HDB knows its MNI.
- NOTE 2: As the back-up copies are normally done in certain intervals it is possible that the latest database updates are not included in the back-up copy of the I-HDB. However, the purpose of the IDR service is to correct such inconsistencies as long as the stated required data is available (e.g. the ISSIs).
- It is assumed that the individual subscriber home SwMI MMs saves the age or the time related to the migration in the collocated I-HDB as part of the migration or restricted migration service as defined in clauses 6 and 7, respectively. However, the individual subscriber home SwMI MM may need to invoke the IDR when its capabilities to retrieve the age information has been affected, and thus, it may not be able to derive the correct age of some or all of the recorded migration acts. However, the individual subscriber home SwMI MM shall be able to provide the following information in the case of HMM recovery:
 - if available, the real age of the migration which has been made in the individual subscriber visited SwMI MM; or
 - if the age of the migration is not reliably available in the home SwMI MM, an age that is "old enough": The "old enough" age shall not be less than the real age, but may be more than the real age if the exact age cannot be determined. If the individual subscriber home SwMI MM is not able to determine the real age the special "maximum age" shall be used. In other words, the "maximum age" shall be used if nothing else is available.
- The individual subscriber home SwMI MM shall invoke ANF-ISIMM by issuing the HMM recovery _req as follows, hence referred as case 1):
 - a) ANF-ISIMM invoke id: the home SwMI MM shall allocate a unique value to be used during the invocation and operation of the service;
 - b) recovery type: Individual subscriber, i.e. the recovery recovers individual subscriber data (as opposed to group data);
 - c) MNI of the invoking SwMI: the MNI of the individual subscriber home SwMI MM;
 - d) MNI of the invoked SwMI: the MNI of the individual subscriber visited SwMI MM; and
 - e) optionally: proprietary information. The content of the proprietary information is outside the scope of the present document.

In case 2) the individual subscriber visited SwMI MM shall start the VMM recovery as follows:

- The individual subscriber visited SwMI MM shall prepare the I-VDB ready for the VMM recovery by doing all the following actions:
 - the individual subscriber visited SwMI MM shall restore the latest reliable copy of the I-VDB. The copy shall contain at least the following information of the individual subscribers: the ITSIs of the individual subscriber and the age stamp information of the original migration or of a newer interaction between the SwMI MM and the individual subscriber. Such interaction may be e.g. a periodic registration in the individual subscriber visited SwMI; and
 - the individual subscriber visited SwMI MM shall make the necessary preparations in order to provide the individual subscriber home SwMI MM with the appropriate age stamp for the recorded migrations and restricted migrations. The individual subscriber visited SwMI MM shall be able to provide the individual subscriber home SwMI MM with the correct age of the migration or the restricted migration. The correct age shall be either:
 - the real age of the migration, the restricted migration or, if available, of the last recorded contact within the SwMI, e.g. registration (location update) that is done in the individual subscriber visited SwMI after the migration; or
 - an age that is "old enough": The "old enough" age shall not be less than the real age, but may be more than the real age if the exact age cannot be determined. If the SwMI MM is not able to determine the real age the special "maximum age" shall be used;
 - the age stamp shall not indicate a younger age than the real age as the individual subscriber home SwMI MM uses the age stamp to determine the validity of the virtual migration or restricted migration. I.e. when the individual subscriber visited SwMI MM receives a Migration_ind it shall compare the age stamp of that indication to the age of the recorded migration (or the restricted migration), if any, in the I-HDB;
 - depending on the implementation, the ensuring of the correctness of the age stamp information may be done e.g. in one of the following ways:
 - if absolute time is saved to indicate the age of the actions, that information shall be used as it is recorded; or
 - if relative time is used, it shall be ensured that the needed age difference additions shall be made as applicable to ensure that the age information is either correct or not less than the true age of the actions. Thus, the individual subscriber home SwMI MM shall ensure that the duration of the faulty situation is included in the time information. In addition, the length of the interval for saving the back-up copies may need to be added to the ages, too, if such back-up copy is used and if it is likely that the faulty situation did not start imminently after the back-up copy was saved.
- The individual subscriber visited SwMI MM shall invoke ANF-ISIMM by issuing the VMM recovery_req with the following information:
 - ANF-ISIMM invoke id: the individual subscriber visited SwMI MM shall allocate a unique value to be used during the service instance, i.e. during the invocation and the operation of the service (carrying out one VMM recovery service);
 - b) recovery type: individual subscriber, i.e. the recovery recovers individual subscriber data (opposed to group);
 - c) MNI of the invoking SwMI: the MNI of the individual subscriber visited SwMI MM;
 - d) MNI of the invoked SwMI: the MNI of the individual subscriber home SwMI MM; and
 - e) optionally: proprietary information. The content of the proprietary information is outside the scope of the present document.

14.4.2 Operation (relevant for case 1 and 2 unless otherwise stated)

14.4.2.1 The individual subscriber visited SwMI MM receives the HMM recovery indication

This clause is applicable only for case 1).

Upon receipt of the HMM recovery_ind (containing the same information as the corresponding HMM recovery_req) from the ANF-ISIMM, the individual subscriber visited SwMI MM shall record the ANF-ISIMM invoke id and verify that it can support the HMM recovery. If the support is possible, the individual subscriber visited SwMI MM shall send the HMM recovery_resp to the ANF-ISIMM with the following information:

- a) ANF-ISIMM invoke id: the value shall be the same as in the received HMM recovery_ind;
- b) recovery type: individual subscriber, i.e. the recovery recovers individual subscriber data (opposed to group data);
- c) MNI (individual subscriber home SwMI MM): MNI of the invoking SwMI;
- d) MNI (individual subscriber visited SwMI MM): MNI of the invoked SwMI; and
- e) optionally: proprietary information. The content of the proprietary information is outside the scope of the present document.

Upon receipt of the HMM recovery_conf (containing the same information as the corresponding HMM recovery_resp) from the ANF-ISIMM, the home SwMI MM shall consider the HMM recovery as started, and it shall be ready to recover the virtual service primitives of the HMM recovery as defined in this clause.

14.4.2.2 The individual subscriber home SwMI MM receives the VMM recovery indication

This clause is applicable only for case 2).

Upon receipt of the VMM recovery_ind (containing the same information as the corresponding VMM recovery_req) from the ANF-ISIMM, the individual subscriber home SwMI MM shall record the ANF-ISIMM invoke id and verify that it can support the VMM recovery. The individual subscriber home SwMI MM shall be able to support the VMM recovery if the I-HDB is in a consistent state.

Then, the individual subscriber home SwMI MM shall send the VMM recovery_resp to the ANF-ISIMM with the following information:

- a) ANF-ISIMM invoke id: the value shall be the same as in the received VMM recovery_ind;
- b) recovery type: individual subscriber, i.e. the recovery recovers individual subscriber data (opposed to group data);
- c) MNI (individual subscriber visited SwMI MM): MNI of the invoking SwMI;
- d) MNI (individual subscriber home SwMI MM): MNI of the invoked SwMI; and
- e) optionally: proprietary information. The content of the proprietary information is outside the scope of the present document.

Upon receipt of the VMM recovery_conf (corresponding to the VMM recovery_resp) from the ANF-ISIMM, the individual subscriber visited SwMI MM shall consider the VMM recovery service as started.

14.4.2.3 The virtual migration or restricted migration

The individual subscriber visited SwMI MM shall detect the I-VDB for the first or next migrated individual subscriber that has an I-VDB record. If the registration status is either "registered, migrated" "registered, restricted migration" the individual subscriber visited SwMI MM shall invoke the migration or restricted migration as follows:

- as defined in clause 6.5.1.2 or clause 7.5.1.2, the invocation criteria as defined for the services shall be applicable and the corresponding service invoked as the service invocation was due to the receipt of the LOCATION UPDATE PDU from the individual subscriber. Thus, the fact that the Migration_req is sent due to the IDR does not change the invocation criteria between the Migration or the Restricted migration services;
- the individual subscriber visited SwMI MM shall send the Migration_req as defined in clause 6.5.1.2 or clause 7.5.1.2, with the following exceptions:
 - ANF-ISIMM invoke id: the value shall be the same as in the received HMM recovery demand_ind;
 - "Migration type" information shall be:
 - migration, if the migration service has been invoked; or
 - restricted migration, if the restricted migration service has been invoked;

NOTE 1: The migration type does not indicate call restoration as the possible call has either been re-routed to the individual subscriber visited SwMI or cleared based on the original migration invocation.

- "Age stamp" information shall be present and indicate the age of the migration or the last recorded contact with the SwMI MM;
- "Call restoration support" information shall be omitted; and
- "Recovery" information shall be present to indicate that the Migration_req is sent as part of the recovery service.

Then, the operation shall take place in the case of migration as defined in clause 6 and in the case of restricted migration as defined in clause 7 except that:

- if exchanged, the SS-migration profiles shall be exchanged before the Migration_resp; and
- the conditional "Recovery" information shall be added to all exchanged primitives. The "Recovery" information shall indicate that the service is part of the recovery service.

NOTE 2: In the case of lack of resources, the SwMI MM may give a lower priority to the actions related to the IDR service than to other services, e.g. to the normal (non-recovery related) migration service.

14.4.2.4 The virtual RSI

If applicable, i.e. if the invocation criteria as defined for the RSI in the present document is met, the invocation and the operation of the RSI service shall take place as defined in the present document except that:

- ANF-ISIMM invoke id: the value shall be the same as in the sent HMM recovery demand req;
- "Recovery" information shall be added to the exchanged primitives. The "Recovery" information shall indicate that the service is part of the recovery service; and
- age stamp shall indicate the age as received in the Migration_ind or if the sending of the Remove subs_req has been delayed for any reason, the delay shall be added to the value of the age stamp;

NOTE: If the invocation of the RSI in the case of IDR implies that virtual migration requested by the individual subscriber visited SwMI MM has been accepted (and not rejected due to an old age stamp) by the individual subscriber home SwMI MM.

14.4.2.5 The iteration

Upon completion of the virtual RSI service, i.e. the RSI due to the recovery service, or if the virtual RSI is not invoked, upon completion of the virtual migration or the virtual restricted migration, the individual subscriber visited SwMI MM shall continue the execution of the recovery service. Thus, the individual subscriber visited SwMI MM shall detect the information of the next individual subscriber as described in clause 14.4.2.2 and continue as defined in that clause.

Upon completion of the virtual migration or restricted migration, the virtual RSI shall be invoked, if applicable.

Then, the individual subscriber visited SwMI MM shall continue the iteration as defined in this clause until the I-VDB is scanned through, i.e. when the virtual migration or virtual restricted migration and the virtual RSI, if applicable, is carried out for all the individual subscribers that are recorded as migrated in the SwMI MM.

During the recoveries, the SwMI MMs may control the pace in which the recovery related messages are sent by delaying the sending of the primitives, so that the recovery does not disturb any non-recovery related services. However, if such delays take place, the SwMI MM shall add the delay to value of the age stamp.

14.4.2.6 The completion of the IDR

14.4.2.6.1 VMM recovery

In case 2), when the records in the I-VDB have been scanned through the individual subscriber visited SwMI MM shall send the VMM recovery completed_req to ANF-ISIMM with the following information:

- a) ANF-ISIMM invoke id: the value shall be the same as in the send VMM recovery_req;
- b) recovery type: individual subscriber, i.e. the recovery recovers individual subscriber data (opposed to group data);
- c) MNI (individual subscriber visited SwMI MM): MNI of the invoking SwMI;
- d) MNI (individual subscriber home SwMI MM): MNI of the invoked SwMI; and
- e) optionally: proprietary information. The content of the proprietary information is outside the scope of the present document.

Then, the individual subscriber visited SwMI MM shall become idle.

Upon receipt of the VMM recovery completed_ind (containing the same information as the corresponding VMM recovery completed_req), the individual subscriber home SwMI MM shall become idle.

14.4.2.6.2 HMM recovery

In case 1), when the records in the I-VDB have been scanned through the following shall take place:

The individual subscriber visited SwMI MM shall send the HMM recovery completed_req to ANF-ISIMM with the following information:

- a) ANF-ISIMM invoke id: the value shall be the same as in the received HMM recovery demand_ind;
- b) recovery type: individual subscriber, i.e. the recovery recovers individual subscriber data (opposed to group data);
- c) MNI (individual subscriber home SwMI MM): MNI of the invoking SwMI;
- d) MNI (individual subscriber visited SwMI MM): MNI of the invoked SwMI; and
- e) optionally: proprietary information. The content of the proprietary information is outside the scope of the present document.

Then, the individual subscriber home SwMI MM shall become idle.

Upon receipt of the HMM recovery completed_ind (containing the same information as the corresponding HMM recovery completed_req), the home SwMI MM shall become idle.

14.5 Exceptional procedures

This clause defines the exceptional procedures that shall be applied if the normal operation of the IDR service fails. The exceptional procedures as defined for the migration, restricted migration and RSI services are applicable for the IDR service when these services are invoked as part of the IDR service.

The exceptional procedures as defined in this clause may be overridden by an additional agreement between the SwMI operators (that cover the exceptional situation), see note 1.

- NOTE 1: The contents of the additional agreements and their applicability in different situations are outside the scope of the present document.
- NOTE 2: All exceptional situations arising within one SwMI are outside the scope of the present document. Such exceptional cases are e.g. exceptional situations detected within the SwMI MM if the service cannot be invoked over the ISI, if the service cannot be continued or if there is no inter-TETRA connection permanently or temporarily available to the peer SwMI MM, etc.

Upon receipt of the HMM recovery_ind, the individual subscriber visited SwMI MM shall reject the HMM recovery if its own I-VDB is not in a consistent state, i.e. if it considers that the contents of its I-VDB cannot be trusted. In addition, the HMM recovery may need to be rejected for other reasons, e.g. unknown SwMI.

If the individual subscriber visited SwMI MM rejects the HMM recovery it shall send the HMM recovery reject_req to ANF-ISIMM with the following information:

- a) ANF-ISIMM invoke id: the value shall be the same as in the received HMM recovery demand_ind;
- b) recovery type: recovery type: individual subscriber, i.e. the recovery recovers individual subscriber data (opposed to group data);
- c) MNI (individual subscriber home SwMI MM): MNI of the invoking SwMI;
- d) MNI (individual subscriber visited SwMI MM): MNI of the invoked SwMI;
- e) recovery rejection cause, which shall be one of the following:
 - unknown error: a generic error cause, which shall be used when the other error causes are not applicable;
 - unknown SwMI; or
 - temporary error; and
- f) optionally: proprietary information. The content of the proprietary information is outside the scope of the present document.

Upon receipt of the VMM recovery_ind, the individual subscriber home SwMI MM shall reject the VMM recovery if its own I-HDB is not in a consistent state, i.e. if it considers that the contents of its I-HDB cannot be trusted. In addition, the VMM recovery may need to be rejected for other reasons, e.g. unknown SwMI.

If the individual subscriber visited SwMI MM rejects the VMM recovery it shall send the VMM recovery reject_req to ANF-ISIMM with the following information:

- ANF-ISIMM invoke id: the value shall be the same as in the received VMM recovery demand_ind;
- b) recovery type: recovery type: Individual subscriber, i.e. the recovery recovers individual subscriber data (opposed to group data);
- c) MNI (individual subscriber visited SwMI MM): MNI of the invoking SwMI;
- d) MNI (individual subscriber home SwMI MM): MNI of the invoked SwMI;
- e) recovery rejection cause, which shall be one of the following:
 - unknown error: a generic error cause, which shall be used when the other error causes are not applicable;
 - unknown SwMI; or

- temporary error; and
- f) optionally: proprietary information. The content of the proprietary information is outside the scope of the present document.

If the HMM or VMM recovery rejection cause is "unknown SwMI" the home SwMI MM may re-invoke the service up to two times in order to (try to) complete the service successfully. However, if the recovery rejection cause is "temporary error" the individual subscriber visited SwMI MM shall invoke the VMM recovery service to recover its I-VDB, and thus, the individual subscriber home SwMI MM shall not re-invoke the HMM recovery service against the individual subscriber visited SwMI MM.

15 Group attachment service description - stage 1

15.1 Service definition

The group attachment service as defined in this clause extends the AI group attachment service, see note 1, across the ISI. The service provides the ability to attach to a group which does not belong to the SwMI where the subscriber is currently present by identifying the attached group by its GTSI. Consequently, the service supports the extension of the group calls across the ISI and the subscribers' participation in these calls.

NOTE 1: The term AI group attachment service refers to the attachment/detachment of group identities service and the subservice enabling the group attachment and detachment within the registration service as defined in ETSI EN 300 392-2 [1], clause 15, when these services are used to attach the individual subscriber to the group. The ANF-ISIMM services related to these AI services when they are used to detach the individual subscriber from the group are defined in clause 16.

NOTE 2: The group call is defined in ETSI EN 300 392-3-13 [10].

The group attachment service is supported between the SwMI MM in which the individual subscriber is located and group home SwMI MM.

15.2 Service description

The group attachment service is a conditional service for SwMI MMs. It may be supported by a SwMI MM if the collocated SwMI CC supports Additional Network Feature - Inter-System Interface Group Call (ANF-ISIGC). If supported, the group attachment service shall be as defined in this clause.

The group attachment service enables the subscriber's attachment to the group across the ISI as follows:

• from the group visited SwMI MM to the group home SwMI MM: The group visited SwMI MM may invoke the service across the ISI in order to attach a subscriber to the group, see note 1;

NOTE 1: This implies that the individual subscriber has requested the group attachment in the AI.

- the group attachment may be the first or a subsequent group attachment:
 - the first group attachment is applicable if no individual subscribers are attached to the group in the group visited SwMI prior to the requested group attachment; and
 - the subsequent group attachment is applicable if one or more individual subscribers are attached to the group in the group visited SwMI, but the group attachment will be indicated to the group home SwMI. The service is used e.g. to indicate to the group home SwMI MM that an important member of the group is attached to the group;
- from the group home SwMI MM to the group visited SwMI MM: The group home SwMI MM may invoke the service across the ISI in order to attach an individual subscriber to the group. The group attachment may be the first or a subsequent group attachment.

NOTE 2: The group home SwMI MM knows the current location of an individual subscriber if the individual subscriber home SwMI MM and the group home SwMI MM are collocated and so can invoke group attachment across the ISI for those. How the group home SwMI MM may know the current location of individual subscribers belonging to other SwMIs is outside the scope of the present document.

As part of the group attachment service, the group visited SwMI MM shall create the basic migration profile of the group. In addition, if a supplementary service is supported for the group in the group visited SwMI the corresponding SS-migration profile may or shall be created for the group, see ETSI EN/ETS 300 392-12 [2]. The migration profile(s) are either created from the predefined profile(s) in the group visited SwMI or their contents are exchanged across the ISI. The migration profile(s) shall be created when the first subscriber is successfully attached to the group in the visited SwMI and they are used until the last subscriber is detached from the group in the group visited SwMI.

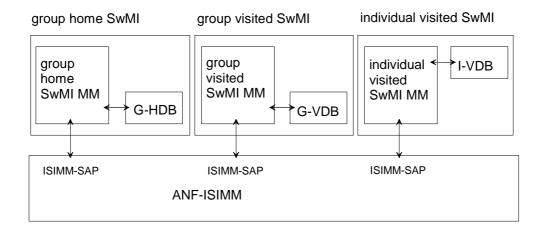
NOTE 3: The definition of the pre-defined profiles is outside the scope of the present document.

Upon completion of the group attachment service, the following shall take place when the group call is invoked:

- the group home SwMI CC shall extend the group call across the ISI to the group visited SwMIs in which the group is attached to one or more individual subscribers; and
- the group visited SwMI CC shall establish the group call to the individual subscribers that are attached to the group in that group visited SwMI.

15.3 Service architecture

Figure 15.1 illustrates the service architecture of the group attachment service.



NOTE: The arrows illustrate the information exchange routes of the service.

Figure 15.1: The service architecture of the group attachment service

15.4 Normal procedures

15.4.1 Invocation

15.4.1.1 Invocation criteria

ANF-ISIMM shall be invoked if any of the following takes place:

- An individual subscriber has invoked the group attachment service as defined in ETSI EN 300 392-2 [1], clause 15 and the group home SwMI is not equal to the current location of the individual subscriber; and
 - the individual subscriber is the first subscriber in this SwMI which has attached the group; or

- the group migration profile has indicated that important user group attachments shall be sent to the group home SwMI and this individual subscriber is an important user; or
- the group migration profile has indicated that every attachment shall be sent to the group home SwMI.
- NOTE 1: The AI group attachment invocation is identified in the group visited SwMI MM by the receipt of the U-ATTACH/DETACH GROUP IDENTITY PDU or of the U-LOCATION UPDATE DEMAND if either of them contains the following information:
 - "Group identity attach/detach mode" is "Attachment";
 - "Group identity uplink" contains "Group identity attach/detach type identifier" as "Attachment" and both "GSSI" and "Address Extension" which specify the group to be attached;
 - in the case of U-LOCATION UPDATE DEMAND PDU the information shall be included in the "Group identity location demand" element.
- The group home SwMI MM has invoked the group attachment service in order to attach an individual subscriber registered in the group visited SwMI to the group in a group visited SwMI.
- NOTE 2: Group home SwMI may invoke group attachment across ISI for its own individual subscribers. The migration or restricted migration service as defined in clauses 6 and 7, respectively, have previously been invoked and completed for the individual subscriber in the group visited SwMI.

 Invocation of group attachment of other subscribers is outside the scope of the present document.

Upon initiation of the group attachment service, the following cases are identified and the related actions are defined in this clause:

- 1) A request for group attachment has been initiated in a group visited SwMI MM, and according to the G-VDB the group is not previously attached to any subscriber in the group visited SwMI MM.
- 2) A request for group attachment has been initiated in a group visited SwMI MM, and according to the G-VDB the group is previously attached to at least one other subscriber in the group visited SwMI MM but the group's profile indicates that every group attachment shall be sent to the group home SwMI MM.
- 3) A request for group attachment has been initiated in a group visited SwMI MM, and according to the G-VDB the group is previously attached to at least one other subscriber in the group visited SwMI MM, but the migration profile of the group or of the individual subscriber indicates that the individual subscriber is an important member of the group.
- 4) A request for group attachment has been initiated in a group visited SwMI MM, according to the G-VDB the group is previously attached to at least one other individual subscriber in the group visited SwMI MM, but neither migration profile of the group nor of the individual subscriber indicates that the subscriber is allowed to attach to the group.
- A request for group attachment has been initiated in the group home SwMI MM for a migrated subscriber and the group's G-HDB information indicates that the group is not attached to any subscriber in the group visited SwMI in which the individual subscriber is migrated.
- 6) A request for group attachment has been initiated in the group home SwMI MM for a migrated subscriber and the group's G-HDB information indicates that the group is attached to at least one other individual in the group visited SwMI in which the individual subscriber is migrated.

If the group attachment service is supported by the SwMI MM, the support of cases 1) to 4) is mandatory; the support of cases 5) and 6) is optional. However, if supported both cases 5) and 6) shall be supported (and not only either one).

NOTE 3: Cases 5) and 6) are applicable, when the individual subscriber visited SwMI and the group home SwMI are not collocated.

15.4.1.2 Invocation of ANF-ISIMM

15.4.1.2.1 Case 1)

In case 1) if the group attachment invocation criteria is met, the group visited SwMI MM shall invoke ANF-ISIMM by issuing the Group attachment_req. The primitive shall contain the following information:

- a) ANF-ISIMM invoke id: the group visited SwMI MM shall allocate a unique value to be used during the service instance, i.e. during the invocation and operation of the service (serving one group attachment act);
- b) GSSI of the group;
- c) following conditional element(s) present information element shall be "Present" and indicate that the MNI of the group and the MNI of the group visited SwMI MM follow this information in the primitive;
- NOTE 1: The qualifier conditional in the information name refers to the definition of a conditional information as defined for the static descriptions of the primitive (and not to the dynamic descriptions as defined here).
- d) conditionally: MNI of the group;
- e) conditionally: MNI of the group visited SwMI MM: shall be used to indicate the group visited SwMI MM;
- f) First/Subsequent group attachment, which shall be "First group attachment";
- g) Home/Visited SwMI MM initiated, which shall be "Visited SwMI MM initiated";
- h) profile exchange support, which shall be either:
 - supported, if the group visited SwMI MM supports the exchange of basic and SS-migration profiles for the group, i.e. if the group home SwMI may send them to the group visited SwMI MM to be used for the group while it is attached in the group visited SwMI; or
 - not supported, if the group visited SwMI MM does not support the exchange of the migration profile(s) for the group;
- i) subscriber information in group profile support, which shall be either:
 - supported: shall indicate that the group visited SwMI MM supports the inclusion of "Subscriber information" element(s) in the group's basic migration profile; or
 - not supported: shall indicate that the group visited SwMI MM does not support the inclusion of "Subscriber information" element(s) in the group's basic migration profile;
- j) ISSI of the individual subscriber to be attached to the group and the following conditional element(s) present information element shall be set to "Present", if the MNI of the individual subscriber is also present, otherwise it shall be set to "Not present";
- k) following conditional element(s) present information element shall be "Present" and indicate that the supported "Pre-defined profile set reference(s)" information follows this information in the primitive;
- l) conditionally: pre-defined profile set reference(s), supported sets, The information shall contain the references of the pre-defined migration profile sets which may be used for the group in the group visited SwMI. The information shall be a set of one to sixteen pre-defined profile reference sets. Each Profile reference set shall refer to a number from one to sixteen. One profile reference set shall refer to the pre-defined migration profile(s) of which the contents are known to the group home and to the group visited SwMI MMs. Each reference set shall correspond to a basic and possibly to one or more SS-migration profiles. One reference set shall contain all the profile information needed for the creation of the migration profile(s) for the group in the group visited SwMI MM;
- NOTE 2: The term temporary migration profile, basic or SS-migration, is used for the profile which the group visited SwMI MM sends to the group home SwMI MM.
- m) following conditional element(s) present information element shall be "Not present" and indicate that the acceptable "Pre-defined profile set reference(s)" information does not follow this information in the primitive;
- n) recovery: the value shall be "No recovery";

- o) conditionally: age stamp, shall be included if the age of the recorded group attachment request is greater than zero, i.e. if the Group attachment_req is not sent immediately upon initiation of the group attachment in the group visited SwMI MM. If included, the age stamp shall indicate in seconds the time that has elapsed since the group visited SwMI MM received the AI group attachment service request or since it originally invoked the group attachment across the ISI (if this service invocation is a re-invocation, e.g. due to a temporary error);
- p) optionally: the length of the PISN number of the group visited SwMI MM. If included, the group home SwMI MM shall save and use the PISN number for addressing purposes over the ISI to cater for the group; and
- NOTE 3: The PISN number may be used to indicate the preferred gateway if the group visited SwMI MM has several E1 based ISI gateways with different numbers. The different gateways may be used e.g. to traffic load purposes or to optimize distances in the case of wide area SwMI.
- q) optionally: proprietary information. The content of the proprietary information is outside the scope of the present document.

15.4.1.2.2 Cases 2) to 4)

In cases 2) to 4) if the group attachment invocation criteria is met, the group visited SwMI MM shall invoke ANF-ISIMM by issuing the Group attachment_req. The primitive shall contain the following information:

- a) ANF-ISIMM invoke id: the group visited SwMI MM shall allocate a unique value to be used during the service instance;
- b) GSSI of the group;
- c) following conditional element(s) present information element shall be "Present" and indicate that the MNI of the group and the MNI of the group visited SwMI MM follow this information in the primitive;
- d) MNI of the group;
- e) MNI of the group visited SwMI MM: shall be used to indicate the group visited SwMI MM;
- f) First/Subsequent group attachment, which shall be "Subsequent group attachment";
- g) Home/Visited SwMI MM initiated, which shall be "Visited SwMI MM initiated";
- h) profile exchange support: "Not supported";
- i) subscriber information in group profile support: "Not supported";
- j) ISSI of the individual subscriber to be attached to the group and the following conditional element(s) present information element shall be set to "Present", if the MNI of the individual subscriber is also present, otherwise it shall be set to "Not present";
- k) following conditional element(s) present information element shall be "Not present" and indicate that the preferred "Pre-defined profile set reference(s)" information does not follow this information in the primitive (as the migration profile(s) of the group have already been created);
- following conditional element(s) present information element shall be "Not present" and indicate that the
 acceptable "Pre-defined profile set reference(s)" information does not follow this information in the primitive
 (as the migration profile(s) of the group have already been created);
- m) recovery: the value shall be "No recovery";
- n) conditionally: age stamp, shall be included if the age of the recorded group attachment request is greater than zero, i.e. if the Group attachment_req is not sent immediately upon initiation of the group attachment in the group visited SwMI MM. If included, the age stamp shall indicate in seconds the time that has elapsed since the group visited SwMI MM received the AI group attachment service request or since it originally invoked the group attachment across the ISI (if this service invocation is a re-invocation, e.g. due to a temporary error);
- o) optionally: proprietary information. The content of the proprietary information is outside the scope of the present document.

15.4.1.2.3 Case 5)

In case 5) if the group attachment invocation criteria is met, the group home SwMI MM shall invoke ANF-ISIMM either:

- by issuing the Group attachment_req if the pre-defined migration profile(s) shall be used for the group in the group visited SwMI. The Group attachment_req shall contain the following information:
 - a) ANF-ISIMM invoke id: the group home SwMI MM shall allocate a unique value to be used during the service instance:
 - b) GSSI of the group;
 - c) following conditional element(s) present information element shall be "Present" and indicate that the MNI of the group and the MNI of the group visited SwMI MM follow this information in the primitive;
 - d) MNI of the group;
 - e) optionally: Linking information:
 - linked, if the group is a linked group and the group home SwMI is not the linking controlling SwMI; or
 - not linked, if the group is not a linked group or the group home SwMI is the linking controlling SwMI. If omitted the Linking information value is 'not linked';
 - f) conditional: GSSI (linking controlling group): the GSSI of the linking controlling group;
 - g) conditional: MNI (linking controlling group): the MNI of the linking controlling group;
 - h) MNI of the group visited SwMI MM: shall be used to indicate the group visited SwMI MM;
 - i) First/Subsequent group attachment, which shall be "First group attachment";
 - i) Home/Visited SwMI MM initiated, which shall be "Home SwMI MM initiated";
 - k) profile exchange support, which shall be either:
 - supported, if the group visited SwMI MM supports the exchange of basic and SS-migration profiles for the group, i.e. if the group home SwMI may send them to the group visited SwMI MM to be used for the group while it is attached in the group visited SwMI; or
 - not supported, if the group visited SwMI MM does not support the exchange of the migration profile(s) for the group;
 - l) subscriber information in group profile support, which shall be either:
 - supported: shall indicate that the group visited SwMI MM supports the inclusion of "Subscriber information" element(s) in the group's basic migration profile; or
 - not supported: shall indicate that the group visited SwMI MM does not support the inclusion of "Subscriber information" element(s) in the group's basic migration profile;
 - m) ISSI of the individual subscriber to be attached to the group and the following conditional element(s) present information element shall be set to "Present", if the MNI of the individual subscriber is also present, otherwise it shall be set to "Not present";
 - n) following conditional element(s) present information element shall be "Present" and indicate that the preferred "Pre-defined profile set reference(s)" information follows this information in the primitive;

- o) pre-defined profile set reference, preferred set: the information shall contain the reference of the preferred pre-defined migration profile set which shall be used for the group in the group visited SwMI MM, if supported. The information shall refer to a number from one to sixteen. The profile reference set shall refer to the pre-defined migration profile(s) of which the contents are known to the group home and to the group visited SwMI MMs. The reference set shall correspond to a basic and possibly to one or more SS-migration profiles. The reference set shall contain all the profile information needed for the creation of the migration profile(s) for the group in the group visited SwMI MM;
- p) following conditional element(s) present information element shall be "Present" and indicate that the acceptable "Pre-defined profile set reference(s)" follow this information in the primitive;
- q) pre-defined profile set reference(s), acceptable sets: the information shall contain the references of the acceptable pre-defined migration profile sets which may be used for the group in the group visited SwMI. The information shall be a set of one to sixteen pre-defined profile reference sets. Each Profile reference set shall refer to a number from one to sixteen. One profile reference set shall refer to the pre-defined migration profile(s) of which the contents are known to the group home and to the visited group SwMI MMs. Each reference set shall correspond to a basic and possibly to one or more SS-migration profiles. One reference set shall contain all the profile information needed for the creation of the migration profile(s) for the group in the group visited SwMI MM;
- r) recovery: the value shall be "No recovery";
- s) conditionally: age stamp, shall be included if the age of the recorded group attachment request is greater than zero, i.e. if the Group attachment_req is not sent immediately upon initiation of the group attachment in the group home SwMI MM; and
- t) optionally: proprietary information. The content of the proprietary information is outside the scope of the present document; or
- by issuing the Profile update_req if the group home SwMI wishes to send the migration profile(s) to be used for the group in the group visited SwMI to the group visited SwMI MM. The Profile update_req shall contain the following information:
- NOTE 1: The term original migration profile, basic or SS-migration, is used for the profile which the group home SwMI MM sends to the group visited SwMI MM.
 - ANF-ISIMM invoke id: the group home SwMI MM shall allocate a unique value to be used during the service instance;
 - b) GSSI;
 - following conditional element(s) present information element shall be "Present" and indicate that the
 MNI of the group and the MNI of the group visited SwMI MM follow this information in the primitive;
 - d) MNI of the group, shall indicate the MNI of the group to the group visited SwMI;
 - e) MNI of the group visited SwMI MM: shall be used to indicate the group visited SwMI MM;
 - f) profile type: the value shall be "Group";
 - g) group basic migration profile (original): the original basic migration profile shall indicate the basic service profile that the group home SwMI MM requests to be used for the group in the group visited SwMI. The profile shall contain the following information:
 - profile status, shall be "Profile Replacement";
 - point-to-multipoint service, shall be:
 - o supported; or
 - not supported;
 - point-to-multipoint acknowledged service, shall be:
 - supported; or

		120 E10110 100 002 0 10 VIIIII (2024 0
	0	not supported;
•	poin	nt-to-multipoint broadcast service, shall be:
	0	supported; or
	0	not supported;
•	spee	ech service, shall be either:
	0	one or more of the supported services; or
	0	not supported;
•	circ	uit mode unprotected data service, shall be either of the following:
	0	supported; or
	0	not supported;
•	circ	uit mode protected (low) data service, shall be either of the following:
	0	supported; or
	0	not supported;
•	circ	uit mode protected (high) data service, shall be either of the following:
	0	supported; or
	0	not supported;
•	inte	rleaving depth, shall be as follows:
	0	no interleaving:
		- supported; or
		- not supported;
	0	short interleaving depth = 1 shall be either of the following:
		- supported; or
		- not supported;
	0	medium interleaving depth = 4 shall be either of the following:
		- supported; or
		- not supported;
	0	long interleaving depth = 8 shall be either of the following:
		- supported; or
		- not supported;
•	IP se	ervice shall be either:
	0	supported; or

following:

not supported;

AI encryption state list, shall specify all the AI encryption states that the group may support (i.e. is able to and allowed to support) in the group visited SwMI. The possible supported states are the

- 2; and
- o 3;
- the values are defined in ETSI EN 300 392-7 [3], clause 6.2 as security class and they indicate e.g. the type of the supported encryption keys for the group, if any. In addition, the values 2 and 3 shall imply that the AI encryption is supported for the following group services: circuit mode speech and data services, SDS and IP service;
- end-to-end encryption service, shall be either:
 - supported; or
 - o not supported;
- the value supported shall mean that the end-to-end encryption may be used. The end-to-end encryption is applicable for the circuit mode speech and data services. The use of the end-to-end encryption shall be determined on the invocation of each service, when a call is invoked;
- group attachment/detachment, shall be one of the following:
 - first group attachment and last group detachment;
 - o important user group attachment shall be sent to group home SwMI; or
 - every group attachment shall be sent to group home SwMI;
- number of SS-information: shall be a value from 0 to 32 and indicate the number of following SS-information elements:
- conditionally: SS-information, element shall be present as many times as indicated by the "Number of SS-information" element. One information element shall define one supplementary service. The information element shall contain the following two sub-elements:
 - SS-type: shall identify a TETRA supplementary service, see clause 37.3.84;
 - SS-status: shall indicate if the supplementary service indicated in the first sub-element is supported or not for the group, and if supported whether the original SS-migration profile will be sent to the group visited SwMI MM. The element shall have one of the following:
 - not supported: shall indicate that the supplementary service is not supported;
 - supported, with original SS-migration profile: shall indicate that the supplementary service is supported with the corresponding original SS-migration profile (i.e. the original SS-migration profile will be sent in the following SS-profile update_req); or
 - supported, without original SS-migration profile: without original SS-migration profile: shall indicate that the supplementary service is supported without the corresponding original SS-migration profile;
- default SS-information, shall be one of the following:
 - o shall not be supported: shall indicate that the TETRA supplementary services that are not listed in the SS-information elements shall not be supported for the group; or
 - o shall be supported: shall indicate that the TETRA supplementary services that are not listed in the SS-information elements may be supported for the group;
- optionally: SDS profile. If included, shall be used to indicate "Supported" or "Not supported" for each of the following SDS sub-elements:
 - pre-defined short message;
 - user defined short message;
 - user defined Data 1;

0	user defined Data 2;
0	user defined Data 3; and
0	user defined Data 4;
opt	tionally: maximum number of timeslots, shall be one of the following:
0	up to one slot;
0	up to two slots;
0	up to three slots; or
0	up to four slots;
opt	cionally: call time-out timer (T310), shall be one of the following:
0	30 seconds;
0	45 seconds;
0	60 seconds;
0	2 minutes;
0	3 minutes;
0	4 minutes;
0	5 minutes;
0	6 minutes;
0	8 minutes;
0	10 minutes;
0	12 minutes;
0	15 minutes;
0	20 minutes; or
0	30 minutes;
opt	tionally: call time-out set-up phase timer (T301), shall be one of the following:
0	1 second;
0	2 seconds;
0	5 seconds;
0	10 seconds;
0	20 seconds;
0	30 seconds; or
0	60 seconds;
	tionally: group priority, if included, shall indicate an internally defined priority to be used within group visited SwMI. It shall be used in the call set up in addition to the call priority element:
0	no priority;
0	low priority;

- o normal priority;
- o high priority; or
- emergency priority;

NOTE 2: This priority is not related to the AI call priority.

- optionally: subscriber information, the information element may be repeated. One information element shall specify the relationship between the group and the indicated individual subscriber. One information element shall contain the following sub-elements:
 - ISSI of the individual subscriber and the following conditional element(s) present information element shall be set to "Present", if the MNI of the individual subscriber is also present, otherwise it shall be set to "Not present";
 - subscriber status, shall indicate one of the following:
 - not important subscriber; or
 - important subscriber;
 - o class of usage: shall have a value from 0 to 7, see ETSI EN 300 392-2 [1], clause 16.10.6; and
 - optionally: proprietary information. The content of the proprietary information is outside the scope of the present document;
- optionally: any type 3 elements as defined in the present document;
- h) SS-profile update indicator, which shall be one of the following:
 - SS-profile update_req not applicable: The sending of the original SS-migration profiles to the group visited SwMI MM is not applicable for the group; or
 - SS-profile update_req sent after the Group attachment_resp: The original SS-migration profile(s) are exchanged after the Group attachment_resp is issued;
- i) recovery: the value shall be "No recovery"; and
- j) optionally: proprietary information. The content of the proprietary information is outside the scope of the present document.
- The SS-profile update indicator shall indicate if the group home SwMI MM sends the original SS-migration profiles to the group visited SwMI MM or not. The sending of a particular original SS-migration profile is mandatory if the two following conditions are met:
 - if the SS-migration profile is required in the group visited SwMI for a group that is attached in the group visited SwMI MM according to the corresponding supplementary service sub-part(s) of ETSI EN/ETS 300 392-12 [2]; and
 - if the support of the corresponding supplementary service is requested for the group in the group visited SwMI as part of the basic migration profile in the Profile update_req.

15.4.1.2.4 Case 6)

In case 6) if the group attachment invocation criteria is met, the group home SwMI MM shall invoke ANF-ISIMM by issuing the Group attachment_req. The primitive shall contain the following information:

- a) ANF-ISIMM invoke id: the group home SwMI MM shall allocate a unique value to be used during the service instance:
- b) GSSI of the group;
- c) following conditional element(s) present information element shall be "Present" and indicate that the MNI of the group and the MNI of the group visited SwMI MM follow this information in the primitive;

- d) MNI of the group;
- e) MNI of the group visited SwMI MM: shall be used to indicate the group visited SwMI;
- f) First/Subsequent group attachment, which shall be "Subsequent group attachment";
- g) Home/Visited SwMI MM initiated, which shall be "Home SwMI MM initiated";
- h) profile exchange support: "Not supported";
- i) subscriber information in group profile support: "Not supported";
- j) ISSI of the individual subscriber to be attached to the group and the following conditional element(s) present information element shall be set to "Present", if the MNI of the individual subscriber is also present, otherwise it shall be set to "Not present";
- k) following conditional element(s) present information element shall be "Not present" and indicate that the preferred "Pre-defined profile set reference(s)" information does not follow this information in the primitive (as the migration profile(s) of the group have already been created);
- following conditional element(s) present information element shall be "Not present" and indicate that the
 acceptable "Pre-defined profile set reference(s)" information does not follow this information in the primitive
 (as the migration profile(s) of the group have already been created);
- m) recovery: the value shall be "No recovery";
- n) conditionally: age stamp, shall be included if the age of the recorded group attachment request is greater than zero, i.e. if the Group attachment_req is not sent immediately upon initiation of the group attachment in the group visited SwMI MM. If included, the age stamp shall indicate in seconds the time that has elapsed since the group visited SwMI MM received the AI group attachment service request or since it originally invoked the group attachment across the ISI (if this service invocation is a re-invocation, e.g. due to a temporary error); and
- o) optionally: proprietary information. The content of the proprietary information is outside the scope of the present document.

15.4.2 Operation

15.4.2.1 Case 1)

15.4.2.1.1 General

Upon receipt of the Group attachment_ind (containing the same information as the corresponding Group attachment_req) from the ANF-ISIMM, the group home SwMI MM shall validate the group attachment. The group attachment may be rejected if e.g. it is not allowed for the individual subscriber or the Group attachment_ind is received from another SwMI compared to where the latest migration information has been received from or if the age stamp is included in the Group attachment_ind and if it indicates an older age than the age of the individual subscriber's recorded detachment from the same group, if such recording exists in the G-HDB.

If the group home SwMI MM does not reject the group attachment the group home SwMI MM shall continue the operation of the group attachment service according to one of the following ways:

- by using the pre-defined profile(s). In this case, the operation continues as defined in clause 15.4.2.1.2;
- by exchanging the basic migration profile with the group visited SwMI MM. In this case, the operation continues as defined in clause 15.4.2.1.3;
- by exchanging the basic migration and the SS-migration profile(s) with the group visited SwMI MM. In this case, the operation continues as defined in clause 15.4.2.1.3.

15.4.2.1.2 Group attachment with pre-defined migration profile(s)

15.4.2.1.2.1 Updates to G-HDB

The group home SwMI MM shall create a G-HDB record for the group with the following information:

- the MNI of the group visited SwMI MM in which the group has been attached;
- the age information of the group attachment request so that the group home SwMI MM is able to determine the age of the recorded group attachment at any time. If the age stamp was not included in the Group attachment_ind the current age shall be considered as zero; and
- if included, the PISN number of the group visited SwMI MM. The PISN number shall be used for all ISI connections that are established for the group to the group visited SwMI.

In addition, the group home SwMI MM may save in the G-HDB record of the group the following information:

• the indication that the pre-defined migration profile(s) are used for the group.

The age of the recorded group attachment may be saved e.g. by updating the current real time or by using a relative time from which the group home SwMI MM shall be able to derive the elapsed time. The group home SwMI MM shall save the information in order to compare competing group attachment and group detachment (group detachment is defined in clause 16) requests, if needed. This may take place e.g. if the group home SwMI MM receives one Group attachment_ind and one Group detachment_ind for one group from the group visited SwMI MM; if so, the one with the newer age stamp shall be accepted, the other one shall be rejected.

15.4.2.1.2.2 Attach linked group

If the group attachment invocation criteria is met, the group home SwMI MM shall check whether the attached group is linked or not. If the group is linked, the group linking controlling SwMI shall be informed of the new attachment as described in clause 19 before continuing.

15.4.2.1.2.3 Sending of group attachment approval

The group home SwMI MM shall send the Group attachment_resp to ANF-ISIMM indicating that the group home SwMI MM has approved the group attachment. The primitive shall contain the following information:

- a) ANF-ISIMM invoke id: the value shall be the same as in the received Group attachment_ind;
- b) GSSI;
- c) optionally: Linking information:
 - linked, if the group is a linked group and the group home SwMI is not the linking controlling SwMI; or
 - not linked, if the group is not a linked group or the group home SwMI is the linking controlling SwMI. If omitted the Linking information value is 'not linked';
- d) conditional: GSSI (linking controlling group): the GSSI of the linking controlling group;
- e) conditional: MNI (linking controlling group): the MNI of the linking controlling group;
- f) First/Subsequent group attachment, which shall be "First group attachment";
- g) Home/Visited SwMI MM initiated: Visited SwMI MM initiated;
- h) ISSI of the individual subscriber to be attached to the group and the following conditional element(s) present information element shall be set to "Present", if the MNI of the individual subscriber is also present, otherwise it shall be set to "Not present";
- i) following conditional element(s) present information element shall be "Present" and indicate that the used "Pre-defined profile set reference(s)" information follows this information in the primitive;

- j) pre-defined profile set reference(s), used set: the information shall contain the reference of the pre-defined migration profile set which shall be used for the group in the group visited SwMI MM. The information shall refer to a number from one to sixteen, and the value shall be one of the values received as "Pre-defined profile set reference, supported sets" in the Group attachment_ind;
- k) recovery: the value shall be "No recovery";
- conditionally: age stamp, shall be included if the age of the recorded group attachment response is greater than
 zero, i.e. if the Group attachment_resp is not sent immediately upon completion of the group attachment act in
 the group visited SwMI MM. If included, the age stamp shall indicate in seconds the time that has elapsed
 since the group home SwMI MM completed the group attachment act;
- m) optionally: the length of the PISN number of the group home SwMI MM and the PISN number. If included, the group visited SwMI MM shall save and use the PISN number for addressing purposes over the ISI to cater for the group; and
- NOTE: The PISN number may be used to indicate the preferred gateway if the group home SwMI MM has several E1 based ISI gateways with different numbers. The different gateways may be used e.g. to traffic load purposes or to optimize distances in the case of wide area SwMI.
- n) optionally: proprietary information. The content of the proprietary information is outside the scope of the present document.

15.4.2.1.2.4 Receipt of group attachment approval

Upon receipt of Group attachment_conf (containing the same information as the corresponding Group attachment_resp) from the ANF-ISIMM, the group visited SwMI MM shall:

- verify that the ANF-ISIMM invoke id is correct, i.e. the value is the same as in the sent Group attachment_req;
- create the G-VDB record for the group, if needed, see note 1;
- NOTE 1: Depending on the implementation, the group record may exist in the G-VDB even when the group is not attached in the group visited SwMI MM. The record exists if the group visited SwMI MM saves the group detachment information in the G-VDB in order to support e.g. the GDR service as defined in clause 17.
- if the attached group is linked, then store the linking controlling group GSSI and MNI in the G-VDB;
- derive the contents of the migration profiles (both basic and, if needed, SS) for the group as indicated by the "Pre-defined profile set reference, used set" information in the Group attachment_conf;
- if the age stamp is included, verify that it indicates a newer age than the age of the individual subscriber's recorded detachment from the group, if such recording exists in the G-VDB;
- NOTE 2: It is not mandatory to save the group detachment information in the databases after the group attachment has been removed, i.e. in the case of group detachment the attachment may be removed without saving the information that the group has been detached nor the time information of the detachment act. In addition, especially in the case of first group attachment as there is no existing record for the group in the G-VDB it is possible that there is no information of the previous detachments related to the group.
- complete the (MS initiated) AI group attachment service in order to grant the group attachment to the individual subscriber as defined in ETSI EN 300 392-2 [1], clause 15;
- NOTE 3: The granting of the group attachment implies the following information in the D-ATTACH/DETACH GROUP IDENTITY ACKNOWLEDGEMENT PDU or the D-LOCATION UPDATE ACCEPT PDU:
 - (V)GSSI;
 - "Group identity accept/reject" as "Attachment/detachment accepted";
 - "Group identity attach/detach type identifier" as "Attachment".
- update the individual subscriber as "attached" to the G-VDB; and

• save the time for the age stamp purposes to the G-VDB record in a way that the group visited SwMI MM is able to determine the age of the individual subscriber's group attachment act at any time.

Then, the group visited SwMI MM shall become idle.

15.4.2.1.3 Group attachment with migration profile exchange

15.4.2.1.3.1 Updates to G-HDB

If the group home SwMI MM does not reject the group attachment, it shall create the G-HDB record of the group with the following information:

- the MNI of the group visited SwMI MM in which the group has been attached;
- the age information of the group attachment request so that the group home SwMI MM is able to determine the age of the recorded group attachment at any time. If the age stamp was not included in the Group attachment_ind, the current age shall be considered as zero; and
- if included, the PISN number of the group visited SwMI MM.

15.4.2.1.3.2 Sending of original basic migration profile

The group home SwMI MM shall provide the group visited SwMI MM with the original group basic migration profile by sending the Profile update_req to ANF-ISIMM. The primitive shall contain the following information:

NOTE: The term original migration profile, basic or SS-migration, is used for the profile which the group home SwMI MM sends to the group visited SwMI MM.

- a) ANF-ISIMM invoke id: the value shall be the same as in the received Group attachment ind;
- b) GSSI:
- c) following conditional element(s) present information element shall be "Not present" and indicate that the MNI of the group and the MNI of the group visited SwMI MM do not follow this information in the primitive;
- d) profile type: the value shall be "group";
- e) group basic migration profile (original): the original basic migration profile shall indicate the basic service profile that the group home SwMI MM requests to be used for the group in the group visited SwMI. The contents of the profile shall be as in g) in Profile update req in clause 15.4.1.2.3;
- f) SS-profile update indicator, which shall be one of the following:
 - SS-profile update_req not applicable: the sending of the original SS-migration profiles to the group visited SwMI MM is not applicable for the group; or
 - SS-profile update_req sent (after the Group attachment_resp): the original SS-migration profile(s) are exchanged after the Group attachment_resp is issued;
- g) recovery: the value shall be "No recovery"; and
- h) optionally: proprietary information. The content of the proprietary information is outside the scope of the present document.

The SS-profile update indicator shall indicate if the group home SwMI MM sends the original SS-migration profile(s) to the group visited SwMI MM or not. The sending of a particular original SS-migration profile is mandatory if the two following conditions are met:

- if the SS-migration profile is required in the group visited SwMI for a group that is attached in the group visited SwMI MM according to the corresponding supplementary service sub-part(s) of ETSI EN/ETS 300 392-12 [2]; and
- if the support of the corresponding supplementary service is requested for the group in the group visited SwMI as part of the basic migration profile.

15.4.2.1.3.3 Creation of basic migration profile

Upon receipt of the Profile update_ind (containing the same information as the corresponding Profile update_req) from ANF-ISIMM, the group visited SwMI MM shall verify that the received ANF-ISIMM invoke id is correct, i.e. the value is the same as in the sent Group attachment_req.

Then, the group visited SwMI MM shall create the basic migration profile for the group. The profile shall contain the service authorizations concerning the group in the group visited SwMI. The group visited SwMI MM shall create the basic migration profile in one of the following ways:

- The original migration profile shall be used as received from the group home SwMI MM, i.e. the services are supported for the group as requested by the group home SwMI.
- The temporary migration profile shall be created and used while the individual subscriber is in the group visited SwMI. In this case the group visited SwMI MM does not offer services for the group as proposed by the group home SwMI MM but creates a temporary migration profile that shall be used instead. The reason for creating the temporary migration profile may be e.g. that the group visited SwMI MM cannot support the services as requested by the group home SwMI MM or that the group visited SwMI MM restricts the use of its services for groups.

The group visited SwMI MM shall save the created basic migration profile to the G-VDB.

15.4.2.1.3.4 Sending of temporary basic migration profile

The group visited SwMI MM shall provide the group home SwMI MM with the created basic migration profile information by sending the Profile update_resp to ANF-ISIMM. The primitive shall contain the following information:

- a) ANF-ISIMM invoke id: the value shall be the same as in the sent Group attachment_req;
- b) GSSI;
- c) profile type (individual/group): shall be set to "Group";
- d) basic migration profile info: shall indicate one of the following as applicable:
 - accepted as received: the group visited SwMI MM accepted and saved the original basic migration profile as it was received;
 - redefined by the visited SwMI MM: the group visited SwMI MM created a new temporary basic migration profile to be used for the group. The contents of the temporary basic migration profile shall be sent to the group home SwMI MM, see the element Basic migration profile (temporary);
- e) conditionally: basic migration profile (temporary), if the value of the Basic migration profile info is "Redefined by the visited SwMI MM", otherwise the element shall be omitted. If included, the group basic migration profile shall contain the following information:
 - profile status, shall be "Profile Response";
 - point-to-multipoint service, shall be either of the following:
 - o supported; or
 - not supported;
 - point-to-multipoint acknowledged service, shall be either of the following:
 - o supported; or
 - not supported;
 - point-to-multipoint broadcast service, shall be either of the following:
 - supported; or
 - not supported;

		()
•	spec	ech service, shall be either:
	0	one or more of the supported services; or
	0	not supported;
•	circ	uit mode unprotected data, shall be either of the following:
	0	supported; or
	0	not supported;
	circ	uit mode protected (low) data service, shall be either of the following:
	0	supported; or
	0	not supported;
	circ	uit mode protected (high) data service, shall be either of the following:
	0	supported; or
	0	not supported;
	inte	rleaving depth, shall be as follows:
	0	no interleaving:
		- supported; or
		- not supported;
	0	short interleaving depth $= 1$ shall be either of the following:
		- supported; or
		- not supported;
	0	medium interleaving depth = 4 shall be either of the following:
		- supported; or
		- not supported;
	0	long interleaving depth = 8 shall be either of the following:
		- supported; or
		- not supported;
	IP s	ervice shall be either:
	0	supported; or
	0	not supported;
		encryption state list, shall specify the supported AI encryption state for the group. The supported e shall be one of the following:
	0	1;
	0	2; or

the values are defined in ETSI EN 300 392-7 [3], and they indicate e.g. the type of the supported encryption keys for the group, if any. In addition, the values 2 and 3 shall imply that the AI encryption is supported for the following group services: circuit mode speech and data services,

3;

SDS and IP service;

- end-to-end encryption shall be either:
 - o supported; or
 - o not supported;
- the value supported shall mean that the end-to-end encryption may be used. The end-to-end encryption is applicable for the circuit mode speech and data services. The use of the end-to-end encryption shall be determined on the invocation of each service, when a call is invoked;
- group attachment/detachment, shall be one of the following:
 - o first group attachment and last group detachment;
 - o important user group attachment shall be sent to group home SwMI; or
 - every group attachment shall be sent to group home SwMI;
- number of SS-information: shall be a value from 0 to 32 and indicate the number of following SS-information elements;
- conditionally: SS-information, element shall be present as many times as indicated by the "Number of SS-information" element. One information element shall define one supplementary service. The information element shall contain the following two sub-elements:
 - SS-type: shall identify a TETRA supplementary service, see clause 37.3.84;
 - SS-response status: shall indicate if the supplementary service is supported or not for the individual subscriber. The element shall be either of the following:
 - not supported: shall indicate that the supplementary service is not supported;
 - supported: shall indicate that the supplementary service is supported;
- if the SS-migration profile is required for the supplementary service, the group home SwMI MM shall send the profile in a SS-profile update_req to the group visited SwMI or the supplementary service is not supported despite of the value of the SS-response status element;
- default SS-information, shall be one of the following:
 - shall not be supported: shall indicate that the TETRA supplementary services that are not listed in the SS-information elements shall not be supported for the group; or
 - shall be supported: shall indicate that the TETRA supplementary services that are not listed in the SS-information elements may be supported for the group;
- optionally: SDS profile. If included, shall be used to indicate "Supported" or "Not supported" for each of the following SDS sub-elements:
 - pre-defined short message;
 - user defined short message;
 - user defined Data 1;
 - o user defined Data 2;
 - o user defined Data 3; and
 - o user defined Data 4;
- optionally: maximum number of timeslots, shall be one of the following:
 - up to one slot;
 - up to two slots;
 - o up to three slots; or

	0	up to four slots;	
	optic	onally: call time-out timer (T310), shall be one of the following:	
	0	30 seconds;	
	0	45 seconds;	
	0	60 seconds;	
	0	2 minutes;	
	0	3 minutes;	
	0	4 minutes;	
	0	5 minutes;	
	0	6 minutes;	
	0	8 minutes;	
	0	10 minutes;	
	0	12 minutes;	
	0	15 minutes;	
	0	20 minutes; or	
	0	30 minutes;	
optionally: call time-out set-up phase timer (T301), shall be one of the following:			
	0	1 second;	
	0	2 seconds;	
	0	5 seconds;	
	0	10 seconds;	
	0	20 seconds;	
	0	30 seconds; or	
	0	60 seconds;	
optionally: group priority, if included, shall indicate an internally defined priority to be used with the group visited SwMI. It shall be used in the call set up in addition to the call priority element:			
	0	no priority;	
	0	low priority;	
	0	normal priority;	
	0	high priority; or	

NOTE: This priority is not related to the AI call priority.

emergency priority;

conditionally: subscriber information in group profile is supported, included if the inclusion of subscriber information in group profile is not supported by the group visited SwMI MM and if the corresponding information was included in the received Profile update_req. The information element shall have the value "Not supported";

- optionally: any type 3 elements as defined in the present document;
- f) recovery: the value shall be "No recovery"; and
- g) optionally: proprietary information. The content of the proprietary information is outside the scope of the present document.

15.4.2.1.3.5 Receipt of temporary basic migration profile

Upon receipt of the Profile update_conf (containing the same information as the corresponding Profile update_resp) from ANF-ISIMM, the group home SwMI MM shall:

- verify that the ANF-ISIMM invoke id is correct in the received primitive, i.e. the value is the same as in the received Group attachment_ind; and
- verify that the group attachment is allowed, i.e. that there is no reason to reject the group attachment based on the received temporary basic migration profile.

In addition, the group home SwMI MM may save the temporary basic migration profile in the G-HDB. The saving and use of the temporary basic migration profile is optional in the group home SwMI.

15.4.2.1.3.6 Sending of group attachment approval

Shall be as clause 15.4.2.1.2.3 with the following exceptions on items i) and j):

- a) following conditional element(s) present information element shall be "Not present" and indicate that the "Pre-defined profile set reference(s)" information does not follow this information in the primitive; and
- b) pre-defined profile set reference(s), element shall be omitted.

15.4.2.1.3.7 Receipt of group attachment approval

Shall be as clause 15.4.2.1.2.3 except that the action to create the contents of the migration profile(s) shall be omitted (as they are created already).

15.4.2.1.4 SS-migration profile(s) exchange

15.4.2.1.4.1 General

This clause is applicable if the SS-migration profile indicator had the value "SS-profile update_req sent after the Group attachment_resp" in the sent Profile update_req.

15.4.2.1.4.2 Sending of original SS-migration profile(s)

When applicable, the group home SwMI MM shall send the original SS-migration profile(s) either immediately after sending the Profile update_req or after receiving Profile update_conf. The original SS-migration profile(s) shall be sent to ANF-ISIMM by using the SS-profile update_req. The primitive shall contain the following information:

- a) ANF-ISIMM invoke id: the value shall be the same as in the received Group attachment ind;
- b) GSSI:
- c) following conditional element(s) present information element shall be "Not present" and indicate that the MNI of the group and the MNI of the group visited SwMI MM do not follow this information in the primitive;
- d) profile type: the value shall be "group";
- e) recovery: the value shall be "No recovery";
- f) number of SS-migration profiles: the value shall indicate the number of following SS-migration profiles;

- g) SS-migration profile (original): the One original SS-migration profile (original) shall contain one original SS-migration profile. The original SS-migration profile shall be the supplementary service profile that the group home SwMI MM requests to be used for the group in the group visited SwMI (for the corresponding supplementary service). The profile shall contain the following information:
 - SS-type: shall indicate the supplementary service to which the following SS-migration profile refers; see clause 37.3.84;
 - SS-status: shall indicate if the supplementary service indicated in the first sub-element is supported or not for the group, and if supported whether the original SS-migration profile will be sent to the group visited SwMI MM. The element shall have one of the following:
 - not supported: shall indicate that the supplementary service is not supported;
 - supported, with original SS-migration profile: shall indicate that the supplementary service is supported with the corresponding original SS-migration profile (i.e. the original SS-migration profile will be sent in the following SS-profile update_req); or
 - supported, without original SS-migration profile: without original SS-migration profile: shall
 indicate that the supplementary service is supported without the corresponding original
 SS-migration profile;
 - SS-ISI-PROFILE, shall contain the ISI profile as defined for the indicated supplementary service in the corresponding sub-part of ETSI EN/ETS 300 392-12 [2];
 - SS-migration profile (original) element shall be repeated as many times as needed to convey all the SS-migration profiles. However, the element shall appear at least once;
- h) optionally: proprietary information. The content of the proprietary information is outside the scope of the present document.

15.4.2.1.4.3 Creation of SS-migration profile(s)

Upon receipt of the SS-profile update_ind (containing the same information as the corresponding SS-profile update_req) from ANF-ISIMM, the group visited SwMI MM shall:

- verify that the received ANF-ISIMM invoke id is correct, i.e. the value is the same as in the sent Group attachment_req;
- verify for each received original SS-migration profile that:
 - the supplementary service is supported for the group in the group visited SwMI; and
 - the SS-migration profile is applicable for that supplementary service, see the corresponding sub-part of ETSI EN/ETS 300 392-12 [2].

If verification on the received original SS-migration profiles is successful, the group visited SwMI MM shall create the corresponding SS-migration profile in one of the following ways:

- the original SS-migration profile shall be used as received from the group home SwMI MM, i.e. the supplementary service is supported for the group as requested by the group home SwMI;
- the temporary SS-migration profile shall be created and used for the duration that the group is attached in the group visited SwMI MM. I.e. if the group visited SwMI MM does not support the supplementary service for the individual subscriber as proposed by the group home SwMI MM but creates instead a temporary profile (temporary SS-migration profile) that shall be used. The reason for creating the temporary SS-migration profile may be e.g. that the group visited SwMI MM cannot support the supplementary service as requested by the group home SwMI MM, that the group visited SwMI MM restricts the use of the supplementary service for extended groups, etc.;

NOTE: The term temporary migration profile, basic or SS-migration, is used for the profile which the group visited SwMI MM sends to the group home SwMI MM; and

• the group visited SwMI MM shall verify that the SS-migration profile is created for each supported supplementary service if required, see the corresponding supplementary service sub-part of ETSI EN/ETS 300 392-12 [2]. If not created when required, the supplementary service shall be considered as not supported for the group and updated accordingly to the basic migration profile of the group.

Then, the group visited SwMI MM shall save the created SS-migration profile(s) to the G-VDB.

15.4.2.1.4.4 Sending of temporary SS-migration profile(s)

Upon creation of the SS-migration profiles, the group visited SwMI MM shall send the SS-profile update_resp to ANF-ISIMM containing the created SS-migration profile(s) information. The primitive shall contain the following information:

- a) ANF-ISIMM invoke id: the value shall be the same as in the sent Group attachment_req;
- b) GSSI;
- c) profile type: the value shall be "group";
- d) recovery: the value shall be "No recovery";
- e) number of not supported SSs: shall indicate the number of not supported SSs. The number shall be zero if no SS-migration profile(s) were required or, if required, and the creation was successful;
- f) conditionally: SS-xx not supported indication, shall be present as many times as indicated by the "Number of not supported SSs". Each element shall identify one not supported supplementary service (as the creation of the mandatory SS-migration profile has failed). If present, this information shall override the information included in the Profile update_resp. The creation can have failed if e.g. the group home SwMI MM did not send the original SS-migration profile for the supplementary service;

NOTE 1: The SS-xx stands for any TETRA supplementary service.

- g) number of SS-migration profiles: the value shall indicate the number of following SS-migration profiles;
- h) SS-migration profile (temporary): shall contain the information of one created temporary SS-migration profile, if the corresponding original SS-migration profile was received. The information shall be as follows:
 - SS-type: shall identify the TETRA supplementary service to which the following SS-migration profile refers; see clause 37.3.84;
 - SS-profile response status, shall specify the relationship between the original SS-migration profile (received in the SS-profile update_ind) and the created temporary SS-migration profile. Shall be one of the following:
 - original SS-migration profile accepted as received, the original SS-migration profile is saved in the G-VDB as the SS-migration profile for that supplementary service;
 - original SS-migration profile redefined, contents not sent to the group home SwMI MM, the
 created temporary migration profile created does not equal the received original SS-migration
 profile. The contents of the created temporary SS-migration profile are not sent to the group home
 SwMI MM;
 - original SS-migration profile redefined, contents sent to the group home SwMI MM, the created temporary migration profile created does not equal the received original SS-migration profile. The contents of the created temporary SS-migration profile are sent to the group home SwMI MM; or
 - creation of the SS-migration profile failed: the creation of the SS-migration profile failed. If the SS-migration profile is needed for the supplementary service, the corresponding information in the SS-profile update_resp shall indicate that the supplementary service is not supported for the group;
 - conditionally: SS-ISI-PROFILE, if the "SS-profile response status" has the value "Original SS-migration profile redefined, contents sent to the group home SwMI MM". Shall indicate the used temporary SS-migration profile. The element shall contain the ISI profile as defined for the indicated supplementary service in the corresponding sub-part of ETSI EN/ETS 300 392-12 [2];

- NOTE 2: The rules to return a particular temporary SS-migration profile, if created, is supplementary service dependant and is defined in each supplementary service description, see ETSI EN/ETS 300 392-12 [2].
 - SS-migration profile response element shall be repeated; there shall be as many SS-migration profile response elements in the SS-profile update_resp as there were SS-migration profile request elements in the SS-profile update_ind;
- i) optionally: proprietary information. The content of the proprietary information is outside the scope of the present document.

15.4.2.1.4.5 Receipt of temporary SS-migration profile(s)

Upon receipt of the SS-profile update_conf (containing the same information as the corresponding SS-profile update_resp) from ANF-ISIMM, the group home SwMI MM shall:

- verify that the ANF-ISIMM invoke id is correct in the received primitive, i.e. the value is the same as in the received Group attachment_ind; and
- verify that the migration is allowed, i.e. that there is no reason to reject the migration based on the received temporary SS-migration profile(s).

In addition, the group home SwMI MM may save the temporary SS-migration profile(s) in the G-HDB. The saving and use of the temporary SS-migration profile(s) is optional in the group home SwMI.

15.4.2.2 Cases 2) to 4)

15.4.2.2.1 Updates to G-HDB

If the group home SwMI MM does not reject the group attachment, it may update the individual subscriber's group attachment and the time information of the attachment (used to determine the age of the attachment) to the G-HDB of the group.

The age of the recorded group attachment may be saved e.g. by updating the current real time or by using a relative time from which the group home SwMI MM shall be able to derive the elapsed time. The group home SwMI MM shall save the information in order to compare competing group attachment and group detachment (see clause 16) requests, if needed. This may take place e.g. if the group home SwMI MM receives one Group attachment_ind and one Group detachment_ind for one group from the group visited SwMI MM.

15.4.2.2.2 Sending of group attachment approval

The group home SwMI MM shall send the Group attachment_resp to ANF-ISIMM indicating that the group home SwMI MM has approved the group attachment. The primitive shall contain the following information:

- a) ANF-ISIMM invoke id: the value shall be the same as in the received Group attachment_ind;
- b) GSSI:
- c) First/Subsequent group attachment, which shall be "Subsequent group attachment";
- d) Home/Visited SwMI MM initiated, which shall be "Visited SwMI MM initiated";
- e) ISSI of the individual subscriber to be attached to the group and the following conditional element(s) present information element shall be set to "Present", if the MNI of the individual subscriber is also present, otherwise it shall be set to "Not present";
- f) following conditional element(s) present information element shall be "Not present" and indicate that the used "Pre-defined profile set reference(s)" information do not follow this information in the primitive;
- g) recovery: the value shall be "No recovery";

- h) conditionally: age stamp, shall be included if the age of the recorded group attachment response is greater than zero, i.e. if the Group attachment_resp is not sent immediately upon completion of the group attachment act in the group home SwMI MM. If included, the age stamp shall indicate in seconds the time that has elapsed since the group visited SwMI MM completed the group attachment act; and
- i) optionally: proprietary information. The content of the proprietary information is outside the scope of the present document.

15.4.2.2.3 Receipt of group attachment approval

Upon receipt of Group attachment_conf (containing the same information as the corresponding Group attachment_resp) from the ANF-ISIMM, the group visited SwMI MM shall:

- verify that ANF-ISIMM invoke id is correct, i.e. the value is the same as in the sent Group attachment_req;
- if the age stamp is included, verify that it indicates a newer age than the age of the individual subscriber's recorded detachment from the group, if such recording exists in the G-VDB;
- NOTE 1: It is not mandatory to save the group detachment information in the databases after the group attachment has been removed, i.e. in the case of group detachment the attachment may be removed without saving the information that the group has been detached nor the time information of the detachment act. In addition, especially in the case of first group attachment as there is no existing record for the group in the G-VDB it is possible that there is no information of the previous detachments related to the group.
- complete the (MS initiated) AI group attachment service in order to grant the group attachment to the individual subscriber as defined in ETSI EN 300 392-2 [1], clause 15;

NOTE 2: The granting of the group attachment implies the following information in the D-ATTACH/DETACH GROUP IDENTITY ACKNOWLEDGEMENT PDU or the D-LOCATION UPDATE ACCEPT PDU:

- (V)GSSI;
- "Group identity accept/reject" as "Attachment/detachment accepted"; and
- "Group identity attach/detach type identifier" as "Attachment".
- update the individual subscriber as "attached" to the G-VDB record of the group; and
- save the time for the age stamp purposes to the G-VDB record of the group in a way that the group visited SwMI MM is able to determine the age of the individual subscriber's group attachment act at any time.

Then, the group visited SwMI MM shall become idle.

15.4.2.3 Case 5)

15.4.2.3.1 General

Either the clause 15.4.2.3.2 or clause 15.4.2.3.3 is applicable depending on the received primitive as follows:

- if the received primitive is Group attachment_ind, clause 15.4.2.3.2 is valid; or
- if the received primitive is Profile update_ind, clause 15.4.2.3.3 is valid.

15.4.2.3.2 Group home SwMI MM initiated group attachment with pre-defined migration profile(s)

Upon receipt of the Group attachment_ind (containing the same information as the corresponding Group attachment_req) from the ANF-ISIMM, the group visited SwMI MM shall:

- create the G-VDB record of the group;
- if the attached group is linked, then store the linking controlling group GSSI and MNI in the G-VDB;

- create the basic and, if applicable, the SS-migration profile(s) of the group. The migration profile(s) shall be created based on the information as received from the group home SwMI MM in the Group attachment_ind. Thus, the first referenced pre-defined profile that is supported by the group visited SwMI MM shall be used for the creation of the migration profile(s). If the creation of any of the SS-migration profiles fail in the group visited SwMI and if the SS-migration profile is required for that supplementary service in the group visited SwMI the supplementary service shall be considered as "not supported";
- save the created migration profile(s) to the G-VDB record of the group;
- assign a (V)GSSI for the group to be used in the group visited SwMI, see ETSI EN 300 392-1 [15], clause 7;
- attach the individual subscriber to the group as defined in ETSI EN 300 392-2 [1], clause 16;
- update the individual subscriber's group attachment act to the G-VDB record of the group; and
- save the current time for the age stamp purposes to the G-VDB record of the group in a way that the group visited SwMI MM is able to determine the age of the individual subscriber's group attachment act at any time.

Then, the group visited SwMI MM shall send the Group attachment_resp to the ANF-ISIMM indicating that the group attachment has been successfully completed in the group visited SwMI MM. The primitive shall contain the following information:

- a) ANF-ISIMM invoke id: the value shall be the same as in the received Group attachment_ind;
- b) GSSI;
- c) First/Subsequent group attachment, which shall be "First group attachment";
- d) Home/Visited SwMI MM initiated shall be "Home SwMI MM initiated";
- e) ISSI of the individual subscriber that has been attached to the group and the following conditional element(s) present information element shall be set to "Present", if the MNI of the individual subscriber is also present, otherwise it shall be set to "Not present";
- f) following conditional element(s) present information element shall be "Present" and indicate that the used "Pre-defined profile set reference(s)" information follows this information in the primitive;
- g) pre-defined profile reference, used set: the information shall contain the reference of the pre-defined migration profile set which has been used to create the migration profile of the group;
- h) recovery: the value shall be "No recovery";
- i) conditionally: age stamp, shall be included if the age of the recorded group attachment response is greater than zero, i.e. if the Group attachment_resp is not sent immediately upon completion of the group attachment act in the group home SwMI MM. If included, the age stamp shall indicate in seconds the time that has elapsed since the group visited SwMI MM completed the group attachment act;
- j) optionally: proprietary information. The content of the proprietary information is outside the scope of the present document.

Upon receipt of the Group attachment_conf (containing the same information as the corresponding Group attachment_resp) from the ANF-ISIMM, the group home SwMI MM shall update to the G-HDB record of the group the information that the group is attached in that group visited SwMI, and if included in the Group attachment_conf, the PISN number of the group visited SwMI MM to be used to cater for the group to the group visited SwMI, e.g. when the group call is invoked.

In addition, the group home SwMI MM may save in the G-HDB record of the group:

- the information (e.g. the contents or the reference) of the pre-defined migration profile(s) that are used for the group; and
- the individual subscriber's attachment to the group.

The group home SwMI MM shall then check whether the attached group is linked or not. If the group is linked, the group linking controlling SwMI shall be informed of the new attachment as described in clause 19 before going to the idle state.

15.4.2.3.3 Group home SwMI MM initiated group attachment with migration profile exchange

15.4.2.3.3.1 Creation of basic migration profile

Upon receipt of the Profile update_ind (containing the same information as the corresponding Profile update_req) from ANF-ISIMM, the group visited SwMI MM shall create the basic migration profile for the group. The profile shall contain the service authorizations concerning the group in the group visited SwMI. The group visited SwMI MM shall create the basic migration profile in one of the following ways:

- the original migration profile shall be used as received from the group home SwMI MM, i.e. the services are supported for the group as requested by the group home SwMI;
- the temporary migration profile shall be created and used while the individual subscriber is in the group visited SwMI. In this case the group visited SwMI MM does not offer services for the group as proposed by the group home SwMI MM but creates a temporary profile that shall be used instead. The reason for creating the temporary migration profile may be e.g. that the group visited SwMI MM cannot support the services as requested by the group home SwMI MM or that the group visited SwMI MM restricts the use of its services for groups.

NOTE: The term temporary migration profile, basic or SS-migration, is used for the profile which the group visited SwMI MM sends to the group home SwMI MM.

Then, the group visited SwMI MM shall assign the (V)GSSI for the group as defined in ETSI EN 300 392-1 [15], clause 7, and save that and the created basic migration profile to the G-VDB.

15.4.2.3.3.2 Sending of temporary basic migration profile

As defined in clause 15.4.2.1.3.4 except that the following conditional element may be included as part of the temporary basic migration profile: if the inclusion of the subscriber information in group profile is not supported the element "Subscriber information in group profil" shall be included with the value "Not supported".

15.4.2.3.3.3 Receipt of temporary basic migration profile

As defined in clause 15.4.2.1.3.5 except that:

- the ANF-ISIMM invoke id shall be the same as in the sent Profile update reg; and
- if the received Profile update_ind included the "Subscriber information" but the inclusion is not supported by the group visited SwMI MM, the group visited SwMI MM shall include the parameter "g) Subscriber information in group profile" with the value "not supported" in the group basic migration profile in the Profile udpate_resp.

15.4.2.3.3.4 Sending of request for group attachment

The group home SwMI MM shall send the Group attachment_req to the ANF-ISIMM with the following information:

- a) ANF-ISIMM invoke id: the value shall be the same as in the sent Profile update req;
- b) GSSI of the group;
- c) following conditional element(s) present information element shall be "Not present" and indicate that the MNI of the group and the MNI of the group visited SwMI MM do not follow this information in the primitive;
- d) First/Subsequent group attachment, which shall be "First group attachment";
- e) Home/Visited SwMI MM initiated, which shall be "Home SwMI MM initiated";
- f) profile exchange support, which shall be "Not supported";
- g) subscriber information in group profile support, which shall be "Not supported";

- h) ISSI of the individual subscriber to be attached to the group and the following conditional element(s) present information element shall be set to "Present", if the MNI of the individual subscriber is also present, otherwise it shall be set to "Not present";
- i) following conditional element(s) present information element shall be "Not present" and indicate that the preferred "Pre-defined profile set reference(s)" set information does not follow this information in the primitive;
- j) following conditional element(s) present information element shall be "Not present" and indicate that the acceptable "Pre-defined profile set reference(s)" set information does not follow this information in the primitive;
- k) recovery: the value shall be "No recovery";
- conditionally: age stamp, shall be included if the age of the recorded group attachment request is greater than
 zero, i.e. if the Group attachment_req is not sent immediately upon initiation of the group attachment in the
 group visited SwMI MM. If included, the age stamp shall indicate in seconds the time that has elapsed since
 the group visited SwMI MM received the AI group attachment service request or since it originally invoked
 the group attachment across the ISI (if this service invocation is a re-invocation, e.g. due to a temporary error);
 and
- m) optionally: proprietary information. The content of the proprietary information is outside the scope of the present document.

15.4.2.3.3.5 Reception of group attachment

Upon receipt of the Group attachment_ind (containing the same information as the corresponding Group attachment_req) from the ANF-ISIMM, the group visited SwMI MM shall:

- verify that ANF-ISIMM invoke id is correct, i.e. the value is the same as in the received Profile update_ind;
- attach the individual subscriber to the group as defined in ETSI EN 300 392-2 [1], clause 16;
- update the individual subscriber's attachment to the group to the G-VDB record of the group.

Then, the group visited SwMI MM shall send the Group attachment_resp to the ANF-ISIMM indicating that the group attachment has been successfully completed in the group visited SwMI MM. The primitive shall contain the following information:

- a) ANF-ISIMM invoke id: the value shall be the same as in the received Profile update_ind;
- b) GSSI;
- c) First/Subsequent group attachment, which shall be "First group attachment";
- d) Home/Visited SwMI MM initiated, which shall be "Home SwMI MM initiated";
- e) ISSI of the individual subscriber that has been attached to the group and the following conditional element(s) present information element shall be set to "Present", if the MNI of the individual subscriber is also present, otherwise it shall be set to "Not present";
- f) following conditional element(s) present information element shall be "Not present" and indicate that the used "Pre-defined profile set reference(s)" information does not follow this information in the primitive;
- g) recovery: the value shall be "No recovery";
- h) conditionally: age stamp, shall be included if the age of the recorded group attachment response is greater than zero, i.e. if the Group attachment_resp is not sent immediately upon completion of the group attachment act in the group home SwMI MM. If included, the age stamp shall indicate in seconds the time that has elapsed since the group visited SwMI MM completed the group attachment act;
- i) optionally: proprietary information. The content of the proprietary information is outside the scope of the present document.

Then, based on the value of the SS-migration profile indicator in the Profile update_ind, the group visited SwMI MM shall become idle or wait for the SS-profile update_req.

Upon receipt of the Group attachment_conf (containing the same information as the corresponding Group attachment_resp) from the ANF-ISIMM, the group home SwMI MM shall update to the G-HDB record of the group the information that the group is attached in that group visited SwMI.

The group home SwMI MM shall then check whether the attached group is linked or not. If the group is linked, the group linking controlling SwMI shall be informed of the new attachment as described in clause 19 before continuing.

15.4.2.3.3.6 SS-migration profile(s) exchange

As defined in clause 15.4.2.2.3.

15.4.2.4 Case 6)

15.4.2.4.1 Additional Group home SwMI MM initiated group attachment

Upon receipt of the Group attachment_ind (containing the same information as the corresponding Group attachment_req) from the ANF-ISIMM, the group visited SwMI MM shall:

- attach the individual subscriber to the group as defined in ETSI EN 300 392-2 [1], clause 16;
- update the individual subscriber's group attachment act to the G-VDB record of the group; and
- save the current time for the age stamp purposes to the G-VDB record of the group in a way that the group visited SwMI MM is able to determine the age of the individual subscriber's group attachment act at any time.

Then, the group visited SwMI MM shall send the Group attachment_resp to the ANF-ISIMM indicating that the group attachment has been successfully completed in the group visited SwMI MM. The primitive shall contain the following information:

- a) ANF-ISIMM invoke id: the value shall be the same as in the received Group attachment ind;
- b) GSSI;
- c) First/Subsequent group attachment, which shall be "Subsequent group attachment";
- d) Home/Visited SwMI MM initiated shall be "Home SwMI MM initiated";
- e) ISSI of the individual subscriber that has been attached to the group and the following conditional element(s) present information element shall be set to "Present", if the MNI of the individual subscriber is also present, otherwise it shall be set to "Not present";
- f) following conditional element(s) present information element shall be "Not Present";
- g) recovery: the value shall be "No recovery";
- h) conditionally: age stamp, shall be included if the age of the recorded group attachment response is greater than zero, i.e. if the Group attachment_resp is not sent immediately upon completion of the group attachment act in the group home SwMI MM. If included, the age stamp shall indicate in seconds the time that has elapsed since the group visited SwMI MM completed the group attachment act;
- i) optionally: proprietary information. The content of the proprietary information is outside the scope of the present document.

Upon receipt of the Group attachment_conf (containing the same information as the corresponding Group attachment_resp) from the ANF-ISIMM, the group home SwMI MM shall update to the G-HDB record of the group the information that the group is attached in that group visited SwMI, and if included in the Group attachment_conf.

15.5 Exceptional procedures

15.5.1 General

This clause defines the exceptional procedures that shall be applied if the normal operation of the group attachment service fails. These exceptional procedures may be overridden by exceptional procedures that are included in an additional agreement which is made between the SwMI operators, see note 1.

- NOTE 1: The contents of the additional agreements and their applicability in different situations are outside the scope of the present document.
- NOTE 2: All exceptional procedures that are applied within one SwMI are outside the scope of the present document. Such exceptional procedures are e.g. exceptional procedures if the service cannot be invoked or continued at some point after invocation over the ISI or if there is no inter-TETRA connection permanently or temporarily available to the peer SwMI MM, etc.

Generally, if the Group attachment_resp and Group attachment_conf have been exchanged between the group home and the group visited SwMI MMs the group attachment shall be granted for the individual subscriber in the AI and the databases shall be updated accordingly. However, if the operation fails before the exchange of the Group attachment_resp and the Group attachment_conf the ANF-ISIMM group attachment service shall be considered as rejected and the following shall take place:

- the rejection shall be indicated across the ISI in either one of the following ways:
 - if the rejection is detected by the group home SwMI MM it shall send the Group att reject_req to the ANF-ISIMM which shall deliver the corresponding Group att reject_ind to the group visited SwMI MM, if possible; Then, the group visited SwMI MM shall send the Group att reject_resp to the ANF-ISIMM which shall deliver the corresponding Group att reject_conf to the group visited SwMI MM, if possible; or
 - if the rejection is detected by the group visited SwMI MM it shall send the Group att reject_req to the ANF-ISIMM which shall deliver the corresponding Group att reject_ind to the group visited SwMI MM, if possible. Then, the group home SwMI MM shall send the Group att reject_resp to the ANF-ISIMM which shall deliver the corresponding Group att reject_conf to the group visited SwMI MM, if possible;
- the database updates as defined under normal operation shall be cancelled in the I-VDB in the I-HDB;
- if the group visited SwMI MM rejects the group attachment upon receipt of the Profile update_ind, the Profile update_resp and the Profile update_conf shall not be sent.

The Group att reject_req (and the corresponding Group att reject_ind) shall contain the following information:

- a) ANF-ISIMM invoke id: the value shall be the same as in the previously exchanged primitives of the service instance;
- b) GSSI:
- c) First/Subsequent group attachment, which shall be:
 - "First group attachment", if the requested group attachment would have been the first group attachment, i.e. in the Group att reject_req this implies that the group is currently not attached in the group visited SwMI MM;
 - "Subsequent group attachment", if the requested group attachment would have been a subsequent group attachment, i.e. in the Group att reject_req this implies that the group is currently attached in the group visited SwMI MM;
- d) ISSI;
- e) group attachment rejection cause, which shall be one of the following as applicable:
 - unknown error, a generic error cause, which shall be used when the other error causes are not applicable;

- unknown individual subscriber e.g. the individual subscriber is not migrated in the group visited SwMI,
 or there is no information of the individual subscriber in the I-HDB or in the I-VDB;
- unknown group, e.g. the group does not exist in the group home SwMI (detected by the group home SwMI) or the group is not attached in the group visited SwMI in the case of "Subsequent group attachment" SwMI (detected by the group visited SwMI);
- not authorized, e.g. if the individual subscriber is not authorized to attach to the group in the group visited SwMI;
- unknown SwMI;
- temporary error;
- service not supported, e.g. service not supported for the individual subscriber or for the group;
- not reachable, i.e. the individual subscriber to be attached to the group is not reachable;
- individual subscriber rejection;
- age stamp mismatch, i.e. the age of the subscriber's attachment request is older than a group detachment related to the same individual subscriber;
- migration profile rejection, e.g. fatal migration profile error in the group migration profile; or
- unknown pre-defined profile set reference; and
- f) recovery: the value shall be "No recovery";
- g) conditionally: age stamp, shall be included if the age of the recorded group attachment rejection is greater than zero, i.e. if the Group att reject_req is not sent immediately upon completion of the group attachment rejection in the SwMI MM. If included, the age stamp shall indicate in seconds the time that has elapsed since the SwMI MM rejected the group attachment act; and
- h) optionally: proprietary information. The content of the proprietary information is outside the scope of the present document.

Both SwMI MM may send the Group att reject_req at any time after the Group attachment_req has been sent and before the Group attachment_resp has been sent. If the Group attachment_resp has been sent, the group detachment service shall be used to detach the individual subscriber from the group.

In the case of the rejection the SwMI MM that invoked the rejected service may re-invoke the service until successfully completed. If these re-invocations do not result in successful completion of the service the individual subscriber's group attachment shall be rejected in the AI, if ongoing, as defined in ETSI EN 300 392-2 [1], clause 16.

If a temporary failure has caused the group attachment service to fail the Group Database fault Recovery (GDR) service should be invoked as described in clause 17 to ensure that the concerned G-VDB(s) and G-HDB are consistent.

15.5.2 Detected by the group visited SwMI MM

If the group visited SwMI MM detects an unrecoverable error in the received Profile update_ind or in the received SS-profile update_ind it shall send the Profile reject_req instead of Profile update_resp or SS-profile reject_req instead of SS-profile update_resp to the ANF-ISIMM, respectively. The ANF-ISIMM shall deliver the Profile reject_ind or SS-profile reject_ind to the group home SwMI MM. Then, the group home SwMI MM shall continue in one of the following ways:

- accept the group attachment by using the predefined migration profile(s);
- the group attachment_req shall be sent with the appropriate migration profile set reference as defined in clause 15.4 under the corresponding case. If exchanged across the ISI, the SS-migration profile(s) shall only be used if the referenced migration profile set does not contain the SS-migration profile of that supplementary service (which is supported for the group in the group visited SwMI); or
- reject the group attachment as defined in clause 15.5, and e.g. the Group att reject_req shall be sent.

The Profile reject_req (and the corresponding Profile update_ind) or the SS-profile reject_req (and the corresponding SS-profile update_ind) shall contain the following information:

- a) ANF-ISIMM invoke id: the value shall be the same as in the related Group attachment_req or Group attachment_ind;
- b) GSSI;
- c) profile rejection cause (in the case of Profile reject_req) or SS-profile rejection cause (in the case of SS-profile reject_req), which shall be one of the following (the values can be used only by the group visited SwMI MM as the Profile reject_req and the SS-profile reject_req can be sent by the group visited SwMI MM only):
 - unknown error, a generic error cause, which shall be used when the other error causes are not applicable;
 - temporary error;
 - service not supported, e.g. service not supported for the subscriber, for his fleet;
 - failed migration profile reception; or
 - SS-migration profile not applicable, if the SS-migration profile is not applicable for the particular supplementary service. Applicable for the SS-profile reject_req and SS-profile reject_ind; and
- d) recovery: the value shall be "No recovery"; and
- e) optionally: proprietary information. The content of the proprietary information is outside the scope of the present document.

If the group visited SwMI MM is not able to complete the individual subscriber's group attachment in the AI after the exchange of the Group attachment_resp and the Group attachment_conf, the group visited SwMI MM shall invoke the group detachment service in order to indicate to the group home SwMI MM that the individual subscriber is not attached to the group in the group visited SwMI MM.

15.5.3 Detected by the group home SwMI MM

Upon receipt of the Group attachment_ind from the ANF-ISIMM, the group home SwMI MM may reject the requested group attachment. The reason for the rejection may be e.g. that the individual subscriber is not allowed to attach to the group in the group visited SwMI MM or that there is an unrecoverable error in the received Group attachment_ind. The rejection of the group attachment shall take place as defined in clause 15.5.

In addition, the group home SwMI MM may reject the individual subscriber's group attachment upon receipt of the Profile update_conf or the SS-profile update_conf. The group attachment may be rejected at this time if e.g. the group visited SwMI MM does not support a particular basic or supplementary service.

15.6 Interactions

In the case of successful or unsuccessful invocation and operation of the group attachment service, the following is valid for the interactions with the other ANF-ISIMM services:

• The group attachment service of different groups for one individual subscriber, i.e. if the individual subscriber is attached to several groups simultaneously: Shall be co-ordinated by the invoking SwMI MM and from the (ANF-ISIMM) group attachment service point of view these group attachment acts shall be invoked and co-ordinated independently across the ISI.

- The group attachment service of the same group for several individual subscribers, i.e. if the individual subscribers are attached to one group simultaneously: Shall be co-ordinated by the group visited SwMI MM and from the (ANF-ISIMM) group attachment service point of view these group attachment acts shall be invoked and co-ordinated independently across the ISI. In addition, regardless of what was indicated in the Group attachment_req and _ind, the "First/Subsequent group attachment" information shall indicate whether the group attachment is the first or not in the group visited SwMI MM after each successful group attachment and whether it would have been after each unsuccessful group attachment. Note, however, that the exchanged primitives can be received in different order from which they were sent (within a short period of time). Thus, e.g. if the group home SwMI MM receives two Group attachment_confs or one Group attachment_conf and one Group att reject_ind with one indicating "First group attachment" information, the group shall be considered as attached (even if the primitive indicating the "First group attachment" is not received first). However, if after these group attachments, the group detachment service has been successfully completed indicating last group detachment the group shall be considered as detached in the group visited SwMI MM.
- The migration or the restricted migration service as defined in clauses 6 and 7, respectively: As defined in clause 15.4 the SwMI MM (visited or group home) that invokes the group attachment service shall verify that the individual subscriber is either migrated or the migration service has been invoked for him.
- If neither the migration nor the restricted migration is granted for the individual subscriber the group visited SwMI MM shall reject the group attachment by sending the Group att reject_req (as defined in clause 15.5) if the Group attachment_resp has not been sent yet. If the Group attachment_resp has been sent both SwMI MMs shall remove the group attachment information related to the group attachment, if any, and the group visited SwMI MM shall invoke the group detachment service across the ISI if the individual subscriber is the only recorded attached individual subscriber in the group.
- The group detachment service as defined in clause 16: The group attachments and group detachments shall be carried out as their age stamps indicate, if included, or if the age stamp is not included, in the order that they are received. If an age difference can be detected based the age stamp information, the older act is rejected.
- The de-registration service as defined in clause 9: As defined in clause 9, if the individual subscriber is de-registered, all his group attachments shall be removed locally in the group home and the group visited SwMI MM. If the group home SwMI MM has requested detachment information for all users or detachment information for important user and the de-registrating subscriber is an important user or the de-registrating user is the last user of the group, the group visited SwMI MM shall invoke the group detachment service to the group home SwMI MM in order to inform about the detachment from the group in the group visited SwMI.

The above mentioned rules shall be applicable also when one or both of the following is valid:

- the services are invoked by different SwMI MMs, e.g. one by the group home SwMI MM and one by the group visited SwMI MM; and/or
- if co-ordination is needed or can be done for the AI purposes. E.g. if the AI group attachment service is invoked in conjunction with the AI migration (i.e. both services requested in the same U-LOCATION UPDATE PDU) the group visited SwMI MM shall be responsible for waiting for the successful result of both services across the ISI before completing the corresponding services in the AI (sending the D-LOCATION UPDATE ACCEPT PDU to the migrating subscriber).

16 Group detachment service description (stage 1)

16.1 Service definition

The group detachment service as defined in this clause extends the AI group detachment service, see note 1, across the ISI. Consequently, the service either indicates that a group shall not be extended across the ISI or that a particular subscriber shall not participate the group calls in the group visited SwMI or both.

NOTE 1: The term AI group detachment service refers to the attachment/detachment of group identities service and the subservice enabling the group attachment and detachment within the registration service as defined in ETSI EN 300 392-2 [1], clause 15, when these services are used to detach the individual subscriber from the group. The ANF-ISIMM services related to these AI services when they are used to attach the individual subscriber to the group are defined in clause 15.

NOTE 2: The ANF-ISIMM group detachment service removes the group attachments made using the group attachment service as defined in clause 15.

The service is supported between the group visited SwMI MM in which the subscriber is or has been migrated and the group home SwMI MM.

16.2 Service description

The ISI group detachment is a conditional service for SwMI MMs. It shall be supported by a SwMI MM if the SwMI MM supports group attachment as defined in clause 15. If supported, the group detachment service shall be as defined in this clause.

The group detachment service shall enable the subscriber's detachment from the group across the ISI as follows:

- from the group visited SwMI MM to the group home SwMI MM:
 - last group detachment: If the group is not attached to any subscribers in the group visited SwMI MM after the group detachment, the group visited SwMI MM shall invoke the service across the ISI;
 - not last group detachment, if the basic migration profile of the group so indicates. The basic migration
 profile of the group is created as part of the group attachment service, see clause 15, and it may indicate
 that certain "not last" group detachments shall be invoked across the ISI, e.g. important group members'
 group detachments; and
- from the group home SwMI MM to the group visited SwMI MM: The group home SwMI MM may invoke the service across the ISI in order to detach a subscriber from the group. The group detachment may be the last or a "not last" group detachment.

For the description of the ISI group detachment the group visited SwMI MM shall be any SwMI in which the affected subscriber is located. It may also be the home SwMI of the individual subscriber. The ANF-ISIMM shall be invoked when the group visited SwMI and the group home SwMI have different MNIs.

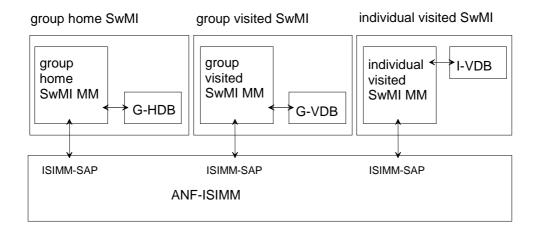
As part of the group detachment service, the migration profile(s) of the group shall be removed when the last subscriber is detached from the group in the group visited SwMI MM.

Upon completion of the group detachment service, the group call shall not be invoked:

- in the group visited SwMI CC to the subscriber that is detached from the group; and
- across the ISI to the group visited SwMI CC after the last group detachment in the group visited SwMI.

16.3 Service architecture

Figure 16.1 illustrates the service architecture of the group detachment service. The individual home SwMI and the group home SwMI may collocate.



NOTE: The arrows illustrate the information exchange routes of the service.

Figure 16.1: The service architecture of the group attachment service

16.4 Normal procedures

16.4.1 Invocation

16.4.1.1 General

ANF-ISIMM shall be invoked if any of the following takes place:

- an individual subscriber has requested group detachment service as defined in ETSI EN 300 392-2 [1], clause 16 and the individual subscriber is not currently located in the group home SwMI, and:
 - the individual subscriber is the last subscriber attached to the group in this SwMI; or
 - the group migration profile has indicated that important user group attachments shall be sent to the group home SwMI and this individual subscriber is an important user; or
 - the group migration profile has indicated that every attachment/detachment shall be sent to the group home SwMI;
- the RSI service is invoked and the individual subscriber was attached to a visited group in the individual subscriber visited SwMI, and:
 - individual subscriber is the last subscriber attached to the group in this SwMI; or
 - the group migration profile has indicated that important user group attachments shall be sent to the group home SwMI and this individual subscriber is an important user; or
 - the group migration profile has indicated that every attachment/detachment shall be sent to the group home SwMI;

- an individual subscriber de-registers and the individual subscriber was attached to a visited group in the SwMI where the individual subscriber is located; and
 - individual subscriber is the last subscriber attached to the group in this SwMI; or
 - the group migration profile has indicated that important user group attachments shall be sent to the group home SwMI and this individual subscriber is an important user; or
 - the group migration profile has indicated that every attachment/detachment shall be sent to the group home SwMI:
- the group home SwMI MM invokes the group detachment service across the ISI in order to detach an individual subscriber from the group in the group visited SwMI. In this case, when individual subscriber home SwMI and group home SwMI are collocated the individual subscriber's registration status shall be "registered, migrated" or "registered, restricted migration" in the I-HDB and the associated location information refers to the individual subscriber visited SwMI;
- the request initiates by the group visited SwMI MM due to a special agreement made between the group home SwMI and the group visited SwMI MM operators. These possible special agreements are outside the scope of the present document.

Upon initiation of the group detachment service, the following cases are identified and the related actions are defined in this clause:

- 1) a request for group detachment has been initiated in a group visited SwMI, and as a result, the group becomes detached in the group visited SwMI MM;
- 2) a request for group detachment has been initiated in a group visited SwMI, the migration profile of the group indicates that every group detachment shall be sent to group home SwMI MM;
- 3) a request for group detachment has been initiated in a group visited SwMI, the migration profile of the group indicates that the subscriber is an important member of the group;
- 4) a request for group detachment has been initiated in the group home SwMI and analysis indicate that a subscriber or subscribers are attached to that group in the group visited SwMI.
- NOTE 1: In cases 2) to 4), the group detachment may or may not be the last group detachment in the group visited SwMI MM.
- NOTE 2: In the case 4) the affected subscriber may belong to the group home SwMI or to another SwMI and the other SwMI may be individual subscriber home SwMI or individual subscriber visited SwMI.

If the group attachment service is supported by the SwMI MM, the support of cases 1) to 3) is mandatory; the support of cases 4) and 5) are optional.

16.4.1.2 Invocation of ANF-ISIMM

16.4.1.2.1 Cases 1) to 3)

In cases 1) to 3) if the group detachment invocation criteria is met, the group visited SwMI MM shall invoke ANF-ISIMM by issuing the Group detachment_req. The primitive shall contain the following information:

- a) ANF-ISIMM invoke id: the group visited SwMI MM shall allocate a unique value to be used during the service instance, i.e. during the invocation and operation of the service (serving one group detachment act);
- b) GSSI of the group;
- c) MNI of the group;
- d) MNI of the group visited SwMI MM;
- e) Last/Not last group detachment, which shall be either:
 - "Last group detachment" if the group has become detached in the group visited SwMI; or

- "Not last group detachment" if the group is still attached to one or more subscribers in the group visited SwMI:
- f) ISSI of the individual subscriber to be detached from the group and following conditional element(s) present information element shall be set to "Present", if the MNI of the individual subscriber is also present, otherwise it shall be set to "Not present";
- g) recovery: the value shall be "No recovery";
- h) conditionally: age stamp, shall be included if the age of the recorded group detachment request is greater than zero, i.e. if the Group detachment_req is not sent immediately upon initiation of the group detachment in the group visited SwMI MM. If included, the age stamp shall indicate the time in seconds that has elapsed since the group visited SwMI MM received the AI group detachment service request or since it originally invoked the group detachment across the ISI (if this service invocation is a re-invocation, e.g. due to a temporary error); and
- i) optionally: proprietary information. The content of the proprietary information is outside the scope of the present document.

16.4.1.2.2 Case 4)

In case 4) if the group detachment invocation criteria is met, the group home SwMI MM shall invoke ANF-ISIMM by issuing the Group detachment_req. The primitive shall contain the following information:

- a) ANF-ISIMM invoke id: the group home SwMI MM shall allocate a unique value to be used during the service instance, i.e. during the invocation and operation of the service (serving one group detachment act);
- b) GSSI of the group;
- c) MNI of the group;
- d) MNI of the group visited SwMI MM;
- e) Last/Not last group detachment, which shall be either:
 - "Last group detachment" if the group will become detached in the group visited SwMI; or
 - "Not last group detachment" if the group will still be attached to one or more subscribers in the group visited SwMI after this detachment;
- f) ISSI of the individual subscriber to be detached from the group and the following conditional element(s) present information element shall be set to "Present", if the MNI of the individual subscriber is also present (case 5), otherwise it shall be set to "Not present" (case 4);
- g) recovery: the value shall be "No recovery";
- h) conditionally: age stamp, shall be included if the age of the recorded group detachment request is greater than zero, i.e. if the Group detachment_req is not sent immediately upon initiation of the group detachment in the group visited SwMI MM. If included, the age stamp shall indicate the time in seconds that has elapsed since the group visited SwMI MM received group detachment service request or since it originally invoked the group detachment across the ISI (if this service invocation is a re-invocation, e.g. due to a temporary error); and
- i) optionally: proprietary information. The content of the proprietary information is outside the scope of the present document.

If the group becomes detached in the group visited SwMI and the group is linked and the group home SwMI is the linked participating SwMI, the group linking controlling SwMI shall be informed of the detachment as described in clause 20.

16.4.2 Operation

16.4.2.1 Cases 1) to 3)

Upon receipt of the Group detachment_ind (containing the same information as the corresponding Group detachment_req) from the ANF-ISIMM, the group home SwMI MM shall validate the group detachment. Then, if the group home SwMI MM does not reject the group detachment the group home SwMI MM shall continue the operation of the service as follows:

- if the individual subscriber's group attachment is saved in the G-HDB, remove it. In addition, the individual subscriber's group detachment act and its age information may be saved in the G-HDB. If saved, it may be used, e.g. for the operation and maintenance purposes and in the case of GDR, see clause 17; and
- if the received Group detachment_ind indicated "Last group detachment" and the group is linked and the group home SwMI is the linked participating SwMI, the group linking controlling SwMI shall be informed of the detachment as described in clause 20 before continuing; and
- if the received Group detachment_ind indicated "Last group detachment", the information that the group is attached in the group visited SwMI, the group visited SwMI MNI and, if any, the visited group SwMI PISN number shall be removed from the G-HDB.

If the group becomes detached in the group visited SwMI and the group is linked and the group home SwMI is the linked participating SwMI, the group linking controlling SwMI shall be informed of the detachment as described in clause 20.

Then, the group home SwMI MM shall send the Group detachment_resp to the ANF-ISIMM with the following information:

- a) ANF-ISIMM invoke id: the value shall be the same as in the received Group detachment_ind;
- b) GSSI of the group;
- c) Last/Not last group detachment, which shall be either:
 - "Last group detachment" if the group has become detached in the group visited SwMI; or
 - "Not last group detachment" if the group is still attached to one or more subscribers in the group visited SwMI:
- d) ISSI of the individual subscriber that has been detached from the group and the following conditional element(s) present information element shall be set to "Present", if the MNI of the individual subscriber is also present, otherwise it shall be set to "Not present";
- e) recovery: the value shall be "No recovery";
- f) conditionally: age stamp, shall be included if the age of the recorded group detachment response is greater than zero, i.e. if the Group detachment_resp is not sent immediately upon completion of the group detachment in the group visited SwMI MM. If included, the age stamp shall indicate in seconds the time that has elapsed since the group home SwMI MM completed the group detachment act or since it originally invoked the group detachment across the ISI (if this service invocation is a re-invocation, e.g. due to a temporary error); and
- g) optionally: proprietary information. The content of the proprietary information is outside the scope of the present document.

Then, the group home SwMI MM shall become idle.

Upon receipt of the Group detachment_conf (containing the same information as the corresponding Group detachment_resp) from the ANF-ISIMM, the group visited SwMI MM shall:

- verify that ANF-ISIMM invoke id is correct, i.e. the value is the same as in the sent Group detachment_req;
- complete the (MS initiated) AI group detachment by granting the group detachment to the individual subscriber as defined in ETSI EN 300 392-2 [1], clause 16;

- remove the individual subscriber's group attachment from the G-VDB, it. In addition, the individual subscriber's group detachment act and its age information may be saved in the G-VDB. If saved, it may be used, e.g. for the operation and maintenance purposes and in the case of GDR, see clause 17; and
- if the group become detached in the group visited SwMI, remove the G-VDB record of the group and free the (V)GSSI allocated for the group in the group visited SwMI.

Then, the group visited SwMI MM shall become idle.

16.4.2.2 Case 4)

Upon receipt of the Group detachment_ind (containing the same information as the corresponding Group detachment_req) from the ANF-ISIMM, the group visited SwMI MM shall validate the group detachment. Then, if the group visited SwMI MM does not reject the group detachment the group visited SwMI MM shall continue the operation of the service as follows:

- invoke the (SwMI initiated) AI group detachment and detach the group from the individual subscriber as defined in ETSI EN 300 392-2 [1], clause 16;
- remove the individual subscriber's group attachment from the G-VDB, it. In addition, the individual subscriber's group detachment act and its age information may be saved in the G-VDB. If saved, it may be used, e.g. for the operation and maintenance purposes and in the case of GDR, see clause 17; and
- if the group becomes detached in the group visited SwMI the G-VDB of the group shall be removed and the (V)GSSI allocated for the group shall be freed.

Then, the group visited SwMI MM shall send the Group detachment_resp to the ANF-ISIMM with the following information:

- a) ANF-ISIMM invoke id: the value shall be the same as in the received Group detachment_ind;
- b) GSSI of the group;
- c) Last/Not last group detachment, which shall be either:
 - "Last group detachment" if the group has become detached in the group visited SwMI; or
 - "Not last group detachment" if the group is still attached to one or more subscribers in the group visited SwMI;
- d) ISSI of the individual subscriber that has been detached from the group and the following conditional element(s) present information element shall be set to "Present", if the MNI of the individual subscriber is also present, otherwise it shall be set to "Not present";
- e) recovery: the value shall be "No recovery";
- f) conditionally: age stamp, shall be included if the age of the recorded group detachment request is greater than zero, i.e. if the Group detachment_resp is not sent immediately upon initiation of the group detachment in the group visited SwMI MM. If included, the age stamp shall indicate in seconds the time that has elapsed since the home SwMI MM has completed the group detachment service act; and
- g) optionally: proprietary information. The content of the proprietary information is outside the scope of the present document.

Then, the group visited SwMI MM shall become idle.

Upon receipt of the Group detachment_conf (containing the same information as the corresponding Group detachment_resp) from the ANF-ISIMM, the group home SwMI MM shall:

• verify that ANF-ISIMM invoke id is correct, i.e. the value is the same as in the sent Group detachment_req;

- if the individual subscriber's group attachment is saved in the G-HDB, remove it. In addition, the individual subscriber's group detachment act and its age information may be saved in the G-HDB. If saved, it may be used, e.g. for the operation and maintenance purposes and in the case of GDR, see clause 17; and
- if the received Group detachment_ind indicated "Last group detachment", the information that the group is attached in the group visited SwMI, the group visited SwMI MNI and, if any, the group visited SwMI PISN number shall be removed from the G-HDB;
- if the received Group detachment_ind indicated "Last group detachment" and the group is a linked group where this SwMI is the linking participating SwMI, the linking controlling SwMI shall be informed as described in clause 20.

Then, the group home SwMI MM shall become idle.

16.5 Exceptional procedures

This clause defines the exceptional procedures that shall be applied if the normal operation of the group detachment service fails. These exceptional procedures may be overridden by an additional agreement between the SwMI operators (that cover the exceptional situation).

- NOTE 1: The contents of the additional agreements and their applicability in different situations are outside the scope of the present document.
- NOTE 2: All exceptional situations arising within one SwMI are outside the scope of the present document. Such exceptional cases are e.g. exceptional situations detected within the SwMI MM so that the service cannot be invoked over the ISI, if the service cannot be continued over the ISI or if there is no inter-TETRA connection permanently or temporarily available to the peer SwMI MM, etc.

Generally, the group detachment database actions as defined under the normal operation shall be carried out:

- if the Group detachment_resp and the corresponding Group detachment_conf has been exchanged between the group home and the group visited SwMI MMs; or
- if the operation of the group detachment service is completed in the group visited SwMI MM except that the sending of the Group detachment_resp and/or of the Group detachment_conf fails;
- if neither of the above mentioned conditions is met, the following exceptional procedure shall take place:
 - the SwMI MM that detects the error shall send the Group det reject_req to the ANF-ISIMM which shall deliver the corresponding Group det reject_ind to the other SwMI MM, if possible; and
 - the database updates as defined under normal operation shall be cancelled.

The Group det reject_req (and the corresponding Group det reject_ind) shall contain the following information:

- ANF-ISIMM invoke id: the value shall be the same as in the exchanged Group detachment_req and Group detachment ind;
- b) GSSI;
- c) Last/Not last group detachment, which shall be either:
 - "Last group detachment" if the group is currently not attached in the group visited SwMI; or
 - "Not last group detachment" if the group is currently still attached to one or more subscribers in the group visited SwMI;
- d) ISSI and the following conditional element(s) present information element shall be set to "Present", if the MNI of the individual subscriber is also present, otherwise it shall be set to "Not present";

- e) group detachment rejection cause, which shall be one of the following:
 - unknown error, a generic error cause, which shall be used when the other error causes are not applicable;
 - unknown individual subscriber e.g. the individual subscriber is not migrated or is not in the group visited SwMI, or there is no information of the individual subscriber in the I-HDB or in the I-VDB;
 - unknown group, e.g. the group does not exist in the group home SwMI (detected by the group home SwMI) or the group is not attached in the group visited SwMI (detected by the group visited SwMI);
 - the individual subscriber is not authorized to detach from the group;
 - unknown SwMI;
 - temporary error;
 - service not supported, e.g. service not supported for the individual subscriber or for the group;
 - the individual subscriber to be detached from the group is not reachable;
 - the individual subscriber rejects the group detachment; or
 - the age of the individual subscriber's detachment request is older than a group attachment related to the same individual subscriber; and
- f) recovery: the value shall be "No recovery";
- g) conditionally: age stamp, shall be included if the age of the recorded group detachment rejection is greater than zero, i.e. if the Group det reject_req is not sent immediately upon completion of the group detachment rejection in the SwMI MM. If included, the age stamp shall indicate in seconds the time that has elapsed since the SwMI MM completed the group detachment act; and
- h) optionally: proprietary information. The content of the proprietary information is outside the scope of the present document.

Then, if the exceptional procedure has been carried out the invoking SwMI MM may re-invoke the service until the service is successfully completed.

If a temporary failure has caused the group detachment service to fail the GDR service should be invoked as described in clause 17 to ensure that the concerned G-VDBs and G-HDBs are consistent.

Upon receipt of the Group detachment_ind, the SwMI MM shall respond positively as defined under normal operation if either of the following take place, by sending:

- if not last group detachment is requested, there is no recorded group attachment in the G-VDB for the requested ITSI; or
- if last group detachment is requested, there is no G-VDB record for the group attachment in the G-VDB for the requested GTSI.

If MNI of the individual subscriber is not known to the group visited SwMI MM, if the group visited SwMI MM detects an unrecoverable error in the received Group detachment_ind or if the operation cannot be carried out due to any other reason in the group visited SwMI MM, the group visited SwMI MM shall reject the service as defined above.

16.6 Interactions

In the case of successful or unsuccessful invocation and operation of the group detachment service, the following is valid for the interactions with the other ANF-ISIMM services:

• The group detachment service of different groups for one individual subscriber, i.e. if the individual subscriber is detached from several groups simultaneously: Shall be co-ordinated by the group home SwMI MMs and from the (ANF-ISIMM) group detachment service point of view these group detachment acts shall be invoked and co-ordinated independently across the ISI.

- The group detachment service of the same group for several individual subscribers, i.e. if the individual subscribers are detached from one group simultaneously: Shall be co-ordinated by the group visited SwMI MM and from the (ANF-ISIMM) group detachment service point of view these group detachment acts shall be invoked and co-ordinated independently across the ISI. In addition, regardless of what was indicated in the Group detachment_req and _ind, the "Last/Not last group detachment" information shall indicate whether the group is attached not after each successful or unsuccessful group detachment. Note, however, that the exchanged primitives can be received in different order from which they were sent within a very short period of time. Thus, if the group home SwMI MM receives a Group detachment_conf or Group det reject_ind with "Last group detachment" information, the group shall be considered as detached (even if a Group detachment_conf or Group det reject_ind with "Not last group detachment" information is received after that) unless a group attachment service has been successfully completed after the receipt of the primitive indicating the last group detachment.
- The group attachment service as defined in clause 15: As defined in clause 15.6 the group attachments and group detachments shall be carried out as their age stamps indicate, if included, or if the age stamp is not included, in the order that they are received. If an age difference can be detected based the age stamp information, the older act is rejected.

17 Group Database Recovery (GDR) service description - stage 1

17.1 Service definition

The GDR service enables the recovery of the group data in databases between SwMIs.

17.2 Service description

The GDR service as defined in this clause is a conditional service for SwMI MMs that support ANF-ISIMM. It shall be supported for the SwMI MM if the collocated SwMI CC supports Additional Network Feature - Inter-System Interface Group Call (ANF-ISIGC). If supported, the GDR service shall be as defined in this clause.

NOTE 1: The ANF-ISIGC is defined in ETSI EN 300 392-3-13 [10].

The GDR service shall enable both of the following across the ISI:

- The SwMI MM to recover the inconsistent group information in their databases after a faulty situation:
 - The service shall be invoked after a faulty situation which may be a full or partial system, database or connection close-down (crash). It shall be any faulty situation that have affected directly or indirectly the database services so that the group information distributed in the databases in the different SwMIs is not correct.
- The SwMI MM the means to verify (e.g. periodically) that the group information is consistent in the SwMI databases across the ISI.

The service is defined between two SwMI MMs in this clause. These two SwMI MMs shall be the invoking SwMI MM and the invoked SwMI MM and they shall carry out the service as a collaborating pair. There shall be as many of these pairs as there are SwMI MMs connected to the invoking SwMI MM, unless it is certain that the recovery is not needed across certain ISI(s). From the GDR service point of view the different collaborating pairs operate independently from each other.

The service shall comprise both of the following:

- G-HDR service: the service recovers the G-HDB e.g. if it has been affected by a fault situation;
- G-VDR service: the service recovers the G-VDB e.g. if it has been affected by a fault situation.

NOTE 2: It is possible that the SwMI MM initiates the HMM and the VMM recovery at the same time. This is needed if both the G-VDB and the G-HDB in the SwMI are affected by the faulty situation.

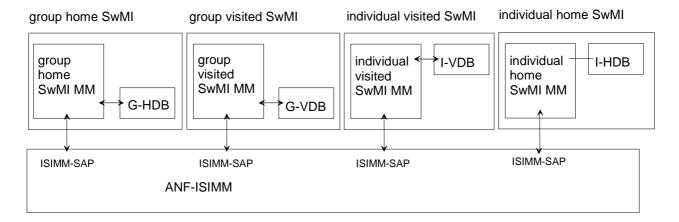
The GDR service shall apply the group attachment and the group detachment services as defined in the present document with the amendments as defined in this clause.

17.3 Service architecture

Figure 17.1 illustrates the service architecture of the GDR service.

NOTE 1: In the figure 17.1 the home SwMI is the group home SwMI.

NOTE 2: The group home SwMI contains the I-HDB only, when it is also the individual subscriber home SwMI.



NOTE: The arrows illustrate the information exchange routes of the service.

Figure 17.1: The service architecture of the GDR service

17.4 Normal procedures

17.4.1 Invocation

17.4.1.1 Invocation criteria

The GDR shall be invoked as defined in the following two cases:

- 1) G-HDR shall be invoked if both of the following are valid:
 - if there is a need to invoke the service, i.e. if either of the following is valid:
 - if there is a risk that the group information saved in the G-HDB is not consistent with the G-VDB of another SwMI; or
 - in order to verify (e.g. periodically) that the group information in the G-HDB is consistent with the G-VDB of another SwMI; and
 - if the following G-HDB information is available for each group:
 - the group numbers to be recovered (GSSIs);
 - the migration profile(s), basic and SS, of the groups; and
 - either as part of the group profile information or separately: the members of the groups and the group attachment right information.

- 2) G-VDR shall be invoked if both of the following are valid:
 - if there is a need to invoke the service, i.e. if either of the following is valid:
 - if there is a risk that the group information saved in the G-VDB is not consistent with the G-HDB of the group home SwMI; or
 - in order to verify (e.g. periodically) that the group information saved in the G-VDB is consistent with the G-HDB of the group home SwMI; and
 - if the following G-VDB information is available: At last the copy shall contain at least the GTSIs of the groups and the group attachment information, i.e. the ITSIs of the attached individual subscribers. If possible, the age stamp information of the group attachment acts shall be restored.

As stated before, the GDR service shall be invoked separately between the invoking SwMI MM and every SwMI MMs which share the ISI with the invoking SwMI MM if the above mentioned conditions are met.

17.4.1.2 Invocation of ANF-ISIMM

In case 1) the group home SwMI MM shall start the G-HDR as follows:

• the group home SwMI MM shall prepare the G-HDB ready for the G-HDR. Thus, it shall restore the latest reliable copy of the G-HDB or if such copy is not available the G-HDB records shall be cleared. If the G-HDB records are cleared, they shall be created with the following information: the group numbers to be recovered (GSSIs); the migration profile(s), basic and SS, of the groups; the members of the groups and the group attachment right information (i.e. who is allowed to attach to the group).

NOTE 1: It is assumed that each G-HDB knows its MNI.

However, the group home SwMI MM shall be able to provide the following information in the case of HMM recovery:

- if available, the real age of the migration which has been made in the group visited SwMI MM; or
- if the age of the migration is not reliably available in the group home SwMI MM, an age that is "old enough": The "old enough" age shall not be less than the real age, but may be more than the real age if the exact age cannot be determined. If the group home SwMI MM is not able to determine the real age the special "maximum age" shall be used. In other words, the "maximum age" shall be used if nothing else is available;
- the group home SwMI MM shall invoke ANF-ISIMM by issuing the HMM recovery_req with the following information:
 - a) ANF-ISIMM invoke id: the group home SwMI MM shall allocate a unique value to be used during the service instance, i.e. during the invocation and the operation of the service (carrying out one G-HDR);
 - b) recovery type: group, i.e. the recovery recovers group data (opposed to individual subscriber);
 - c) MNI of the invoking SwMI: the MNI of the group home SwMI MM;
 - d) MNI of the invoked SwMI: the MNI of the group visited SwMI MM; and
 - e) optionally: proprietary information. The content of the proprietary information is outside the scope of the present document.

In case 2) the group visited SwMI MM shall start the G-VDR as follows:

• the group visited SwMI MM shall prepare the G-VDB ready for the G-VDR. Thus, it shall restore the latest reliable copy of the G-VDB. The copy shall contain at least the following information of the groups: the GTSI of the group and the group attachment information, i.e. the ITSIs of the attached individual subscribers. If possible, the age stamp information of the group attachment acts shall be restored;

- NOTE 2: As the G-VDB is used as starting point to detect whether the individual subscriber is attached to a group a restored copy of the G-VDB is needed. The information in the restored G-VDB need not be fully up-to-date as long as the age or time stamps are valid, see below. Consequently, the G-VDB information is validated and, if needed, corrected during the VMM recovery.
- NOTE 3: The G-VDR is able to retrieve the group attachments which are sent to the group home SwMI MM and saved in the G-HDB. Consequently, the group visited SwMI MM may complement the G-VDR by the AI actions as defined in ETSI EN 300 392-2 [1], clause 16, e.g. by using the group reporting in order to improve the reliability of its knowledge of the individual subscriber's group attachment(s).
- the group visited SwMI MM shall invoke ANF-ISIMM by issuing the VMM recovery_req with the following information:
 - a) ANF-ISIMM invoke id: the group visited SwMI MM shall allocate a unique value to be used during the service instance, i.e. during the invocation and the operation of the service (carrying out one G-VDR);
 - b) recovery type: recovery type: group, i.e. the recovery recovers group data (opposed to individual subscriber);
 - c) MNI of the invoking SwMI: the MNI of the group visited SwMI MM;
 - d) MNI of the invoked SwMI: the MNI of the group home SwMI MM; and
 - e) optionally: proprietary information. The content of the proprietary information is outside the scope of the present document.

17.4.2 Operation (applicable for cases 1) and 2) unless otherwise stated)

17.4.2.1 Verification of age information

It is assumed that the SwMI MMs save the age or the time related to the group attachment acts and, optionally, to the group detachment acts in the collocated I-HDB and I-VDB. However, the SwMI MM may need to invoke the GDR when its capabilities to retrieve the age information has been affected, and thus, it may not be able to derive the correct age of some or all of the recorded group attachment acts. However, in the case of G-HDR (case 1)), the group home SwMI MM shall be able to provide the information as follows for each group attachment (which has not been removed):

- if available, the real age of the group attachment which has been made in the group visited SwMI MM; or
- if the age of the group attachment is not reliably available in the group home SwMI MM, an age that is "old enough": the "old enough" age shall not be less than the real age, but may be more than the real age if the exact age cannot be determined. If the group home SwMI MM is not able to determine the real age the special "maximum age" shall be used. In other words, the "maximum age" shall be used if nothing else is available.

However, in the case of G-VDR (case 2)), the group visited SwMI MM shall be able to provide the information as follows for each group attachment (which has not been removed):

- if available, the real age of the group attachment which has been made in a group visited SwMI MM; or
- if the age of the group attachment is not reliably available in the group visited SwMI MM, an age that is "old enough": The "old enough" age shall not be less than the real age, but may be more than the real age if the exact age cannot be determined. If the group visited SwMI MM is not able to determine the real age the special "maximum age" shall be used.

Depending on the implementation, the ensuring of the correctness of the age stamp information may be done e.g. in one of the following ways:

• if absolute time is saved to indicate the age in the acts, that information shall be used as it is recorded;

• if relative time is used, it shall be ensured that the needed age difference additions shall be made as applicable to ensure that the age information is either correct or not less than the true age of the acts. Thus, the SwMI MM shall ensure that the duration of the faulty situation is included in the time information. In addition, the length of the interval for saving the back-up copies may need to be added to the ages, too, if such back-up copy is used and if it is likely that the faulty situation did not start imminently after the back-up copy was saved.

17.4.2.2 The group visited SwMI MM receives the G-HDR indication

This clause is applicable only for case 1).

Upon receipt of the HMM recovery_ind (containing the same information as the corresponding HMM recovery _req) from the ANF-ISIMM, the group visited SwMI MM shall record the ANF-ISIMM invoke id and verify that it can support the G-HDR service. The group visited SwMI MM shall be able to support the G-HDR service if the G-VDB is in a consistent state.

Then, the group visited SwMI MM shall send the HMM recovery_resp to the ANF-ISIMM with the following information:

- a) ANF-ISIMM invoke id: the value shall be the same as in the received HMM recovery_ind;
- b) recovery type: group, i.e. the recovery recovers group data (opposed to individual subscriber);
- c) MNI (group home SwMI MM): MNI of the invoking SwMI;
- d) MNI (group visited SwMI MM): MNI of the invoked SwMI; and
- e) optionally: proprietary information. The content of the proprietary information is outside the scope of the present document.

Upon receipt of the HMM recovery_conf (corresponding to the HMM recovery_resp) from the ANF-ISIMM, the group home SwMI MM shall consider the G-HDR service as started, and it shall be ready to recover the virtual service primitives of the G-HDR service as defined in this clause.

17.4.2.3 The group home SwMI MM receives the G-VDR indication

This clause is applicable only for case 2).

Upon receipt of the VMM recovery_ind (containing the same information as the corresponding VMM recovery _req) from the ANF-ISIMM, the group home SwMI MM shall record the ANF-ISIMM invoke id and verify that it can support the G-VDR service. The group home SwMI MM shall be able to support the G-VDR service if the G-HDB is in a consistent state.

Then, the group home SwMI MM shall send the VMM recovery_resp to the ANF-ISIMM with the following information:

- a) ANF-ISIMM invoke id: the value shall be the same as in the received VMM recovery_ind;
- b) recovery type: recovery type: group, i.e. the recovery recovers group data (opposed to individual subscriber);
- c) MNI (group visited SwMI MM): MNI of the invoking SwMI;
- d) MNI (group home SwMI MM): MNI of the invoked SwMI; and
- e) optionally: proprietary information. The content of the proprietary information is outside the scope of the present document.

Upon receipt of the VMM recovery_conf (corresponding to the VMM recovery_resp) from the ANF-ISIMM, the group visited SwMI MM shall consider the G-VDR service as started.

17.4.2.4 The virtual group attachment and detachment

Before sending the first virtual group attachment, the group visited SwMI MM shall set the starting point for the scanning in the G-VDB. The starting point shall indicate the first recovered record in the G-VDB. The starting point may be any record in the G-VDB as the group visited SwMI MM may scan the G-VDB in any order. E.g. the GDR may be invoked simultaneously with the IDR (as defined in clause 14), and the group attachments (and detachments) may be sent consecutively for each individual subscriber. However, all group records that have the group home SwMI MM as the group home SwMI MM shall be recovered as defined in this clause once. Thus, the virtual group attachment, i.e. GDR related group attachment, shall be sent for any group attachment that is recorded in the G-VDB. In addition, if the group detachments are saved in the G-VDB, the virtual group detachment may be invoked corresponding to these group detachments.

If the starting point has been selected, the group visited SwMI MM shall select the first or next record from the G-VDB (where the group home SwMI MM is the invoking SwMI MM), and according to the record shall either send the virtual group attachment or detachment as follows:

- Virtual group attachment:
 - if this is the first virtual group attachment for the group **during the G-HDR**: The service shall take place as defined in case 1) in clause 15.4 with the following exceptions:
 - the service shall be invoked based on the information saved in the G-VDB as it was received from the subscriber in the AI as an AI group attachment request;
 - the exchanged primitives shall contain the following information:
 - o recovery: the value shall be "Recovery"; and
 - the age stamp is normally always included in the case of recovery, as it is not likely that the virtual group attachment is sent upon receipt of the original group attachment; and
 - the group visited SwMI MM may invoke the (SwMI initiated) AI group attachment service to ensure that the corresponding group attachment information in correct in the MS;
 - if at least one virtual group attachment has been sent before this one for the group **during the G-HDR**: as applicable, according to one of the cases 2) to 4) in clause 15.4 with the following exceptions:
 - the service shall be invoked based on the information saved in the G-VDB as it was received from the subscriber in the AI as an AI group attachment request;
 - the exchanged primitives shall contain the following information:
 - o recovery: the value shall be "Recovery"; and
 - the age stamp is normally always included in the case of recovery, as it is not likely that the virtual group attachment is sent upon receipt of the original group attachment; and
 - the group visited SwMI MM may invoke the (SwMI initiated) AI group attachment service to ensure that the corresponding group attachment information in correct in the MS.
- Virtual group detachment: as applicable, according to one of the cases 1) to 3) in clause 16.4 depending on the invocation criteria. However, the exchanged primitives shall contain the following information:
 - the service shall be invoked based on the information saved in the G-VDB as it was received from the subscriber in the AI as an AI group attachment request, except that the "last/not last group detachment" information shall correspond to the current group detachment situation for the group in the group visited SwMI MM;
 - the exchanged primitives shall contain the following information:
 - recovery: the value shall be "Recovery"; and
 - the age stamp is normally always included in the case of recovery, as it is not likely that the virtual group detachment is sent upon receipt of the original group detachment; and

• the group visited SwMI MM may invoke the (SwMI initiated) AI group detachment service to ensure that the corresponding group attachment information in correct in the MS.

17.4.2.5 The iteration

Upon completion of the virtual group attachment or detachment service, the group visited SwMI MM shall continue the execution of the recovery service. Thus, the group visited SwMI MM shall detect the information of the next recorded attachment or, if saved, group detachment or if all group attachments and detachments in the record have been recovered, the next record shall be selected from the G-VDB as defined in clause 17.4.2.4 and continue as defined in that clause.

Then, the group visited SwMI MM shall continue the iteration as defined in this clause until the G-VDB is scanned through, i.e. when the virtual group attachments and, if supported, group detachments are carried out for all the group records in the G-VDB that have the peer SwMI MM as the group home SwMI MM.

During the recoveries, the SwMI MMs may control the pace in which the recovery related messages are sent by delaying the sending of the primitives, so that the recovery does not disturb any non-recovery related services. However, if such delays take place, the SwMI MM shall add the delay to value of the age stamp.

17.4.2.6 The completion of the GDR

17.4.2.6.1 G-HDR

In case 1), when the records in the G-VDB have been scanned through the following shall take place.

The group visited SwMI MM shall send the HMM recovery completed_req to ANF-ISIMM with the following information:

- a) ANF-ISIMM invoke id: the value shall be the same as in the received HMM recovery ind;
- b) recovery type: group, shall indicate that the HMM recovery has recovered the group data;
- c) MNI (group home SwMI MM): MNI of the invoking SwMI;
- d) MNI (group visited SwMI MM): MNI of the invoked SwMI; and
- e) optionally: proprietary information. The content of the proprietary information is outside the scope of the present document.

Then, the group visited SwMI MM shall become idle.

Upon receipt of the HMM recovery completed_ind (containing the same information as the corresponding HMM recovery completed_req), the group home SwMI MM shall verify if it has any recorded group attachments which should have been recovered but which have not. In other words, if there are any group attachments in the G-HDB which are made in the group visited SwMI MM that was the invoked group visited SwMI MM and for which the virtual group attachment has not been done, the group home SwMI MM shall invoke the group home SwMI MM initiated group attachment for these services as defined in cases 5) or 6), as applicable, in clause 15.4 with the following exceptions:

- recovery: the value shall be "Recovery" in the exchanged primitives; and
- the age stamp is normally always included in the exchanged primitives in the case of recovery, as it is not likely that the virtual group detachment is sent upon receipt of the original group detachment.

17.4.2.6.2 G-VDR

In case 2), when the records in the G-VDB have been scanned through the following shall take place.

The group visited SwMI MM shall send the VMM recovery completed_req to ANF-ISIMM with the following information:

- a) ANF-ISIMM invoke id: the value shall be the same as in the send VMM recovery_req;
- b) recovery type: group, shall indicate that the VMM recovery has recovered the group data;

- c) MNI (group visited SwMI MM): MNI of the invoking SwMI;
- d) MNI (group home SwMI MM): MNI of the invoked SwMI; and
- e) optionally: proprietary information. The content of the proprietary information is outside the scope of the present document.

Then, the group visited SwMI MM shall become idle.

Upon receipt of the VMM recovery completed_ind (containing the same information as the corresponding VMM recovery completed_req), the group home SwMI MM either becomes idle or it may verify if it has any group attachments and, optionally, group detachments recorded as valid in the invoking group visited SwMI MM but which have not been recovered. If any such group attachments exist, the group home SwMI MM may invoke the group home SwMI MM initiated group attachment service for the recorded group attachments as defined in cases 5) or 6), as applicable, in clause 15.4 with the following exceptions:

- recovery: the value shall be "Recovery" in the exchanged primitives;
- the age stamp is normally always included in the exchanged primitives in the case of recovery, as it is not likely that the virtual group attachment is sent upon receipt of the original group attachment.

Optionally, the group home SwMI MM may invoke the group home SwMI MM initiated group detachment service for the recorded group detachments as defined in case 4) in clause 16.4 with the following exceptions:

- recovery: the value shall be "Recovery" in the exchanged primitives; and
- the age stamp is normally always included in the exchanged primitives in the case of recovery, as it is not likely that the virtual group detachment is sent upon receipt of the original group detachment.

17.5 Exceptional procedures

This clause defines the exceptional procedures that shall be applied if the normal operation of the GDR service fails. The exceptional procedures as defined for the GDR services are applicable for the GDR service when these services are invoked as part of the GDR service.

The exceptional procedures as defined in this clause may be overridden by an additional agreement between the SwMI operators (that cover the exceptional situation), see note 1.

- NOTE 1: The contents of the additional agreements and their applicability in different situations are outside the scope of the present document.
- NOTE 2: All exceptional situations arising within one SwMI are outside the scope of the present document. Such exceptional cases are e.g. exceptional situations detected within the SwMI MM if the service cannot be invoked over the ISI, if the service cannot be continued or if there is no inter-TETRA connection permanently or temporarily available to the peer SwMI MM, etc.

Upon receipt of the HMM recovery_ind, the group visited SwMI MM shall reject the G-HDR if its own G-VDB is not in a consistent state, i.e. if it considers that the contents of its G-VDB cannot be trusted. If the group visited SwMI MM rejects the G-HDR it shall send the HMM recovery reject_req to ANF-ISIMM with the following information:

- a) ANF-ISIMM invoke id: the value shall be the same as in the received HMM recovery_ind;
- b) MNI (group home SwMI MM): MNI of the invoking SwMI;
- c) MNI (group visited SwMI MM): MNI of the invoked SwMI;
- d) recovery rejection cause, which shall be one of the following:
 - unknown error: a generic error cause, which shall be used when the other error causes are not applicable;
 - unknown SwMI;
 - temporary error; or
 - own database not consistent; and

e) optionally: proprietary information. The content of the proprietary information is outside the scope of the present document.

If the G-HDR rejection cause is "unknown SwMI" the group home SwMI MM may re-invoke the service up to two times in order to (try to) complete the service successfully. However, if the G-HDR rejection cause is "temporary error" the group visited SwMI MM shall invoke the G-VDR service to recover its G-VDB, and thus, the group home SwMI MM shall not re-invoke the G-HDR service against the group visited SwMI MM.

Upon receipt of the VMM recovery_ind, the group home SwMI MM shall reject the G-VDR if its own G-HDB is not in a consistent state, i.e. if it considers that the contents of its G-VDB cannot be trusted. If the group visited SwMI MM rejects the G-VDR it shall send the VMM recovery reject_req to ANF-ISIMM with the following information:

- a) ANF-ISIMM invoke id: the value shall be the same as in the received VMM recovery_ind;
- b) MNI (group home SwMI MM): MNI of the invoked SwMI;
- c) MNI (group visited SwMI MM): MNI of the invoking SwMI;
- d) recovery rejection cause, which shall be one of the following:
 - unknown error: a generic error cause, which shall be used when the other error causes are not applicable;
 - unknown SwMI;
 - temporary error; or
 - own database not consistent; and
- e) optionally: proprietary information. The content of the proprietary information is outside the scope of the present document.

If the G-VDR rejection cause is "unknown SwMI" the group visited SwMI MM may re-invoke the service up to two times in order to (try to) complete the service successfully. However, if the G-VDR rejection cause is "temporary error" the group visited SwMI MM shall invoke the G-VDR service to recover its G-VDB, and thus, the group home SwMI MM shall not re-invoke the G-HDR service against the group visited SwMI MM.

If the sending of the G-HDR completed_req or the G-VDR completed_req fails and the sending SwMI MM detects that it shall re-send it up to two times. If a SwMI MM receives the G-HDR completed_ind or the G-VDR completed_ind which it cannot accept (e.g. fails to decode, or does not recognize the sending SwMI MM), it shall discard the primitive.

18 Group linking/unlinking service description - stage 1

18.1 Service definition

The group linking/unlinking service enables the dynamic linking and unlinking of groups across the ISI. Group linking provide the ability that subscribers from different SwMIs can communicate after attachment to groups which are linked with this service. Group unlinking provides the ability to removes the linking of groups when communication between them is no longer required.

NOTE: It is also possible to statically link groups based on bilateral agreements, but this is not part of the present document.

Upon forming the group linking, all group calls made to one of the linked groups result in a combined group call consisting of all group members of the linked groups. Upon removing the group linking, the group linking is removed and the group calls to the groups shall be made independently of each other.

18.2 Service description

The group linking/unlinking service is an optional service for SwMI MMs. If supported, the service shall be as defined in this clause.

The group linking/unlinking service shall enable the following across the ISI:

- the linking of groups, i.e. the forming of a group linking in order to join the members of the groups to one combined group call when group calls to any of the groups are invoked; and
- the unlinking of the linked groups, i.e. the removal of a previously made group linking.

NOTE 1: The term group linking refers to a set of groups which are linked together.

NOTE 2: The group call is defined in ETSI EN 300 392-3-13 [10].

The group linking act shall originate in the linking controlling SwMI MM. The linking controlling SwMI MM shall co-ordinate and keep track of the group linking amongst the linking participating SwMI MMs. The linking controlling SwMI MM shall be the group home SwMI MM of one of the groups to be linked. In addition, the linking controlling SwMI shall be the controlling SwMI of the combined group calls.

The linking participating SwMI MM shall carry out the group linking of one group in co-operation with the linking controlling SwMI MM. The linking participating SwMI MM shall be the group home SwMI MM of that group. Consequently, there shall be as many linking participating SwMI MMs as there are groups to be linked. In addition, in order for the ANF-ISIMM to be invoked across the ISI, at least two of the linking participating SwMI MMs shall have a different MNI.

The group unlinking act shall either originate in the linking controlling SwMI MM or in any of the linking participating SwMI MMs. The latter is called remote unlinking service in the present document. If the group unlinking act is originated in the linking participating SwMI MM, the remote group unlinking request is routed to the linking controlling SwMI MM.

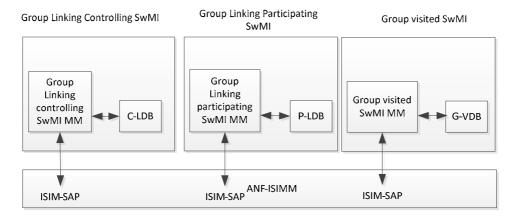
The linking controlling SwMI MM shall co-ordinate the group unlinking amongst the linking participating SwMI MMs. The linking participating SwMI MM shall carry out the group unlinking of the group in the group home SwMI of the group. Consequently, there shall be as many linking participating SwMI MMs as there are groups to be unlinked.

The group linking or group unlinking acts shall not affect any ongoing calls.

A group linking shall contain two to five groups that are linked together. However, one group may be part of at most one group linking at a time.

18.3 Service architecture

Figure 18.1 illustrates the service architecture of the group linking/unlinking service. The ANF-ISIMM offers group linking/unlinking services between the group linking controlling SwMI MM and the group linking participating SwMI MMs across the ISIs through the ISIMM-SAPs.



NOTE: There shall be one group linking controlling SwMI MM and one to many group linking participating SwMI MMs.

Figure 18.1: The service architecture of the group linking/unlinking service

18.4 Normal procedures

18.4.1 Invocation

18.4.1.1 Invocation criteria

ANF-ISIMM shall be invoked in one of the following cases:

- 1) A request for group linking service has been initiated in the linking controlling SwMI MM.
- 2) A request for group unlinking service has been initiated in the linking controlling SwMI MM.
- 3) A request for remote group unlinking service has been initiated in a linking participating SwMI MM.

NOTE: The definition of the intra-SwMI requests for group linking, group unlinking and remote group unlinking services are outside the scope of the present document.

In all cases, the service invocation shall involve at least two groups of which the group home is different. E.g. in case 1), at least two groups shall be requested to be linked together and the MNIs of at least two of the groups shall be different.

18.4.1.2 Invocation of ANF-ISIMM

18.4.1.2.1 Case 1) - group linking service - Sending of Linking_req

Upon request for group linking service, the linking controlling SwMI MM shall send the Linking_req to ANF-ISIMM for each group (GTSI) that is to be included in the group linking. The Linking_req shall contain the following information:

- a) ANF-ISIMM invoke id: the linking controlling SwMI MM shall allocate a unique value to be used during the service instance, i.e. during the invocation and operation of the service, between the linking controlling SwMI MM and one linking participating SwMI MM;
 - a different ANF-ISIMM invoke id shall be allocated to be used between the linking controlling SwMI MM and one linking participating SwMI MM. The linking controlling SwMI MM shall keep track of the used values and shall be able to associate them to the corresponding group linking instance;
- b) GSSI (linked group): the GSSI of the group to be linked;
- c) MNI (linked group): the MNI of the group to be linked. The MNI shall also be the MNI of the linking participating SwMI MM;

- d) GSSI (linking controlling group): the GSSI of the linking controlling group. The GSSI and the corresponding MNI shall identify the group linking;
- e) MNI (linking controlling group): the MNI of the linking controlling group. The MNI shall also be the MNI of the linking controlling SwMI MM;
- f) number of other linked groups: the element shall have a value from zero to three (0 to 3). The element shall indicate the number of "Other linked group" elements following this element in the primitive;
- g) conditionally: other linked group. The element shall appear as many times as indicated by the element "Number of other linked groups following". Each element shall identify a group that will be included in the group linking. The element shall contain the following sub-elements:
 - GSSI (other linked group); and
 - MNI (other linked group);

all groups that are included in the group linking shall be included as "Other linked groups" except the groups included already in the primitive;

NOTE: The purpose of the element is to indicate the groups to be included in the group linking to the linking participating SwMI MM.

h) optionally: proprietary information. The content of the proprietary information is outside the scope of the present document.

18.4.1.2.2 Case 2) - group unlinking service

Upon request for group unlinking service, the linking controlling SwMI MM shall send the Unlinking_req to ANF-ISIMM for each group (GTSI) that is linked in the group linking. The Unlinking_req shall contain the following information:

- ANF-ISIMM invoke id: the linking controlling SwMI MM shall allocate a unique value to be used during the service instance, i.e. during the invocation and operation of the service, between the linking controlling SwMI MM and one linking participating SwMI MM;
 - a different ANF-ISIMM invoke id shall be allocated to be used between the linking controlling SwMI MM and one linking participating SwMI MM. The linking controlling SwMI MM shall keep track of the used values and shall be able to associate them to the corresponding group unlinking instance;
- b) GSSI (linked group): the GSSI of the group to be unlinked;
- c) MNI (linked group): the MNI of the group to be unlinked. The MNI shall also be the MNI of the linking participating SwMI MM;
- d) GSSI (linking controlling group): the GSSI of the group linking to be removed;
- e) MNI (linking controlling group): the MNI of the group linking to be removed;
- f) optionally: proprietary information. The content of the proprietary information is outside the scope of the present document.

18.4.1.2.3 Case 3) - remote group unlinking service

Upon request for remote group unlinking service, the linking participating SwMI MMs shall send the Remote unlinking_req to ANF-ISIMM with the following information:

- a) ANF-ISIMM invoke id: the linking participating SwMI MM shall allocate a unique value to be used during the service instance, i.e. during the invocation and operation of the service, between the linking controlling SwMI MM and the linking participating SwMI MM;
- b) GSSI (linked group): the GSSI of the linked group associated to the linking participating SwMI MM requesting the remote unlinking;

- c) MNI (linking participating SwMI MM): the MNI of the linking participating SwMI MM requesting the remote unlinking;
- d) GSSI (linking controlling group): the GSSI of the linked group linking controlling SwMI to be removed;
- e) MNI (linking controlling group): the MNI of the linked group linking controlling SwMI to be removed;
- f) optionally: proprietary information. The content of the proprietary information is outside the scope of the present document.

18.4.2 Operation

18.4.2.1 General

The actions defined in this clause for the linking participating SwMI MM shall take place in each linking participating SwMI MM.

18.4.2.2 Case 1) - group linking service

18.4.2.2.1 First phase of group linking service

Upon receipt of the Linking_ind (containing the same information as the corresponding Linking_req) from the ANF-ISIMM, the linking participating SwMI MM shall verify whether the group to be linked (as defined in parameters b) and c) in the received Linking_ind) may be linked. The verification shall consist of at least checking that the group is not linked already.

If the group linking is not rejected, the linking participating SwMI MM shall send the Linking_resp with the following information:

- a) ANF-ISIMM invoke id: the value shall be the same as in the received Linking_ind;
- b) GSSI (linked group): the GSSI of the group to be linked. The value shall be the same as in the received Linking_ind;
- c) MNI (linked group): the MNI of the group to be linked. The value shall be the same as in the received Linking_ind;
- d) GSSI (linking controlling group): the GSSI of the linking controlling group. The value shall be the same as in the received Linking_ind;
- e) MNI (linking controlling group): the MNI of the linking controlling group. The value shall be the same as in the received Linking_ind;
- f) number of group visiting SwMIs. The element shall have a value from zero to three (0 to 3). The element shall indicate the number of "group visiting SwMI" elements following this element in the primitive;
- g) conditionally: group visiting SwMIs. The element shall appear as many times as indicated by the element "Number of visiting SwMIs". Each element shall identify a SwMI where members of the linked group have migrated and attached too. The element shall contain the following sub-elements:
 - MNI (group visiting SwMI);
 - PISN number (group visiting SwMI optional element);

NOTE 1: The purpose of the element is to indicate all participating SwMIs that are intended to be included when a group call is set-up by the linking controlling SwMI to the linked group.

h) optionally: the length of the PISN number of the linking participating SwMI MM and the PISN number. If included, the linking controlling SwMI MM shall save and use the PISN number for addressing purposes over the ISI; and

- NOTE 2: The PISN number may be used to indicate the preferred gateway if the linking participating SwMI MM has several E1 based ISI gateways with different numbers. The different gateways may be used e.g. to traffic load purposes or to optimize distances in the case of a wide area SwMI.
- i) optionally: proprietary information. The content of the proprietary information is outside the scope of the present document.

If the linking participating SwMI MM rejects the group linking it shall reject group linking upon receipt of the Linking_ind (and send Linking reject_req as defined in clause 18.5). In other words, the linking participating SwMI MM may not reject the group linking after sending the Linking_resp.

18.4.2.2.2 Second phase of group linking service

Upon receipt of the Linking_conf (containing the same information as the corresponding Linking_resp) from the ANF-ISIMM for all the sent Linking_reqs, the linking controlling SwMI MM shall verify that there are at least two groups to be linked and that their MNIs are different; if not, the group linking is cancelled (rejected) and the actions shall continue as defined in clause 18.6.

If there are at least two groups to be linked which have a different MNI, the linking controlling SwMI MM shall send the Linking command_req to the ANF-ISIMM corresponding to each group to be linked. The Linking command_req shall contain the following information:

- a) ANF-ISIMM invoke id: the value shall be the same as in the sent Linking_req;
- b) GSSI (linked group): the GSSI of the group to be linked. The value shall be the same as in the sent Linking_req;
- c) MNI (linked group): the MNI of the group to be linked. The value shall be the same as in the sent Linking_req;
- d) GSSI (linking controlling group): the GSSI of the linking controlling group. The value shall be the same as in the sent Linking_req;
- e) MNI (linking controlling group): the MNI of the linking controlling group. The value shall be the same as in the sent Linking_req;
- f) number of other linked groups: the element shall have a value from zero to three (0 to 3). The element shall indicate the number of "Other linked group" elements following this element in the primitive;
 - the value of the element may be equal or less than the value in the Linking_req. The value shall be less if either the linking participating SwMI MM has excluded one of more groups from the group linking or if one or more linking participating SwMI MM has rejected the group linking;
- g) conditionally: other linked group. The element shall appear as many times as indicated by the element "Number of other linked groups". Each element shall identify a group that will be included in the group linking. The element shall contain the following sub-elements:
 - GSSI (other linked group); and
 - MNI (other linked group);

all groups that are included in the group linking shall be included as "Other linked groups" except the groups included already in the primitive;

NOTE: The purpose of the element is to indicate the groups to be included in the group linking to the linking participating SwMI MM.

h) optionally: proprietary information. The content of the proprietary information is outside the scope of the present document.

Upon receipt of the Linking command_ind (containing the same information as the corresponding Linking command_req) from the ANF-ISIMM, the linking participating SwMI MM shall create the P-LDB record holding the information that the group is linked. The linking participating SwMI shall then inform each group visiting SwMI were its group members have successfully attached, that the group is now linked. The Linking info_req shall be sent to these SwMI(s). The Linking info_req shall contain the following information:

- a) ANF-ISIMM invoke id: the value shall be the same as in the received Linking_ind;
- b) Linking information: linked;
- c) GSSI (linked group): the GSSI of the group to be linked. The value shall be the same as in the received Linking_command_ind;
- d) MNI (linked group): the MNI of the group to be linked. The MNI shall also be the MNI of the linking participating SwMI MM. The value shall be the same as in the received Linking_command_ind;
- e) GSSI (linking controlling group): the GSSI of the linking controlling group. The value shall be the same as in the received Linking_command_ind;
- f) MNI (linking controlling group): the MNI of the linking controlling group. The value shall be the same as in the received Linking_command_ind;
- g) optionally: proprietary information. The content of the proprietary information is outside the scope of the present document.

Upon reception of the Linking_info_ind from ANF-ISIMM, the group visiting SwMI shall store the received linking information in the G-VDB. This information shall be used by the group visiting SwMI to direct a group call set-up request to the linked group, to the linking controlling SwMI.

The group visiting SwMI MM shall then become IDLE.

Once all group visiting SwMIs have been informed of the group linking, the linking participating SwMI MM shall send the Linking command_resp to the ANF-ISIMM indicating that the group linking has been completed. The Linking command_resp shall contain the following information:

- a) ANF-ISIMM invoke id: the value shall be the same as in the received Linking_ind;
- b) GSSI (linked group): the GSSI of the group to be linked. The value shall be the same as in the received Linking_ind;
- c) MNI (linked group): the MNI of the group to be linked. The MNI shall also be the MNI of the linking participating SwMI MM. The value shall be the same as in the received Linking_ind;
- d) GSSI (linking controlling group): the GSSI of the linking controlling group. The value shall be the same as in the received Linking_ind;
- e) MNI (linking controlling group): the MNI of the linking controlling group. The value shall be the same as in the received Linking_ind;
- f) optionally: proprietary information. The content of the proprietary information is outside the scope of the present document.

Then, the linking participating SwMI MM shall become idle and the group linking shall be effective.

Upon receipt of the Linking command_confs (containing the same information as the corresponding Linking command_resp) corresponding to the sent Linking command_reqs from the ANF-ISIMM, the linking controlling SwMI MM shall create the C-LDB record indicating that the group is linked. Then, the linking controlling SwMI MM shall become idle and the group linking shall become effective.

The group linking act shall not affect any ongoing calls nor the existence of any ongoing calls shall not affect the group linking act.

18.4.2.3 Case 2) - group unlinking service

Upon receipt of the Unlinking_ind (containing the same information as the corresponding Unlinking_req) from the ANF-ISIMM, the linking participating SwMI MM shall unlink the group by removing the P-LDB record of the indicated group. The unlinking of the group does not affect any ongoing calls. The linking participating SwMI shall then inform each visiting SwMI were its group members are located and attached, that the group linking has been removed. The Linking info_req shall be sent to these SwMI(s). The Linking info_req shall contain the following information:

- a) ANF-ISIMM invoke id: the value shall be the same as in the received Linking_ind;
- b) Linking information: unlinked;
- c) GSSI (linked group): the GSSI of the group to be linked. The value shall be the same as in the received Linking_command_ind;
- d) MNI (linked group): the MNI of the group to be linked. The MNI shall also be the MNI of the linking participating SwMI MM. The value shall be the same as in the received Linking_command_ind;
- e) GSSI (linking controlling group): the GSSI of the linking controlling group. The value shall be the same as in the received Linking command ind;
- f) MNI (linking controlling group): the MNI of the linking controlling group. The value shall be the same as in the received Linking command ind:
- g) optionally: proprietary information. The content of the proprietary information is outside the scope of the present document.

Upon reception of the Linking_info_ind from ANF-ISIMM, the group visiting SwMI shall remove the linking information from the G-VDB. The group visiting SwMI MM shall then become IDLE.

Once all visiting SwMIs have been informed of the group linking, the linking participating SwMI MM shall confirm the group unlinking by sending the Unlinking_resp to ANF-ISIMM with the following information:

- a) ANF-ISIMM invoke id: the value shall be the same as in the received Unlinking_ind;
- b) GSSI (linked group): the GSSI of the group that has been unlinked. The value shall be the same as in the received Unlinking ind;
- c) MNI (linked group): the MNI of the group that has been unlinked. The value shall be the same as in the received Unlinking ind;
- d) GSSI (linking controlling group): the GSSI of the group linking being removed. The value shall be the same as in the received Unlinking_ind;
- e) MNI (linking controlling group): the MNI of the group linking being removed. The value shall be the same as in the received Unlinking_ind;
- f) optionally: proprietary information. The content of the proprietary information is outside the scope of the present document.

Then, the linking participating SwMI MM shall return to idle.

Upon receipt of the Unlinking_resps (containing the same information as the corresponding Unlinking_reqs) from the ANF-ISIMM for all the sent Unlinking_reqs, the linking controlling SwMI MM shall remove the C-LDB record and the group linking shall be considered as removed.

Then, the linking controlling SwMI MM shall return to idle.

18.4.2.4 Case 3) - remote group unlinking service

Upon receipt of the Remote unlinking_ind (containing the same information as the corresponding Remote unlinking_req) from the ANF-ISIMM, the linking controlling SwMI MM shall remove the unlinking by sending the Unlinking_req to all GTSIs that are linked in the group linking. The Unlinking_req shall contain the following information:

- a) ANF-ISIMM invoke id. the value shall be:
 - for the linking participating SwMI MM that requested the group linking: The same as in the received Remote unlinking_ind; and
 - for the other linking participating SwMI MMs: The linking controlling SwMI MM shall allocate a new value to be used during the service instance, i.e. during the invocation and operation of the service, between the linking controlling SwMI MM and each linking participating SwMI MM;
- b) GSSI (linked group): the GSSI of the group to be unlinked;
- c) MNI (linked group): the MNI of the group to be unlinked. The MNI shall also be the MNI of the linking participating SwMI MM;
- d) GSSI (linking controlling group): the GSSI of the group linking to be removed;
- e) MNI (linking controlling group): the MNI of the group linking to be removed;
- f) optionally: proprietary information. The content of the proprietary information is outside the scope of the present document.

Then, the case 3) shall continue as defined in clause 18.4.2.3.

18.5 Exceptional procedures

18.5.1 General

This clause defines the exceptional procedures that shall be applied if the normal operation of the group linking or group unlinking service fails.

NOTE: All exceptional procedures that take place within one SwMI are outside the scope of the present document. Such exceptional procedures are e.g. exceptional procedures if the service cannot be invoked over the ISI or if there is no inter-TETRA connection permanently or temporarily available to the peer SwMI MM, etc.

18.5.2 Case 1) - group linking service

Generally, if the Linking command_resp and the Linking command_conf have been exchanged between the linking participating SwMI MM and the linking controlling SwMI MM the group linking shall be considered as completed, and the group linking shall exist. However, if the operation fails before the exchange of the Linking command_resp and Linking command_conf the group linking act shall be considered as failed, and the group linking shall not exist. In addition, the following shall take place:

- the rejection shall be indicated across the ISI in either of the following ways:
 - upon receipt of the Linking_ind (but before sending the Linking_resp), by the linking participating SwMI MM: The linking participating SwMI MM it shall send the Linking reject_req to the ANF-ISIMM which shall deliver the corresponding Linking reject_ind to the linking controlling SwMI MM, if possible; or
 - upon receipt of the Linking_conf (but before sending the Linking command_req), by the linking controlling SwMI MM: if the rejection is detected by the linking controlling SwMI MM it shall send the Linking reject_req to the ANF-ISIMM which shall deliver the corresponding Linking reject_ind to the linking participating SwMI MM, if possible;

• the database updates as defined under normal operation shall be cancelled in the P-LDB in the C-LDB.

The Linking reject req (and the corresponding Linking reject ind) shall contain the following information:

- a) ANF-ISIMM invoke id: the value shall be the same as in the sent or received Linking_ind;
- b) GSSI (linked group): the GSSI of the group of which the linking has been rejected. The value shall be the same as in the sent or received Linking_ind;
- c) MNI (linked group): the GSSI of the group of which the linking has been rejected. The MNI shall also be the MNI of the linking participating SwMI MM. The value shall be the same as in the sent or received Linking_ind;
- d) GSSI (linking controlling group): the GSSI of the requested group linking. The value shall be the same as in the sent or received Linking_ind;
- e) MNI (linking controlling group): the MNI of the requested group linking. The value shall be the same as in the sent or received Linking_ind;
- f) linking rejection cause, which shall be one of the following as applicable:
 - unknown error, a generic error cause, which shall be used when the other error causes are not applicable;
 - unknown group, if the group that was requested to be linked does not exist;
 - unknown linking controlling group, if the participating SwMI MM does not recognize the linking controlling group;
 - not authorized, if the group linking is not allowed for the group;
 - unknown SwMI;
 - temporary error, the group linking service is not temporarily available; or
 - service not supported, e.g. service not supported for the group; and
- g) optionally: proprietary information. The content of the proprietary information is outside the scope of the present document.

In the case of the rejection the linking controlling SwMI may re-invoke the service up to two times, e.g. if the rejection cause is unknown group the linking controlling SwMI MM may detect that the GTSI of the group to be linked was not correct.

18.5.3 Case 2) - group unlinking service

Generally, if the Unlinking_resp and the Unlinking_conf have been exchanged between the linking participating SwMI MM and the linking controlling SwMI MM the group linking shall be considered as completed, and the group linking shall not exist. If the operation fails before the exchange of the Unlinking_resp and Unlinking_conf the group unlinking shall still be considered as not existing and the linking shall be removed from the P-LDB and the C-LDB. However, the linking controlling SwMI MM shall try to send up to two times the Unlinking_req to ANF-ISIMM in order to obtain the successful outcome with the particular linking participating SwMI MM.

In general, in the case of rejection of group unlinking act, the rejection is detected by the linking participating SwMI MM upon receipt of the Unlinking_ind (but before sending the Unlinking_resp). Furthermore, in this case, the linking participating SwMI MM it shall send the Unlinking reject_req to the ANF-ISIMM which shall deliver the corresponding Unlinking reject_ind to the linking controlling SwMI MM, if possible.

The Unlinking reject req (and the corresponding Unlinking reject ind) shall contain the following information:

- a) ANF-ISIMM invoke id: the value shall be the same as in the received Unlinking_ind;
- b) GSSI (linked group): the GSSI of the group of which the unlinking was rejected. The value shall be the same as in the received Unlinking_ind;
- c) MNI (linked group): the MNI of the group of which the unlinking was rejected. The MNI shall also be the MNI of the linking participating SwMI MM. The value shall be the same as in the received Unlinking_ind;

- d) GSSI (linking controlling group): the GSSI of the group linking. The value shall be the same as in the received Unlinking ind;
- e) MNI (linking controlling group): the MNI of the group linking. The value shall be the same as in the received Unlinking_ind;
- f) unlinking rejection cause, which shall be one of the following as applicable:
 - unknown error, a generic error cause, which shall be used when the other error causes are not applicable;
 - unknown group, if the group that was requested to be unlinked does not exist;
 - unknown linking controlling group, if the linking participating SwMI MM does not recognize the linking controlling group;
 - not applicable, if the group to be unlinked is not linked;
 - unknown SwMI; or
 - temporary error, the group unlinking service is not temporarily available; and
- g) optionally: proprietary information. The content of the proprietary information is outside the scope of the present document.

18.5.4 Case 3) - remote group unlinking service

If the rejection is detected after the linking controlling SwMI MM has started the group unlinking, the exceptional procedures as defined in clause 18.5.3 shall be applicable. Thus, this clause shall only define the rejection of the remote group linking that is detected by the linking controlling SwMI MM upon receipt of the Remote unlinking_req. In this case, the linking controlling SwMI MM shall send the Unlinking reject_req to the ANF-ISIMM with the following information.

The Unlinking reject_req (and the corresponding Unlinking reject_ind) shall contain the following information:

- a) ANF-ISIMM invoke id: the value shall be the same as in the received Remote unlinking ind;
- b) GSSI (linked group): the GSSI of the group corresponding to the linking participating SwMI MM requesting the rejected remote group unlinking. The value shall be the same as in the received Remote unlinking_ind;
- c) MNI (linked group): the MNI of the group corresponding to the linking participating SwMI MM that requesting the rejected remote group unlinking. The value shall be the same as in the received Remote unlinking_ind;
- d) GSSI (linking controlling group): the GSSI of the group linking. The value shall be the same as in the received Remote unlinking_ind;
- e) MNI (linking controlling group): the MNI of the group linking. The value shall be the same as in the received Remote unlinking_ind;
- f) unlinking rejection cause, which shall be one of the following as applicable:
 - unknown error, a generic error cause, which shall be used when the other error causes are not applicable;
 - unknown linking controlling group, if the linking controlling SwMI MM does not recognize the linking controlling group;
 - not applicable, if the group to be unlinked is not linked;
 - unknown SwMI: or
 - temporary error, the group unlinking service is not temporarily available; and
- g) optionally: proprietary information. The content of the proprietary information is outside the scope of the present document.

The linking participating SwMI MM may re-invoke the remote group linking up to two times.

18.6 Interactions

The group linking or group unlinking services have no interactions with any other services. A group shall be defined (shall be created) before it can be linked.

Linked group attachment service description - stage 1

19.1 Service definition

The linked group attachment service as defined in this clause is based on the concept of group linking - either dynamic group linking as described in clause 18 in the present document or static group linking which is outside the scope of the present document.

The service provides the ability from a group linking participating SwMI to inform the group linking controlling SwMI that at least one subscriber has attached to the linked group in either the linking participating SwMI or in a group visited SwMI.

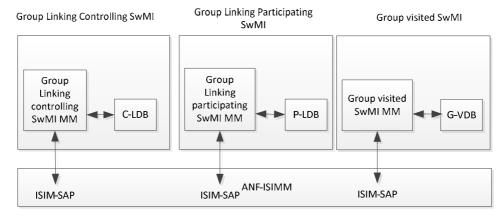
19.2 Service description

The linked group attachment service is a conditional service for SwMI MMs. It may be supported by a SwMI MM if the collocated SwMI CC supports Additional Network Feature - Inter-System Interface Group Call (ANF-ISIGC). If supported, the linked group attachment service shall be as defined in this clause.

Group linking can be dynamic as described in clause 18, or it can be statically configured after bilateral agreements. The linked group attachment service provides information to the controlling SwMI that active group members are located in another SwMI. It makes it possible to reduce the ISI resource usage when no group members of the linked groups are located in the other SwMI.

It also enables the linking participating SwMI to inform the linking controlling SwMI that members of the linking participating group are located in another SwMI than the linking participating SwMI, that is, in a group visited SwMI. The group visited SwMI may then also be included to the group communication if linking controlling SwMI accept this.

19.3 Service Architecture



NOTE 1: There shall be one group linking controlling SwMI MM and one to many group linking participating SwMI MMs and group visited SwMIs.

NOTE 2: The arrows illustrate the information exchange routes of the service.

Figure 19.1: The service architecture of the linked group attachment service

19.4 Normal Procedure

19.4.1 Invocation

19.4.1.1 Invocation criteria

The linked group attachment service of ANF-ISIMM shall be invoked if the following takes place:

• a subscriber has invoked group attachment service in the group home SwMI as defined in ETSI EN 300 392-2 [1], clause 15; **or**

NOTE 1: The AI group attachment invocation is identified in the group home SwMI MM by the receipt of the U-ATTACH/DETACH GROUP IDENTITY PDU or of the U-LOCATION UPDATE DEMAND as described in ETSI EN 300 392-2 [1], clause 16.8.

a subscriber has invoked group attachment service in another SwMI than the group home SwMI and the group visited SwMI has invoked the group attachment service over ISI as defined in the present document, clause 15;
 or

NOTE 2: The subscriber group visited SwMI informs the group attachment to the group home SwMI.

- a group has been attached during assignment of a group in the SwMI as defined in ETSI EN 300 392-12-22 [12], clause 6.5.3.5; **and**
- the subscriber is allowed to attach to the group; and
- the attached group is (dynamically or statically) linked to a group in an another SwMI; and
- the group home SwMI is the group participating SwMI for one of the linked groups.

Upon the initiation of the linked group attachment service the following cases have been identified:

- 1) The first request for attachment to the linked group is detected.
- 2) A subsequent request for attachment to the linked group is detected.

19.4.1.2 Invocation of ANF-ISIMM

19.4.1.2.1 Case 1

If a subscriber attaches to a linked group and the group home SwMI is the group linking participating SwMI and no other subscribers have attached to the group the group linking controlling SwMI shall be informed of the new attachment. The linking participating SwMI MM shall invoke ANF-ISIMM by issuing the Attach_linked_group_req to the group linking controlling SwMI with the following information:

- a) ANF-ISIMM invoke id: the group linking participating SwMI MM shall allocate a unique value to be used during the invocation and operation of the service;
- b) GSSI (attached group): the GSSI of the attached group;
- c) MNI (attached group): the MNI of the attached group;
- d) GSSI (linking controlling group): the GSSI of the linking controlling group;
- e) MNI (linking controlling group): the MNI of the linking controlling group;
- f) MNI (group linking participating or group visited SwMI): the MNI of the SwMI where the MS is located;
- g) optionally: PISN number (of the group linking participating SwMI or the group visited SwMI); the PISN number of the SwMI where the MS is located;
- h) optionally: proprietary information. The content of the proprietary information is outside the scope of the present document.

19.4.1.2.2 Case 2

If one or more subscribers are already attached to the group in the group linking participating SwMI no action shall be performed.

19.4.2 Operation

Upon reception of the Attach_linked_group_ind (containing the same information as the corresponding Attach_linked_group_req) from the ANF-ISIMM, the group linking controlling SwMI shall validate the linked group attachment. The attachment request may be rejected if the content does not match the information held by the group linking controlling SwMI.

If the group linking controlling SwMI does not reject the linked group attachment it shall continue the operation and shall save the MNI and optional PISN number of the group linking participating SwMI in the C-LDB for the linked group. The group linking controlling SwMI MM shall respond to the Attach_linked_group_ind with an Attach_linked_group_resp containing the same information as the Attach_linked_group_ind.

Once Attach_linked_group_conf containing the same information as the Attach_linked_group_resp has been received by the group linking participating SwMI, group attachment approval may be sent back to the group visited SwMI in case the linked group attachment service was initiated in conjunction with the group attachment service described in clause 15.

19.5 Exceptional cases

This clause defines the exceptional procedures that shall be applied if the normal operation of the linked group attachment service fails. These exceptional procedures may be overridden by exceptional procedures that are included in an additional agreement which is made between the SwMI operators, see note 1.

- NOTE 1: The contents of the additional agreements and their applicability in different situations are outside the scope of the present document.
- NOTE 2: All exceptional procedures that are applied within one SwMI are outside the scope of the present document. Such exceptional procedures are e.g. exceptional procedures if the service cannot be invoked or continued at some point after invocation over the ISI or if there is no inter-TETRA connection permanently or temporarily available to the peer SwMI MM, etc.

If the Attach_Linked_Group_ind is received and the receiving SwMI is not the controlling SwMI for the nominated group the request shall be rejected with an Attach_Linked_Group_Reject_req with an indication of "Not Controlling SwMI".

If the Attach_Linked_Group_ind is received where the "attached group" and the "controlling linked group" does not match with the dynamic or static group linking then the request shall be rejected with an Attach_Linked_Group_Reject_req with an indication of "Group linking failure".

If the Attach_linked_Group_ind is received with an MNI of a group visited SwMI that is not allowed by the linking controlling SwMI MM to participate in the group communication then the request shall be rejected with an Attach_Linked_Group_Reject_req with an indication "Group linking participation not allowed".

If the Attach_linked_Group_ind is received with an MNI of a group visited SwMI which the receiving SwMI does not have any connectivity with then the request shall be rejected with an Attach_Linked_Group_Reject_req with an indication "No Connectivity".

19.6 Interactions

Upon reception of the Attach_linked_group_ind from the ANF-ISIMM, the group linking controlling SwMI shall include the group linking participating SwMI (which may be the group linking participating SwMI or a group visited SwMI) in group calls initiated at the linked group. If a group call is ongoing on the linked group the group linking controlling SwMI may start including the group linking participating SwMI (which may be equal to the group linking participating SwMI or a group visited SwMI) in the group call at the operation of the next PTT from any subscriber attached to the linked groups (if not already included), a timeout for Late Entry or any other intermediate action.

20 Linked group detachment service description - stage 1

20.1 Service definition

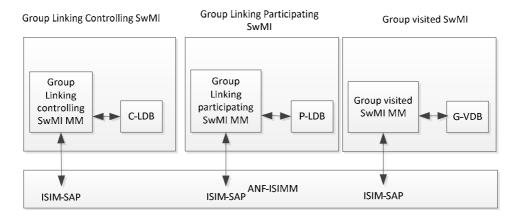
The linked group detachment service provides the ability for a group linking participating SwMI to inform the controlling SwMI that the last subscriber attached to a linked group at that group linking participating SwMI or in a group visited SwMI has detached the group.

20.2 Service description

The linked group detachment service is a mandatory service for SwMI MMs if the linking group attachment service is supported as described in clause 19 in the present document.

Group linking can be dynamic as described in clause 18, or it can be statically configured after bilateral agreements. The linked group detachment service enables the linking participating SwMI to inform the linking controlling SwMI that no members of the linking participating group are located in the group linking participating SwMI or in another SwMI than the linking participating SwMI, that is, in a group visited SwMI. The group linking participating SwMI or the group visited SwMI is then not anymore included to the group communication.

20.3 Service architecture



- NOTE 1: There shall be one group linking controlling SwMI MM and one to many group linking participating SwMI MMs
- NOTE 2: The arrows illustrate the information exchange routes of the service.

Figure 20.1: The service architecture of the linked group detachment service

20.4 Normal procedure

20.4.1 Invocation

20.4.1.1 Invocation criteria

The linked group detachment service of ANF-ISIMM shall be invoked if the last individual subscriber has detached from the linked group due to one of the following reasons:

• the subscriber has invoked the user initiated deregistration service as defined ETSI EN 300 392-2 [1], clause 15; **or**

- NOTE 1: The AI group detachment invocation is identified in the group linking participating SwMI or group visited SwMI MM by the receipt of the U-ATTACH/DETACH GROUP IDENTITY PDU or of the U-LOCATION UPDATE DEMAND as described in ETSI EN 300 392-2 [1], clause 16.8.
- the subscriber has migrated from one SwMI to another and by that has detached from the previously attached group as defined in clause 6 of the present document; **or**
- the subscriber has invoked group detachment service in another SwMI than the group home SwMI as defined in clause 16 in the present document; **or**

NOTE 2: The subscriber may have invoked the group detachment service as described in clause 16 of the present document. That means that the subscriber is not necessarily present in the group home SwMI.

• a group has been detached in the SwMI by Deassignment of the group as defined in ETSI EN 300 392-12-22 [12], clause 6.5.3.6;

and the following conditions are valid:

- the detached group is (dynamically or statically) linked to a group in an another SwMI; and
- the group home SwMI is the group linking participating SwMI for the set of the linked groups.

Upon the initiation of the linked group detachment service the following cases have been identified:

- A request for detachment to the linked group is detected but other subscribers are attached to the linked group at the nominated SwMI.
- 2) A request for detachment to the linked group is detected and no other subscribers are attached to the linked group at the nominated SwMI.

20.4.1.2 Invocation of ANF-ISIMM

20.4.1.2.1 Case 1

If one or more subscribers in the group "participating SwMI" (group linking participating SwMI or group visited SwMI) are still attached to the group, in the nominated SwMI, no actions shall be performed.

20.4.1.2.2 Case 2

If the last subscriber attached to the linked group in a "participating SwMI" (group linking participating SwMI or group visited SwMI) detach the group, the group linking participating SwMI shall inform the group linking controlling SwMI about the detachment.

The linking participating SwMI MM shall invoke ANF-ISIMM by issuing the Detach_linked_group_req with the following information:

- a) ANF-ISIMM invoke id: the linking participating SwMI MM shall allocate a unique value to be used during the invocation and operation of the service;
- b) GSSI (detached group): the GSSI of the detached group;
- c) MNI (detached group): the MNI of the detached group;
- d) GSSI (linking controlling group): the GSSI of the linking controlling group;
- e) MNI (linking controlling group): the MNI of the linking controlling group;
- f) MNI (group linking participating or group visited SwMI): the MNI of the SwMI where the MS is located;
- g) optionally: PISN number (of the group linking participating SwMI or the group visited SwMI); the PISN number of the SwMI where the MS is located;
- h) optionally: proprietary information. The content of the proprietary information is outside the scope of the present document.

NOTE: This message is intended to be sent to the group linking controlling SwMI when the last group member detaches from a linked group at the group linking participating SwMI or a group visited SwMI (if this is not equal to the group linking participating SwMI).

20.4.2 Operation

Upon reception of the Detach linked group ind from the ANF-ISIMM, the group linking controlling SwMI shall remove the MNI and (if available) the PISN of the group linking participating SwMI in the C-LDB for the linked group. The group linking controlling SwMI shall respond to the Detach linked group ind with a Detach linked group resp containing the same information as the Detach linked group ind.

Once the Detach_linked_group_conf containing the same information as the Detach_linked_group_resp has been received by the group linking participating SwMI, group detachment approval may be sent back to the group visited SwMI in case the linked group detachment service was initiated in conjunction with the group detachment service described in clause 16.

Exceptional cases 20.5

A received Detach_linked_group_ind which match an existing group linking shall always be responded with a Detach_linked_group_resp independent of the content.

If the content of the Detach_linked_group_ind does not match an existing group linking the content of the request is ignored.

20.6 Interactions

Upon reception of the Detach_linked_group_ind from the ANF-ISIMM, the group linking controlling SwMI shall stop including the group linking participating SwMI (which may be equal to the group linking participating SwMI or the group visited SwMI) in groups calls initiated to the linked group. If a group call is ongoing on the linked group the group linking controlling SwMI may terminate the established call towards the group visited SwMI (which may be equal to the group linking participating SwMI) as described in ETSI EN 300 392-3-13 [10].

ANF-ISIMM stage 2 specification 21

21.1 General

This clause describes the Functional Entity (FE) model used to specify ANF-ISIMM stage 2 behaviour. The service-specific stage 2 descriptions are given in clauses 20.2 and 20.3.

In stage 2, the internal behaviour of the ANF-ISIMM is specified by breaking it down into a number of Functional Entities (FEs). Thus, stage 2 includes the behaviour of these FEs and the information flows exchanged between them.

21.2 Functional model

The functional model shall comprise the following Functional Entities (FEs):

FE1	individual subscriber ANF-ISIMM entity in the individual subscriber home SwMI;
FE2	group ANF-ISIMM entity in the group home SwMI. This may be the controlling SwMI, the group linking controlling SwMI or the group linking participating SwMI;
FE3	individual subscriber ANF-ISIMM entity in individual subscriber visited SwMI;
FE4	visiting individual subscriber ANF-ISIMM entity in previous location SwMI;
FE5	group linking ANF-ISIMM entity in the group linking controlling SwMI;

FE6 group ANF-ISIMM control entity in group visited SwMI.

Figure 21.1 illustrates these FEs and the relationships.



Figure 21.1: Functional model for ANF-ISIMM

21.3 Information flow diagrams

Clauses 22 to 35 specify the information flow scenarios for the ANF-ISIMM basic operation services. The successful scenarios, i.e. the normal operation, of each service are given first, and they are followed by the exceptional operation scenarios. The exception operation scenarios are related to e.g. unsuccessful operation.

- NOTE 1: The exceptional operation scenarios in stage 2 do not cover all possible exceptional operation scenarios.
- NOTE 2: The information flow sequences are produced with a MSC editor; however, the scenarios are not MSCs but information flow sequences as defined in Recommendation ITU-T I.130 [4].
- NOTE 3: In accordance with Recommendation ITU-T I.130 [4] the invoking side is placed as the leftmost entity in the information flow sequences.

The MSCs will show the information flow of the primitives used between the SwMI internal elements and the PDUs used in ANF-ISIMM. In the information flow scenarios, ANF-ISIMM information flows are represented by arrows. Within a column representing an ANF-ISIMM functional entity, the numbers refer to functional entity actions listed in the preceding clause.

The following abbreviations are used:

req request.
ind indication.
resp response.
conf confirmation.

The ANF-ISIMM information flows does not show the relation to other TETRA or ISI signalling information flows.

22 Migration - stage 2 information flow sequences

22.1 General

This clause defines the information flow sequences for the migration service as defined in clause 6.

22.2 Normal operation

22.2.1 Migration with pre-defined profile(s)

Figure 22.1 illustrates the information flow sequence for the migration service that takes place with the pre-defined migration profile(s) as defined in case 1) in clause 6.5.

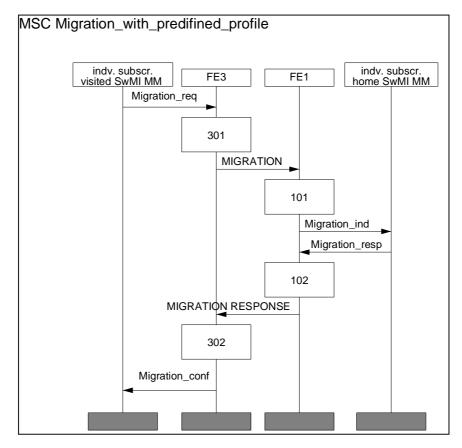


Figure 22.1: The migration service with the pre-defined profile(s)

22.2.2 Migration with basic migration profile exchange

Figure 22.2 illustrates the information flow sequence for the migration service that takes place with the basic migration profile exchange as defined in case 2) in clause 6.5.

NOTE: The acceptance of the migration in case the profile update is rejected is dependent on the individual subscriber home SwMI policy.

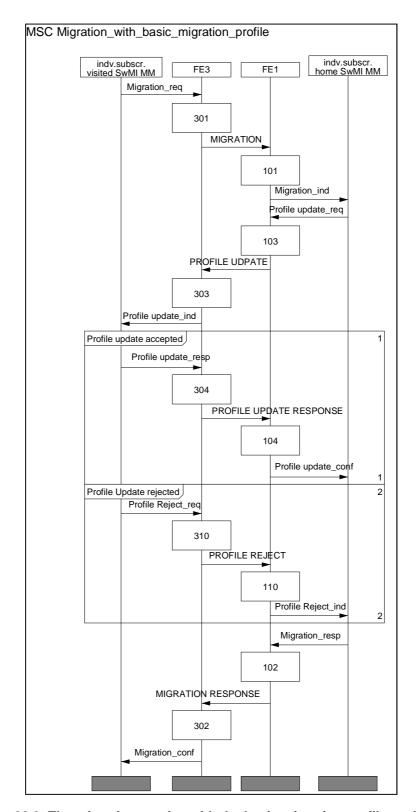


Figure 22.2: The migration service with the basic migration profile exchange

22.2.3 Migration with basic migration and SS-migration profiles exchange

22.2.3.1 SS-migration profiles exchanged before final migration approval

Figures 22.3 and 22.4 illustrate the information flow sequence for the migration service that takes place with the basic and SS-migration profiles exchange as defined in case 3a) in clause 6.5.

- NOTE 1: The case 3a) defines the migration service in which the SS-migration profiles exchange takes place before the final migration approval.
- NOTE 2: The acceptance of the migration in case the basic profile update or the supplementary service profile update or both is rejected is dependent on the individual subscriber home SwMI policy.

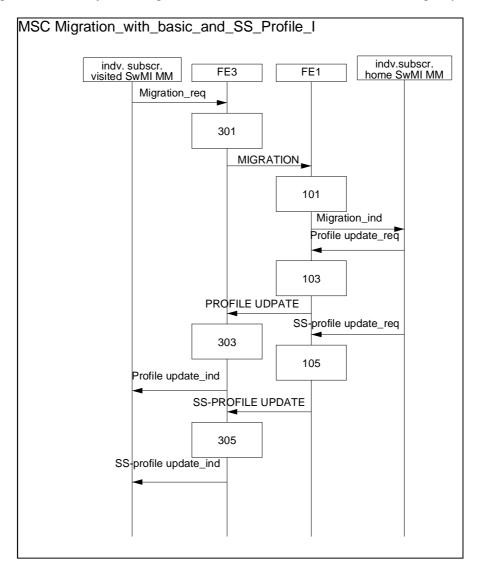


Figure 22.3: The SS-migration profiles exchanged before the final migration approval

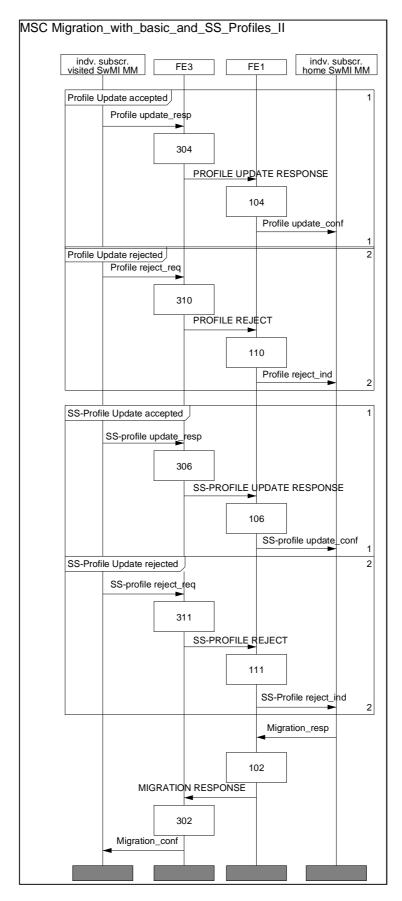


Figure 22.4: The SS-migration profiles exchanged before the final migration approval

22.2.3.2 SS-migration profiles exchanged after final migration approval

Figures 22.5 and 22.6 illustrate the information flow sequence for the migration service that takes place with the basic and SS-migration profiles exchange as defined in case 3b) in clause 6.5.

- NOTE 1: The case 3b) defines the migration service in which the SS-migration profiles exchange takes place after the final migration approval.
- NOTE 2: The acceptance of the migration in case the basic profile update or the supplementary service profile update or both is rejected is dependent on the individual subscriber home SwMI policy.

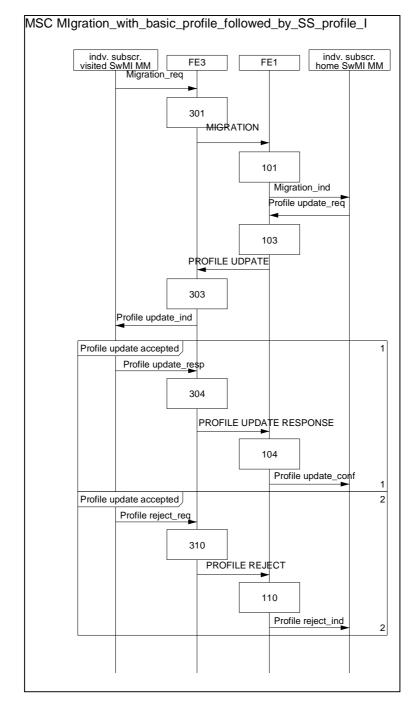


Figure 22.5: The SS migration profiles exchanged after the final migration approval

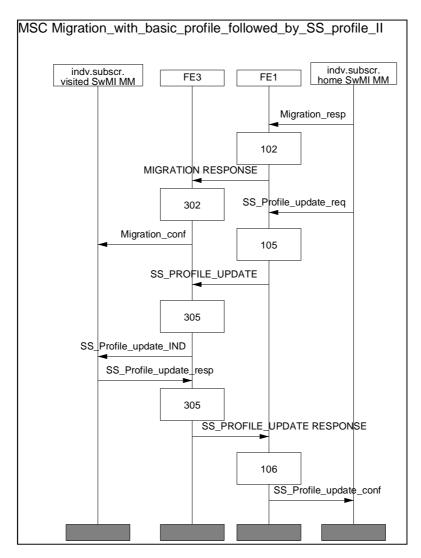


Figure 22.6: The SS-migration profiles exchanged after the final migration approval

22.3 Exceptional operation

22.3.1 Migration rejection request upon receipt of the Migration_ind

Figure 22.7 illustrates the information flow sequence for the rejected migration service when the individual subscriber home SwMI MM rejects the service upon receipt of the Migration_ind.

NOTE: The exceptional operation can take place if the migration service has been invoked according to any of the cases 1), 2), 3a) and 3b) as defined in clause 6.5.

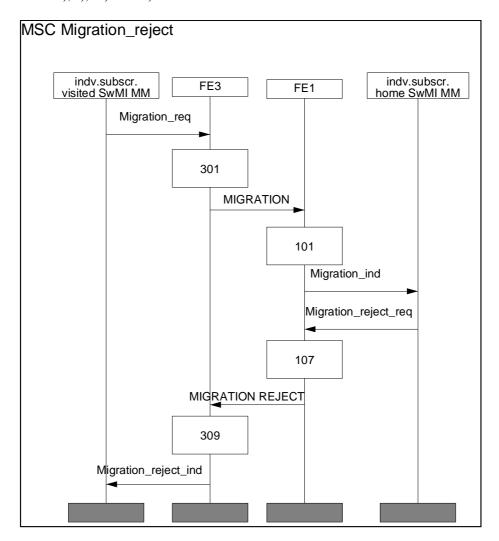


Figure 22.7: Migration rejection request upon receipt of the Migration_ind

22.3.2 Migration rejection request upon receipt of Profile update result and SS-profile update result

Figures 22.8 and 22.9 illustrate the information flow sequence for the rejected migration service when the individual subscriber home SwMI MM rejects the service upon receipt of the Profile update_conf and the SS-profile update_conf.

NOTE: The exceptional operation can take place if the migration service has been invoked according to the case 3a) as defined in clause 6.5.

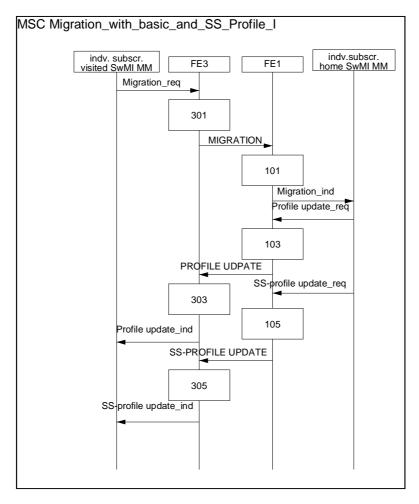


Figure 22.8: Migration rejection request upon receipt of the Profile update_conf and the SS-profile update_conf

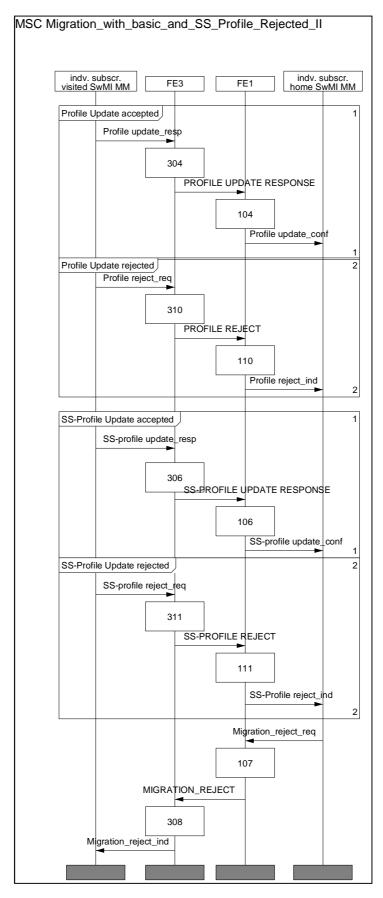


Figure 22.9: Migration rejection request upon receipt of the Profile update result and the SS-profile update result

22.4 FE actions for subscriber migration

22.4.1 FE actions of FE1

- 101 Upon receipt of the MIGRATION requesting the migration, FE1 shall send individual subscriber home SwMI MM the corresponding Migration_ind.
- 102 Upon receipt of the Migration_resp indicating that the migration is allowed, FE1 shall send FE3 the corresponding MIGRATION RESPONSE.
- 103 Upon receipt of the Profile update_req containing the individual subscriber's basic migration profile, FE1 shall send FE3 the corresponding PROFILE UPDATE.
- 104 Upon receipt of the PROFILE UPDATE RESPONSE containing the acknowledgement for the basic migration profile and possibly the temporary basic migration profile, FE1 shall send the individual subscriber home SwMI MM the corresponding Profile update_conf.
- 105 Upon receipt of the SS-profile update_req containing the individual subscriber's SS-migration profiles, FE1 shall send FE3 the corresponding SS-PROFILE UPDATE.
- 106 Upon receipt of the SS-PROFILE UPDATE RESPONSE containing the acknowledgement for the SS-migration profiles and possibly the temporary SS-migration profiles, FE1 shall send the individual subscriber home SwMI MM the corresponding SS-profile update_conf.
- 107 Upon receipt of the Migration reject_req containing the migration rejection cause, FE1 shall send FE3 the corresponding MIGRATION REJECT.

The following actions are applicable in the case of migration rejection due to failed authentication:

- 108 Upon receipt of the MIGRATION REJECT containing the migration rejection cause, FE1 shall send individual subscriber home SwMI MM the corresponding Migration reject_ind.
- 109 Upon receipt of the Migration reject_resp containing the acknowledgement for the migration rejection, FE1 shall send FE3 the corresponding MIGRATION REJECT RESPONSE.

The following actions are applicable in case the profile update is rejected:

- 110 Upon receipt of the PROFILE REJECT for the basic migration profile and possibly the temporary basic migration profile, FE1 shall send the individual subscriber home SwMI MM the corresponding Profile Reject ind.
- 111 Upon receipt of the SS-PROFILE REJECT for the supplementary service migration profile, FE1 shall send the individual subscriber home SwMI MM the corresponding SS-Profile Reject_ind.

22.4.2 FE actions of FE3

- 301 Upon receipt of the Migration_req requesting the migration, FE3 shall send FE1 the corresponding MIGRATION.
- 302 Upon receipt of the MIGRATION RESPONSE indicating that the migration is allowed, FE3 shall send the individual subscriber visited SwMI MM the corresponding Migration_conf primitive.
- 303 Upon receipt of the PROFILE UPDATE containing the individual subscriber's basic migration profile, FE3 shall send the individual subscriber visited SwMI MM the corresponding Profile update_ind.
- 304 Upon receipt of the Profile update_resp containing the acknowledgement for the basic migration profile and possibly the temporary basic migration profile, FE3 shall send FE1 the corresponding PROFILE UPDATE RESPONSE.
- 305 Upon receipt of the SS-PROFILE UPDATE containing the individual subscriber's SS-migration profiles, FE3 shall send the individual subscriber visited SwMI MM the corresponding SS-profile update_ind.

- 306 Upon receipt of the SS-profile update_resp containing the acknowledgement for the SS-migration profiles and possibly the temporary SS-migration profiles, FE3 shall send FE1 the corresponding SS-PROFILE UPDATE RESPONSE.
- 307 Upon receipt of the FE3 the MIGRATION REJECT containing the migration rejection cause, FE3 shall send the individual subscriber visited SwMI MM the corresponding Migration reject_ind.

The following actions are applicable in the case of migration rejection due to failed authentication:

- 308 Upon receipt of the Migration reject_req containing the migration rejection cause, FE3 shall send the corresponding MIGRATION REJECT.
- 309 Upon receipt of the MIGRATION REJECT RESPONSE containing the acknowledgement for the migration rejection, FE3 shall send the individual subscriber visited SwMI MM the corresponding Migration reject_conf.

The following actions are applicable in case the profile update is rejected:

- 310 Upon receipt of the Profile reject_ind for the basic migration profile and possibly the temporary basic migration profile, FE3 shall send FE1 the corresponding PROFILE REJECT.
- 311 Upon receipt of the SS-Profile reject_ind for the supplementary service migration profile, FE3 shall send FE1 the corresponding SS-PROFILE REJECT.

23 Restricted migration - stage 2 information flow sequences

23.1 General

This clause defines the information flow sequences for the restricted migration service as in clause 7.

23.2 Normal operation

23.2.1 Restricted migration requested by individual subscriber visited SwMI MM

The information flow sequence for the restricted migration service as specified in case 1) in clause 7.5 (i.e. the restricted migration that is requested by the individual subscriber visited SwMI MM upon receipt of migration request from the migrating subscriber) is as the information flow sequence defined in clause 22.2.1, except that: the FE actions 101, 102, 301 and 302 are replaced by the FE actions 101, 102, 301 and 302 as defined in clause 23.4, respectively.

23.2.2 Restricted migration requested by individual subscriber home SwMI upon receipt of MIGRATION_ind from the individual subscriber visited SwMI MM

The information flow sequence for the restricted migration service as specified in case 2) in clause 7.5 (i.e. the restricted migration that is invoked by the individual subscriber home SwMI MM upon receipt of the MIGRATION_ind from the individual subscriber visited SwMI MM) is as the information flow sequence defined in clause 22.2.1, the FE actions 102 and 302 are replaced by the FE actions 102 and 302 as defined in clause 23.4, respectively.

23.2.3 Restricted migration requested by individual subscriber home SwMI MM upon receipt of PROFILE UPDATE_ind (and possibly SS-PROFILE UPDATE_ind) from the individual subscriber visited SwMI MM

The restricted migration service as defined in case 3) in clause 7.5 (i.e. the restricted migration service that is invoked by the individual subscriber home SwMI MM upon receipt of the PROFILE UPDATE_ind and possibly of the SS-PROFILE UPDATE_ind from the individual subscriber visited SwMI MM) has three different sub-cases.

The information flow sequences for the sub-cases are as follows:

- 1) the SS-migration profiles are not exchanged as part of the migration service, i.e. the migration as defined in case 2) in clause 6 is changed to the restricted migration service as defined in case 3) in clause 7.5;
 - the information flow sequence is as the information flow sequence as defined in clause 22.2.2 except that the FE actions 106 and 306 are replaced by the FE actions 102 and 302 as defined in clause 23.4, respectively;
- 2) the SS-migration profiles are exchanged before the final migration approval, i.e. the migration as defined in case 3a) in clause 6 is changed to the restricted migration service as defined in case 3) in clause 7.5;
 - the information flow sequence is as the information flow sequence as defined in clause 22.2.3.1 except that: the FE actions 106 and 306 are replaced by the FE actions 102 and 302 as defined in clause 23.4, respectively;
- 3) the SS-migration profile exchange is cancelled due to the restricted migration, i.e. if the individual subscriber home SwMI MM selected to carry out the migration as defined in case 3b) in clause 6, but the SS-migration profile exchange is cancelled as the restricted migration shall be granted for the individual subscriber. The information flow sequence is as the information flow sequence as defined in clause 22.2.3.2 except that:
 - the FE actions 105, 106, 305 and 306 are omitted; and
 - the FE actions 102 and 302 are replaced by the FE actions 102 and 302 as defined in clause 23.4, respectively.

23.3 Exceptional operation

As defined in clause 22.3.1 except that:

- the FE actions 101 and 301of clause 22.4 correspond to those as defined in this clause; and
- the exceptional operation can take place if the restricted migration has been invoked as defined in case 1) in clause 7.5.

NOTE: The exceptional operation that is applicable for the cases 2) and 3) as defined in clause 7.5 is as defined for the migration service as the cases are originally invoked as the migration service.

23.4 FE actions for restricted migration

23.4.1 FE actions of FE1

- 101 Upon receipt of the MIGRATION_req requesting the restricted migration for the subscriber, FE1 shall send the individual subscriber home SwMI MM the corresponding Migration_ind.
- 102 Upon receipt of the Migration_resp indicating that the restricted migration is allowed, FE1 shall send FE3 the corresponding MIGRATION_RESPONSE.

23.4.2 FE actions of FE3

- 301 Upon receipt of the Migration_req requesting the restricted migration for the subscriber, FE3 shall send FE1 the corresponding MIGRATION.
- 302 Upon receipt of the MIGRATION_conf indicating that the restricted migration is allowed, FE3 shall send the individual subscriber visited SwMI MM the corresponding Migration_conf.

24 Removal of Subscriber Information - stage 2 information flow sequences

24.1 General

This clause defines the information flow sequences for the restricted migration service as defined in clause 8.

24.2 Normal operation

Figure 24.1 illustrates the information flow sequence for the RSI service as defined in clause 8.4.

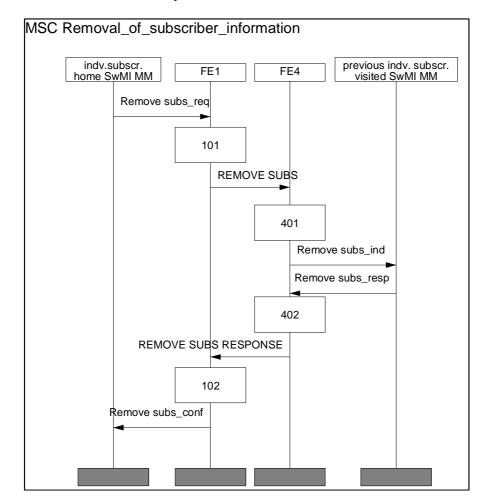


Figure 24.1: The RSI

24.3 Exceptional operation

Figure 24.2 illustrates the information flow sequence for the RSI service when the previous individual subscriber visited SwMI MM rejects the service upon receipt of the Remove subs_ind.

MSC Removal_of_subscriber_information_rejected

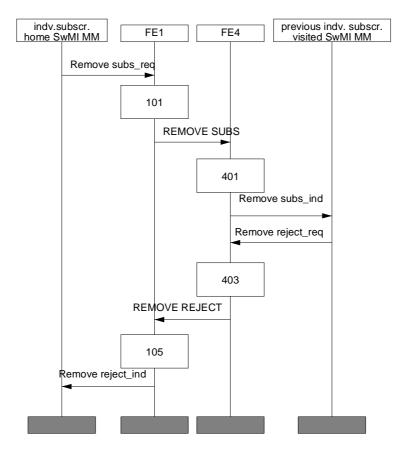


Figure 24.2: The RSI rejection

24.4 FE actions for subscriber migration

24.4.1 FE actions of FE1

- 101 Upon receipt of the Remove subs_req requesting to remove the subscriber information from the previous visited SwMI, FE1 shall send FE4 the corresponding REMOVE SUBS. The individual subscriber home SwMI MM shall re-invoke the service until successfully completed.
- 102 Upon receipt of the REMOVE SUBS RESPONSE indicating that the previous individual subscriber visited SwMI MM has removed the subscriber information, FE1 shall send the individual subscriber home SwMI MM the corresponding Remove subs_conf.
- 103 Upon receipt of the REMOVE REJECT indicating that the age stamp of the subscriber's migration in the I-VDB is newer than the age indicated in the REMOVE SUBS, FE1 shall send the individual subscriber home SwMI MM the corresponding Remove reject_ind.

24.4.2 FE actions of FE4

- 401 Upon receipt of the REMOVE SUBS indicating that the previous individual subscriber visited SwMI MM shall remove the subscriber information, FE4 shall send the previous individual subscriber visited SwMI MM the corresponding Remove subs_ind.
- 402 Upon receipt of Remove subs_resp indicating that the previous individual subscriber visited SwMI MM has removed the subscriber information, FE4 shall send the individual subscriber home SwMI MM the corresponding REMOVE SUBS RESPONSE.
- 403 Upon receipt of the Remove reject_req indicating that the age stamp of the subscriber's migration in the I-VDB is newer than the age indicated in the REMOVE SUBS_ind, FE4 shall send FE1 the corresponding REMOVE REJECT.

25 De-registration - stage 2 information flow sequences

25.1 General

This clause defines the information flow sequences for the de-registration service as defined in clause 9.

25.2 Normal operation

25.2.1 Individual subscriber visited SwMI MM initiated de-registration

Figure 25.1 illustrates the information flow sequence for the de-registration service as defined in cases 1) and 2) in clause 9.4.

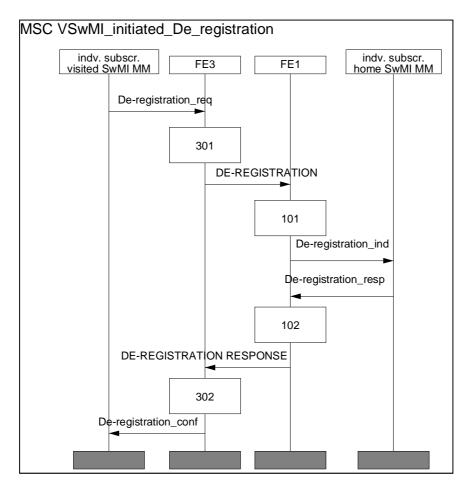


Figure 25.1: Individual subscriber visited SwMI MM initiated de-registration

25.3 Exceptional operation

25.3.1 Individual subscriber visited SwMI MM initiated de-registration rejected

Figure 25.2 illustrates the information flow sequence for the de-registration service when the individual subscriber home SwMI MM rejects the service upon receipt of the De-registration_ind.

NOTE: The exceptional operation can take place if the de-registration service has been invoked according to clause 9.5.

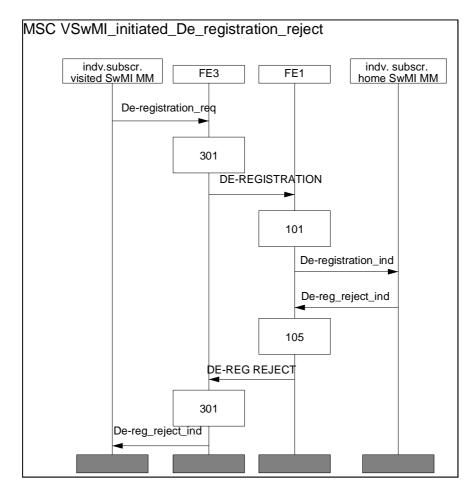


Figure 25.2: Individual subscriber visited SwMI MM initiated de-registration rejected

25.4 FE actions

25.4.1 FE actions of FE1

- 101 Upon receipt of the DE-REGISTRATION indicating the de-registered individual subscriber, FE1 shall send the individual subscriber home SwMI MM the corresponding De-registration_ind.
- 102 Upon receipt of the De-registration_resp indicating that the individual subscriber home SwMI MM has recorded the subscriber's de-registration, FE1 shall send FE3 the corresponding DE-REGISTRATION.
- 103 Void.
- 104 Void.

105 Upon receipt of De-reg reject_req indicating that the de-registration is rejected, FE1 shall send FE3 the corresponding DE-REG REJECT.

106 Void.

25.4.2 FE actions of FE3

- 301 Upon receipt of the De-registration_req indicating the de-registered individual subscriber, FE3 shall send FE1 the corresponding DE-REGISTRATION. The individual subscriber visited SwMI MM shall re-invoke the service until successfully completed.
- 302 Upon receipt of DE-REGISTRATION RESPONSE indicating that the individual subscriber home SwMI MM has recorded the subscriber's de-registration, FE3 shall send the individual subscriber visited SwMI MM the corresponding De-registration_conf.
- 303 Void.
- 304 Void.
- 305 Upon receipt of DE-REG REJECT indicating that the de-registration is rejected, FE3 shall send the individual subscriber visited SwMI MM the corresponding De-reg reject_ind.
- 306 Void.

26 Profile update - stage 2 information flow sequences

26.1 General

This clause defines the information flow sequences for the profile update service as defined in clause 10. The information flow sequences and the FE actions are defined for the profile update service when the service is invoked against an individual subscriber. If the service is invoked against a group, the actions of FE2 shall be equivalent to those of FE1 in this clause, actions of FE6 shall be equivalent to those of FE3 in this clause and the corresponding local entities are group visited SwMI MM and group home SwMI MM.

26.2 Normal operation

Figure 26.1 illustrates the information flow sequence for the profile update service as defined in clause 10.4.

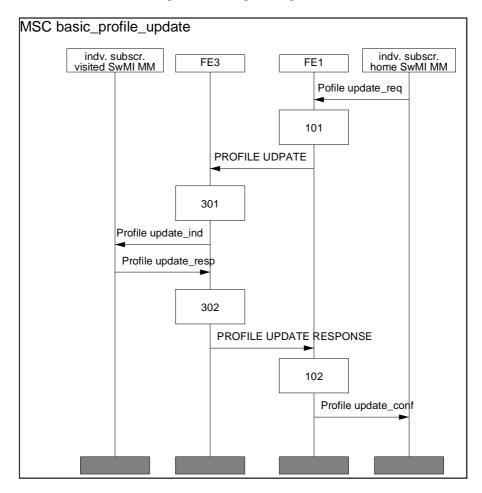


Figure 26.1: The profile update service

26.3 Profile update rejection

Figure 26.2 illustrates the information flow sequence for the profile update service when the individual subscriber visited SwMI MM rejects the service upon receipt of the Profile update_ind.

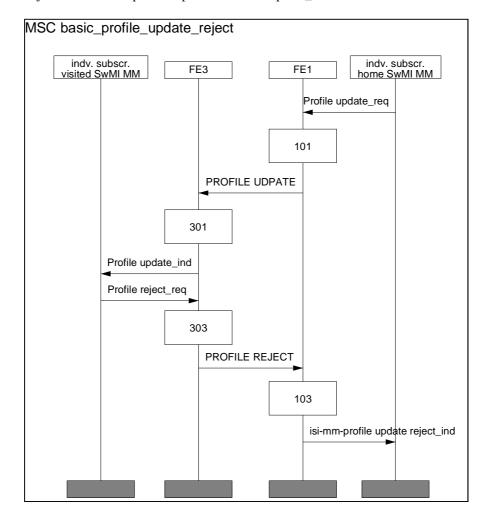


Figure 26.2: Profile update rejection

26.4 FE actions for Profile update

26.4.1 FE actions of FE1

- 101 As FE action 103 in clause 22.4.1. The home SwMI MM shall re-invoke the service until successfully completed or rejected.
- 102 As FE action 104 in clause 22.4.1.
- 103 Upon receipt of the PROFILE REJECT containing the profile update rejection cause, FE1 shall send the corresponding Profile reject_ind to the home SwMI MM.

26.4.2 FE actions of FE3

- 301 As FE action 303 in clause 22.4.2.
- 302 As FE action 304 in clause 22.4.2.
- 303 Upon receipt of the Profile reject_req containing the profile update rejection cause, FE3 shall send FE1 the corresponding PROFILE REJECT.

27 SS-profile update - stage 2 information flow sequences

27.1 General

This clause defines the information flow sequences for the SS-profile update service as defined in clause 11. The information flow sequences and the FE actions are defined for the SS-profile update service when the service is invoked against an individual subscriber. If the service is invoked against a group, the actions of FE2 shall be equivalent to those of FE1 in this clause, actions of FE6 shall be equivalent to those of FE3 in this clause and the corresponding local entities are group visited SwMI MM and group home SwMI MM.

27.2 Normal operation

Figure 27.1 illustrates the information flow sequence for the SS-profile update service as defined in clause 11.4.

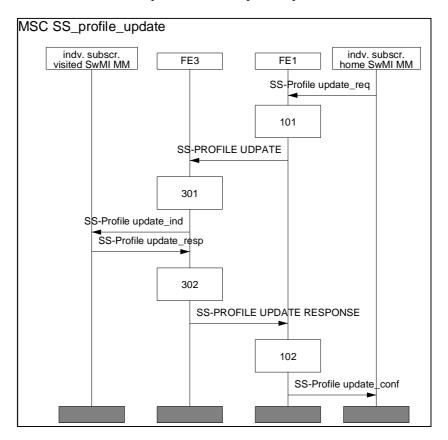


Figure 27.1: SS-profile update

27.3 SS-profile update rejection

Figure 27.2 illustrates the information flow sequence for the SS-profile update service when the individual subscriber visited SwMI MM rejects the service upon receipt of the Profile update_ind.

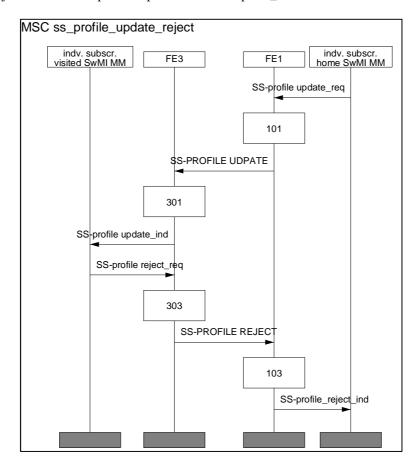


Figure 27.2: SS-profile update rejection

27.4 FE actions for SS-profile update

27.4.1 FE actions of FE1

- 101 As FE action 105 in clause 22.4.1. The home SwMI MM shall re-invoke the service until successfully completed or rejected.
- 102 As FE action 106 in clause 22.4.1.
- 103 Upon receipt of the SS-PROFILE REJECT containing the SS-profile update rejection cause, FE1 shall send the corresponding SS-profile reject_ind to the home SwMI MM.

27.4.2 FE actions of FE3

- 301 As FE action 305 in clause 22.4.2.
- 302 As FE action 306 in clause 22.4.2.
- 303 Upon receipt of the SS-profile reject_req containing the SS-profile update rejection cause, FE3 shall send FE1 the corresponding SS-PROFILE REJECT.

28 Authentication - stage 2 information flow sequences

28.1 General

This clause defines the information flow sequences for the authentication service as defined in clause 12.

28.2 Normal operation

28.2.1 Authentication

Figure 28.1 illustrates the information flow sequence for the authentication service as defined in case 1) in clause 12.5.

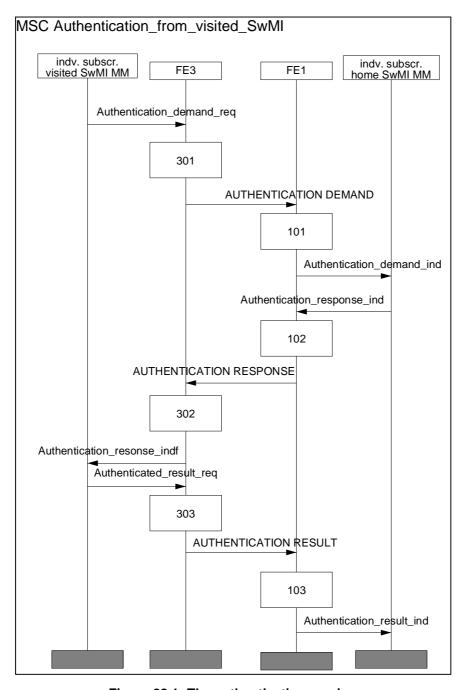


Figure 28.1: The authentication service

28.2.2 Successful subsequent authentication

Figure 28.2 illustrates the information flow sequence for the authentication service as defined in case 2) in clause 12.5.

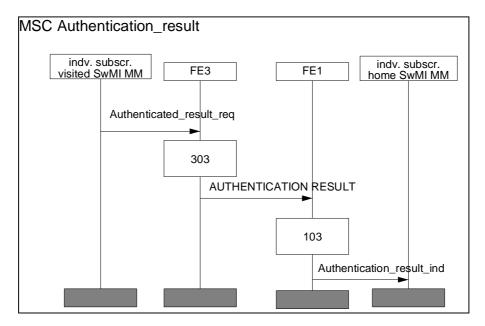


Figure 28.2: The successful subsequent authentication

28.3 Authentication invoked in conjunction with migration

Figures 28.3 and 28.4 illustrate the information flow sequence for the authentication service as defined in case 1) in clause 12.5 when invoked in conjunction with the migration service as defined in clause 6.

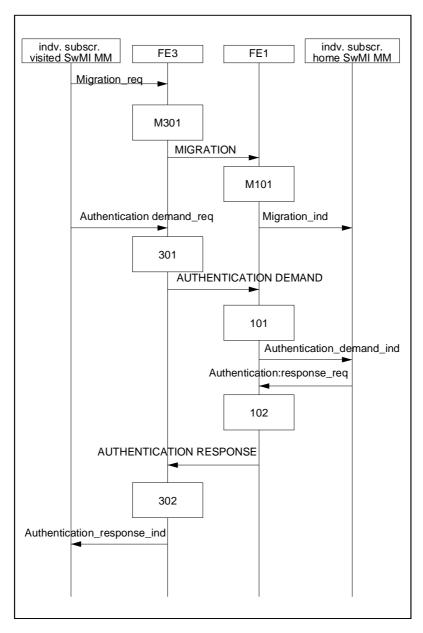


Figure 28.3: Authentication invoked in conjunction with migration (sheet 1 of 2)

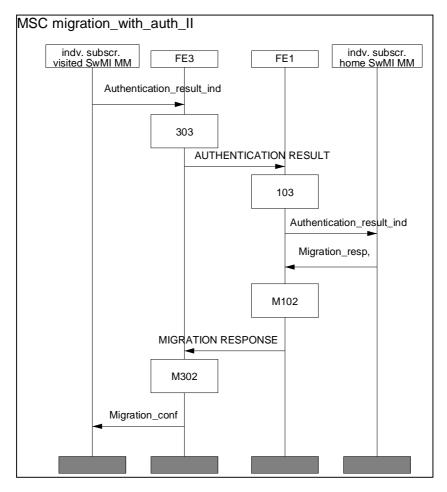


Figure 28.4: Authentication invoked in conjunction with migration (sheet 2 of 2)

28.4 Exceptional operation

28.4.1 Authentication failure in the individual subscriber visited SwMI

Figures 28.5 and 28.6 illustrate the information flow sequence for the authentication service performed in conjunction with the migration procedure when the authentication fails in the air interface. The exceptional operation can take place if the authentication service has been invoked according to the case 1) as defined in clause 12.5.

Authentication failure occurring when the individual subscriber visited SwMI subsequently authenticates an individual subscriber using already available previously fetched session authentication key parameters as defined in clause 12.5 case 2) only invokes the FE actions 304 and 104 and the related information flows.

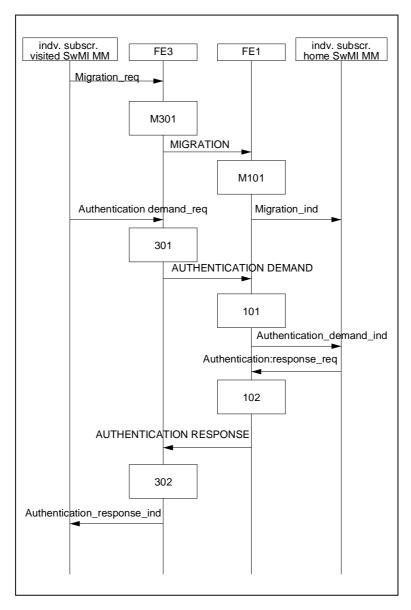


Figure 28.5: Authentication rejection in the visited individual subscriber SwMI (sheet 1 of 2)

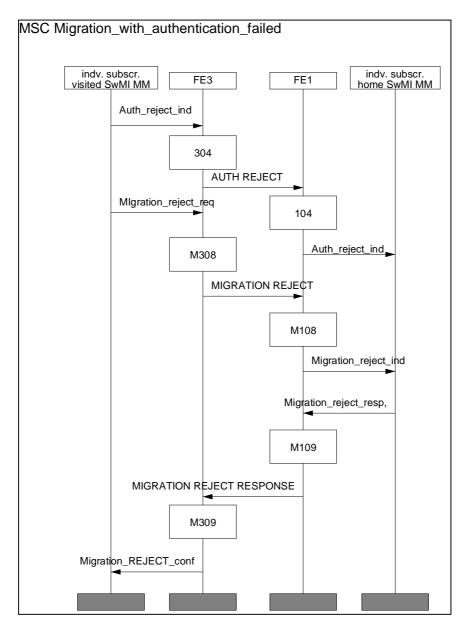


Figure 28.6: Authentication rejection in the visited individual subscriber SwMI (sheet 2 of 2)

28.5 FE actions for authentication

28.5.1 FE actions of FE1

For FE1 actions M1xx, see clause 22.4.1.

- 101 Upon receipt of the AUTHENTICATION DEMAND requesting the subscriber's session authentication key parameters, FE1 shall send the individual subscriber home SwMI MM the corresponding Authentication demand_ind.
- 102 Upon receipt of the Authentication response_req containing the subscriber's session authentication key parameters, FE1 shall send FE3 the corresponding AUTHENTICATION RESPONSE.
- 103 Upon receipt of the AUTHENTICATION RESULT_ind indicating that the authentication has been successfully carried out, FE1 shall send individual subscriber home SwMI MM the corresponding Authentication result_ind. The Authentication result_ind shall contain the authentication result, which shall indicate whether the subscriber or the individual subscriber home SwMI or both have been authenticated.

104 Upon receipt of the AUTH REJECT indicating that the authentication has failed, FE1 shall send the individual subscriber home SwMI MM the corresponding Auth reject_ind.

28.5.2 FE actions of FE3

For FE3 actions M3xx, see clause 22.4.2.

- 301 Upon receipt of the Authentication demand_req requesting the subscriber's session authentication key parameters, FE3 shall send FE1 the corresponding AUTHENTICATION DEMAND.
- 302 Upon receipt of the AUTHENTICATION RESPONSE containing subscriber's session authentication key parameters, FE3 shall send the individual subscriber visited SwMI MM the corresponding Authentication response_ind.
- 303 Upon receipt of the Authentication result_req indicating that the authentication has been successfully carried out, FE3 shall send FE1 the corresponding AUTHENTICATION RESULT. The Authentication result_req shall contain the authentication result which shall indicate whether the subscriber or the individual subscriber home SwMI or both have been authenticated.
- 304 Upon receipt of the Auth reject_req indicating that the authentication has failed, FE3 shall send FE1 the corresponding AUTH REJECT.

Over The Air Re-keying (OTAR) - stage 2 information flow sequences

29.1 General

This clause defines the information flow sequences for the OTAR service as defined in clause 13.

29.2 Normal operation

29.2.1 OTAR SCK generation service

Figure 29.1 illustrates the information flow sequence for the OTAR SCK generation service as defined in case 1) in clause 13.5.

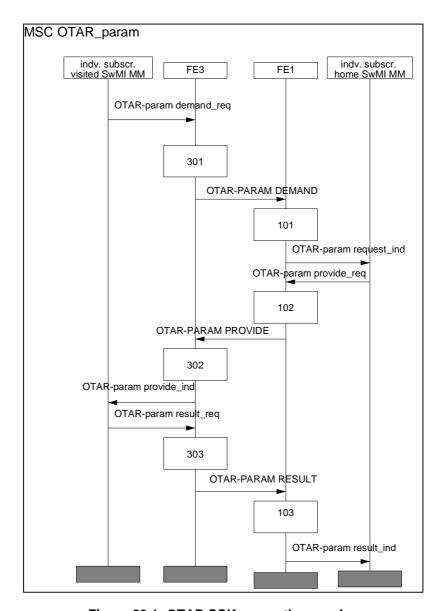


Figure 29.1: OTAR SCK generation service

29.2.2 Individual subscriber visited SwMI MM initiated OTAR SCK delivery service

Figure 29.2 illustrates the information flow sequence for the visited individual subscriber SwMI MM initiated OTAR SCK delivery service as defined in case 2) in clause 13.5.

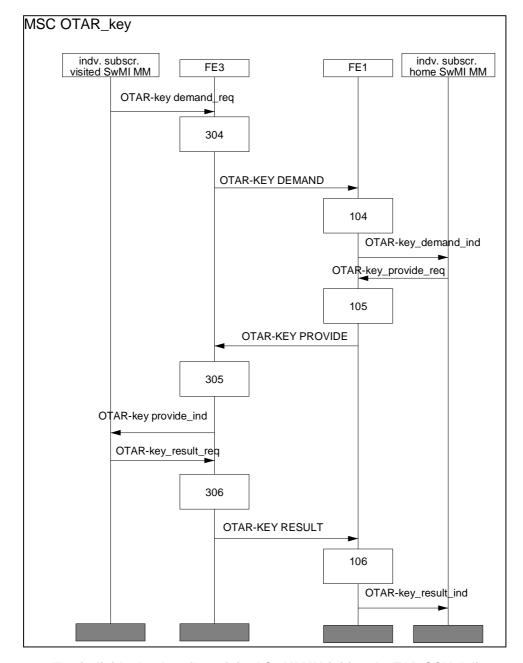


Figure 29.2: The individual subscriber visited SwMI MM initiated OTAR SCK delivery service

29.2.3 Individual subscriber home SwMI MM initiated OTAR SCK delivery service

Figure 29.3 illustrates the information flow sequence for the individual subscriber home SwMI MM initiated OTAR SCK delivery service as defined in case 3) in clause 13.5.

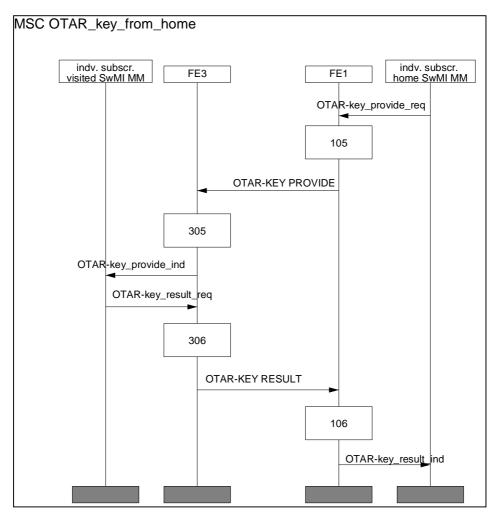


Figure 29.3: The individual subscriber home SwMI MM initiated OTAR SCK delivery service

29.2.4 OTAR SCK generation service, subsequent use of parameters

Figure 29.4 illustrates the information flow sequence for the subsequent use of OTAR generator parameters service as defined in case 4) in clause 13.5.

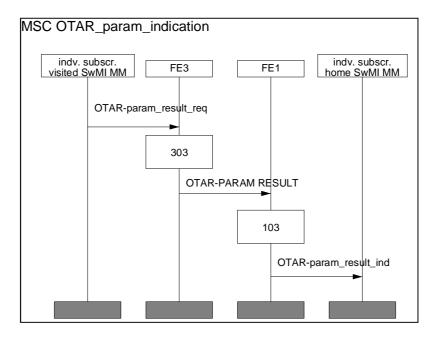


Figure 29.4: The OTAR SCK generation service, subsequent use of parameters

29.3 Exceptional operation

29.3.1 Failed OTAR SCK generation service

Figure 29.5 illustrates the information flow sequence for the OTAR SCK generation service when the individual subscriber home SwMI MM rejects the OTAR parameter demand.

NOTE 1: The exceptional operation can take place if the OTAR SCK generation service has been invoked according to the case 1) as defined in clause 13.5.

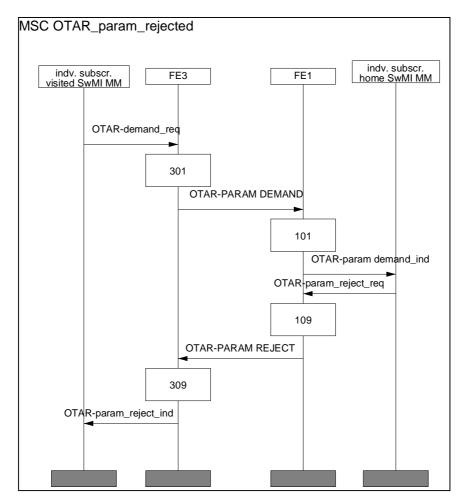


Figure 29.5: Failed OTAR parameter delivery

Figure 29.6 illustrates the information flow sequence for the OTAR SCK generation service when service execution fails in the individual subscriber visited SwMI MM.

NOTE 2: The exceptional operation can take place if the OTAR SCK generation service has been invoked according to the case 1) as defined in clause 13.5.

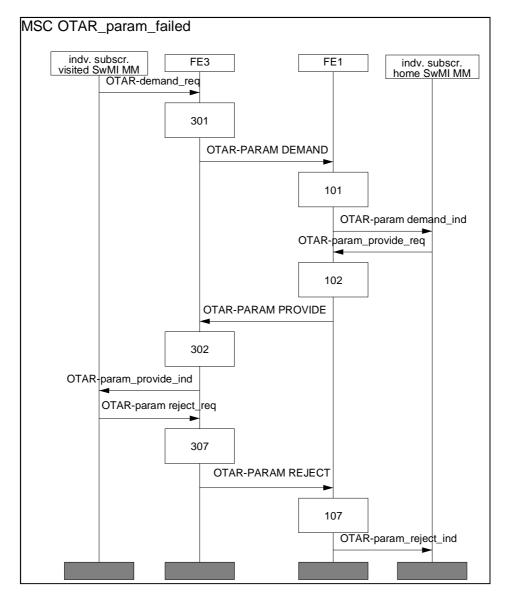


Figure 29.6: Failed OTAR SCK generation service

29.3.2 Failed individual subscriber visited SwMI MM initiated OTAR SCK delivery

Figure 29.7 illustrates the information flow sequence for the OTAR SCK delivery service when the individual subscriber home SwMI MM rejects the service.

NOTE: The exceptional operation can take place if the OTAR SCK delivery service has been invoked according to the case 2) as defined in clause 13.5.

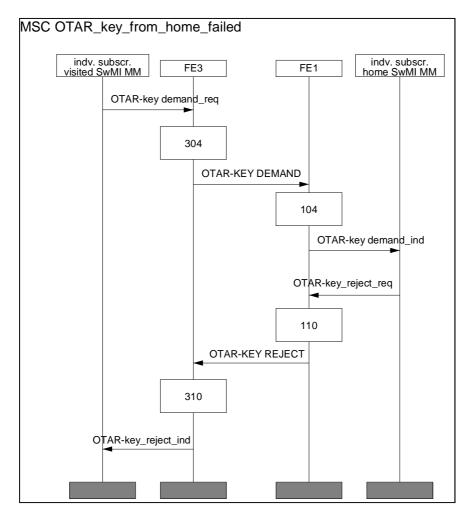


Figure 29.7: Failed individual subscriber visited SwMI MM initiated OTAR SCK delivery

29.3.3 Failed individual subscriber home SwMI MM initiated OTAR SCK delivery

Figure 29.8 illustrates the information flow sequence for the OTAR SCK delivery service when the individual subscriber visited SwMI MM rejects the service.

NOTE: The exceptional operation can take place if the OTAR SCK delivery service has been invoked according to the case 3) as defined in clause 13.5.

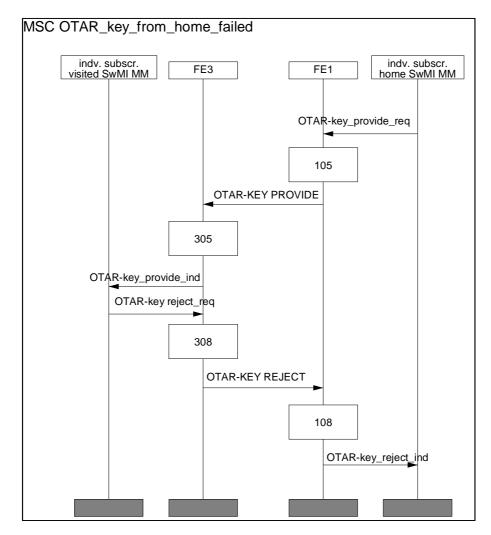


Figure 29.8: Failed individual subscriber home SwMI MM initiated OTAR SCK delivery

29.3.4 Failed subsequent use of OTAR SCK generation parameters

Figure 29.9 illustrates the information flow sequence for the OTAR SCK generation service when the service is unsuccessful in the case of use of OTAR SCK generation parameters.

NOTE: The exceptional operation can take place if the OTAR SCK generation service has been invoked according to the case 4) as defined in clause 13.5.

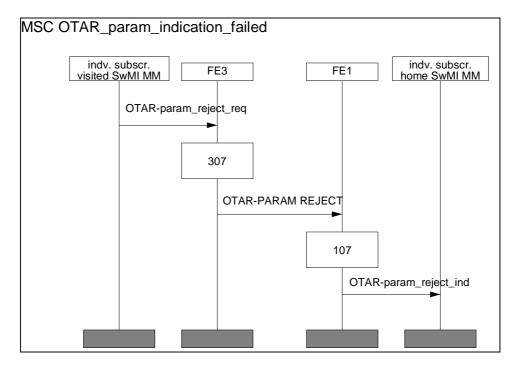


Figure 29.9: Failed subsequent use of OTAR SCK generation parameters

29.4 FE actions for OTAR

29.4.1 FE actions of FE1

- 101 Upon receipt of the OTAR-PARAM DEMAND requesting the OTAR SCK generation parameters, FE1 shall send the home SwMI MM the corresponding OTAR-param demand_ind.
- 102 Upon receipt of the OTAR-param provide_req containing the OTAR SCK generation parameters, FE1 shall send FE3 the corresponding OTAR-PARAM PROVIDE or OTAR-EXTENDED PARAM PROVIDE.
- 103 Upon receipt of the OTAR-PARAM RESULT indicating that the operation was successful, FE1 shall send the home SwMI MM the corresponding OTAR-param result_ind.
- 104 Upon receipt of the OTAR-KEY DEMAND requesting the OTAR SCK delivery parameters, FE3 shall send the home SwMI MM the corresponding OTAR-key demand_ind.
- 105 Upon receipt of the OTAR-key provide_req containing the OTAR SCK delivery parameters, FE1 shall send FE3 the corresponding OTAR-KEY PROVIDE or OTAR-EXTENDED KEY PROVIDE.
- 106 Upon receipt of the OTAR-KEY RESULT indicating the result of the operation, FE1 shall send the home SwMI MM the corresponding OTAR-key result_ind.
- 107 Upon receipt of the OTAR-PARAM REJECT indicating that the operation has failed, FE1 shall send the home SwMI MM the corresponding OTAR-param reject_ind.
- 108 Upon receipt of the OTAR-KEY REJECT indicating that the operation has failed, FE1 shall send home SwMI MM the corresponding OTAR-key reject_ind.

109 Upon receipt of the OTAR-param reject_req indicating that the OTAR SCK generation parameters operation is rejected, FE1 shall send FE3 the corresponding OTAR-PARAM REJECT.

29.4.2 FE actions of FE3

- 301 Upon receipt of the OTAR-param demand_req indicating that the OTAR SCK generation parameters are requested, FE3 shall send FE1 the corresponding OTAR-PARAM DEMAND.
- 302 Upon receipt of the OTAR-PARAM PROVIDE or OTAR-EXTENDED PARAM PROVIDE containing the OTAR SCK/SCKX generation parameters, FE3 shall send the individual subscriber visited SwMI MM the corresponding OTAR-param provide_ind.
- 303 Upon receipt of the OTAR-param result_req indicating that the OTAR SCK generation parameters operation was successful, FE3 shall send FE1 the corresponding OTAR-PARAM RESULT.
- 304 Upon receipt of the OTAR-key demand_req indicating that the OTAR SCK delivery parameters are requested, FE3 shall send FE1 the corresponding OTAR-KEY DEMAND.
- 305 Upon receipt of the OTAR-KEY PROVIDE or OTAR-EXTENDED KEY PROVIDE containing the OTAR SCK delivery parameters, FE3 shall send the individual subscriber visited SwMI MM the OTAR-key provide_ind.
- 306 Upon receipt of the OTAR-key result_req indicating that the OTAR SCK delivery the result of the operation, FE3 shall send FE1 the corresponding OTAR-KEY RESULT.
- 307 Upon receipt of the OTAR-param reject_req indicating that the OTAR SCK generation parameters operation has failed, FE3 shall send FE1 the corresponding OTAR-PARAM REJECT.
- 308 Upon receipt of the OTAR-key reject_req indicating that the OTAR SCK delivery operation has failed, FE3 shall send FE1 the corresponding OTAR-KEY REJECT.
- 309 Upon receipt of the OTAR-PARAM REJECT indicating that the operation has failed, FE3 shall send the individual subscriber visited SwMI MM the corresponding OTAR-param reject_ind.

Individual subscriber database recovery - stage 2 information flow sequences

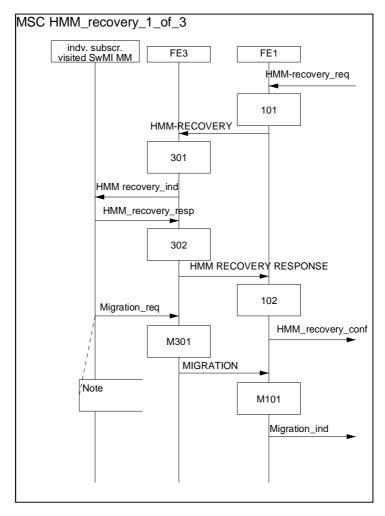
30.1 General

This clause defines the information flow sequences for the IDR service as defined in clause 14.

30.2 Normal operation

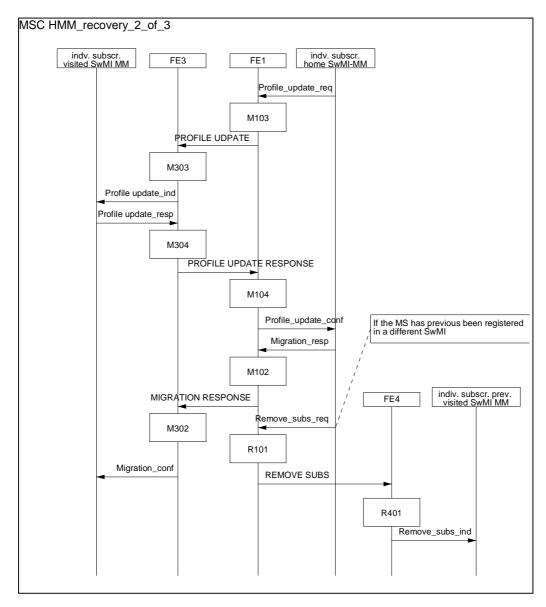
30.2.1 HMM recovery

Figures 30.1, 30.2 and 30.3 illustrate the information flow sequence for the HMM recovery service as defined in case 1) in clause 14.4.



NOTE: The virtual migration or the virtual restricted migration, as applicable and as defined in clauses 6 and 7, respectively, shall be carried out for each individual subscriber that is recorded as migrated in the I-VDB. However, the case 3b) as defined in clause 6.5 shall not be applicable in the case of HMM recovery, i.e. if the SS-migration profiles are exchanged as part of the virtual migration they shall be exchanged before the final migration approval.

Figure 30.1: The HMM recovery (sheet 1 of 3)



NOTE: The virtual RSI shall be carried out for each recovered individual subscriber if the previous individual subscriber visited SwMI MM exists for the subscriber.

Figure 30.2: The HMM recovery (sheet 2 of 3)

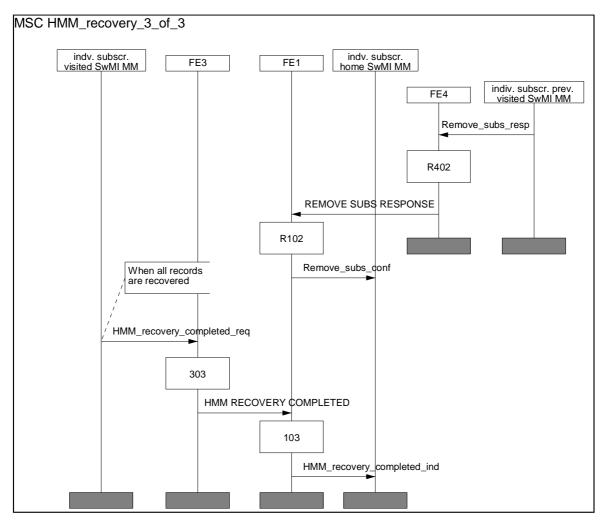
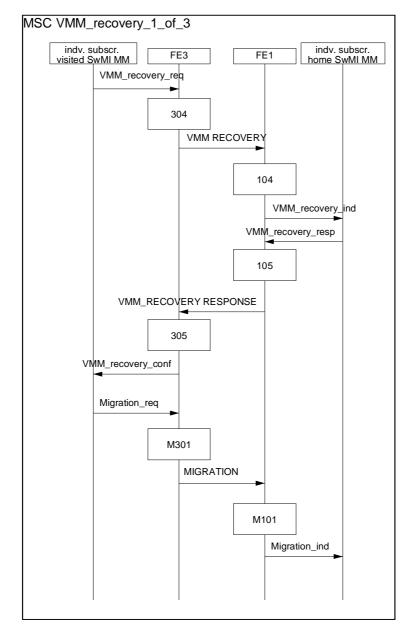


Figure 30.3: The HMM recovery (sheet 3 of 3)

30.2.2 VMM recovery

Figures 30.4, 30.5 and 30.6 illustrate the information flow sequence for the VMM recovery service as defined in case 2) in clause 14.4.



NOTE: The virtual migration or the virtual restricted migration, as applicable and as defined in clauses 6 and 7, respectively, shall be carried out for each individual subscriber that is recorded as migrated in the I-VDB. However, the case 3b) as defined in clause 6.5 shall not be applicable in the case of VMM recovery, i.e. if the SS-migration profiles are exchanged as part of the virtual migration they shall be exchanged before the final migration approval.

Figure 30.4: VMM recovery (sheet 1 of 3)

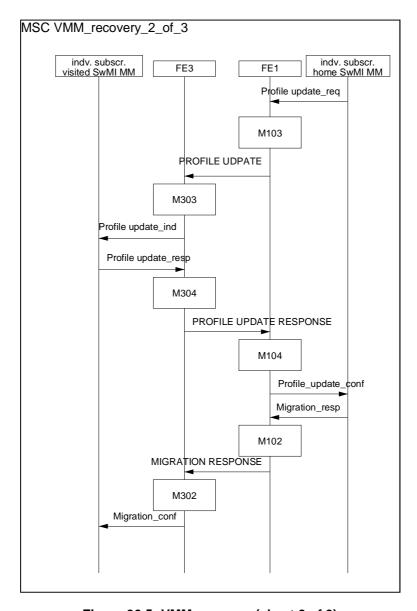


Figure 30.5: VMM recovery (sheet 2 of 3)

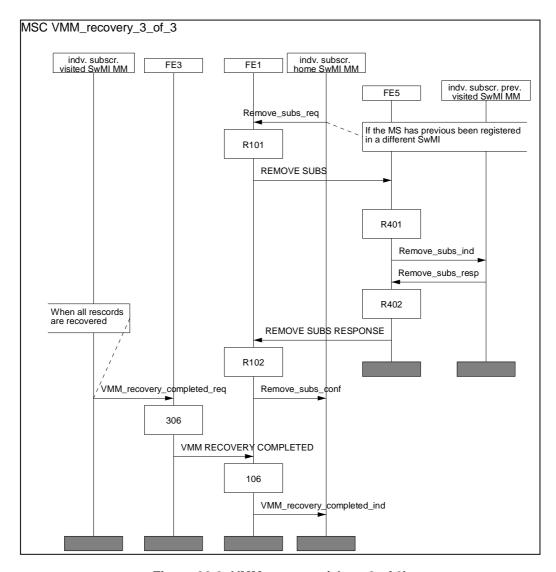


Figure 30.6: VMM recovery (sheet 3 of 3)

30.3 Exceptional operation

30.3.1 Rejection of HMM recovery

Figure 30.7 illustrates the information flow sequence for the HMM recovery service when the individual subscriber visited SwMI MM rejects the service.

NOTE: The exceptional operation can take place if the service has been invoked according to the case 1) as defined in clause 14.4.

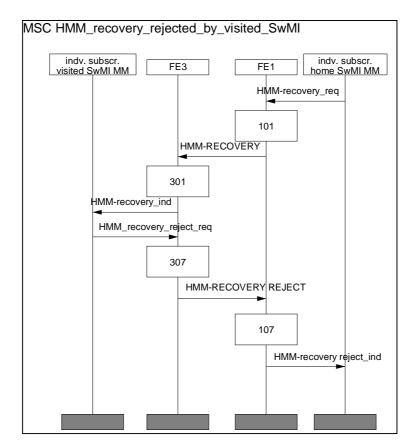


Figure 30.7: Rejection of HMM recovery

30.3.2 Rejection of VMM recovery

Figure 30.8 illustrates the information flow sequence for the VMM recovery service when the individual subscriber visited SwMI MM rejects the service.

NOTE: The exceptional operation can take place if the service has been invoked according to the case 2) as defined in clause 14.4.

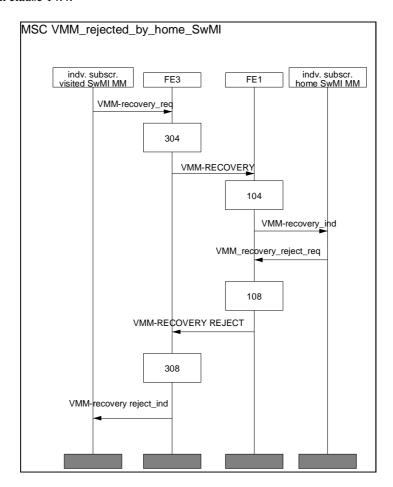


Figure 30.8: Rejection of VMM recovery

30.4 FE actions

30.4.1 FE actions of FE1

- 101 Upon receipt of the HMM-recovery_req requesting the invocation of the HMM recovery, FE1 shall send FE3 the corresponding HMM-RECOVERY.
- 102 Upon receipt of the HMM-RECOVERY RESPONSE confirming the invocation of the HMM recovery, FE1 shall send the individual subscriber home SwMI MM the corresponding HMM-recovery_conf.
- 103 Upon receipt of the HMM-RECOVERY COMPLETED indicating that the completion of the HMM recovery, FE1 shall send the individual subscriber home SwMI MM the corresponding HMM-recovery completed_ind.
- 104 Upon receipt of the VMM-RECOVERY requesting the invocation of the VMM recovery, F13 shall send the individual subscriber home SwMI MM the corresponding VMM-recovery_ind.
- 105 Upon receipt of the VMM-recovery_resp confirming the invocation of the VMM recovery, FE1 shall send FE3 the corresponding VMM-RECOVERY RESPONSE.

- 106 Upon receipt of the VMM-RECOVERY COMPLETED indicating that the completion of the VMM recovery, FE1 shall send the individual subscriber home SwMI MM the corresponding VMM-recovery completed_ind.
- 107 Upon receipt of HMM-RECOVERY REJECT, indicating that the HMM recovery has been rejected by the individual subscriber visited SwMI MM, FE1 shall send the individual subscriber home SwMI MM the corresponding HMM-recovery reject_ind.
- 108 Upon receipt of VMM recovery reject_req, indicating that the VMM recovery has been rejected, FE1 shall send FE3 the corresponding VMM-RECOVERY REJECT.

The FE actions M1xx correspond to the actions 1xx as defined in clause 22.4.1.

The FE actions R1xx correspond to the actions 1xx as defined in clause 24.4.1.

30.4.2 FE actions of FE3

- 301 Upon receipt of the HMM-RECOVERY requesting the invocation of the HMM recovery, FE3 shall send the individual subscriber visited SwMI MM the corresponding HMM-recovery_ind.
- 302 Upon receipt of the HMM-recovery_resp confirming the invocation of the HMM recovery, FE3 shall send FE1 the corresponding HMM-RECOVERY RESPONSE.
- 303 Upon receipt of the HMM-recovery completed_req indicating that the completion of the HMM recovery, FE1 shall send FE3 the corresponding HMM-RECOVERY COMPLETED.
- 304 Upon receipt of the VMM-recovery_req requesting the invocation of the VMM recovery, FE3 shall send FE1 the corresponding VMM-RECOVERY.
- 305 Upon receipt of the VMM-RECOVERY RESPONSE confirming the invocation of the VMM recovery, FE1 shall send the individual subscriber visited SwMI MM the corresponding VMM-recovery_conf.
- 306 Upon receipt of the VMM-recovery completed_req indicating that the completion of the VMM recovery, FE3 shall send FE1 the corresponding VMM-RECOVERY COMPLETED.
- 307 Upon receipt of HMM recovery reject_req, indicating that the HMM recovery has been rejected, FE3 shall send FE1 the corresponding HMM-RECOVERY REJECT.
- 308 Upon receipt of VMM-RECOVERY REJECT, indicating that the VMM recovery has been rejected by the individual subscriber home SwMI MM, FE3 shall send the individual subscriber visited SwMI MM the corresponding VMM-recovery reject_ind.

The FE actions M3xx correspond to the actions 3xx as defined in clause 22.4.2.

30.4.3 FE actions of FE4

The FE actions R4xx correspond to the actions 4xx as defined in clause 24.4.2.

Group attachment - stage 2 information flow sequences

31.1 Normal operation

31.1.1 Group visited SwMI MM initiated group attachment without migration profile exchange

Figure 31.1 illustrates the information flow sequence for the group visited SwMI MM initiated group attachment as defined in clause 15.4 in cases: 1) in which pre-defined migration profile(s) are used, 2), 3 and 4).

NOTE: For the purposes of the group attachment the "visited SwMI" means a SwMI other than the "group home SwMI" i.e. also the "individual subscriber home SwMI" may be a "group visited SwMI".

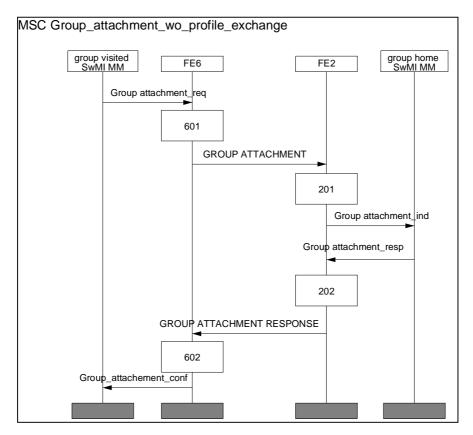


Figure 31.1: Group visited SwMI MM initiated group attachment without migration profile exchange

31.1.2 Group visited SwMI MM initiated first group attachment with migration profile exchange

Figures 31.2 and 31.3 illustrate the information flow sequence for the group visited SwMI MM initiated group attachment as defined in clause 15.4 in cases: 1) in which migration profile(s), both basic and SS-migration profiles, are exchanged across the ISI.

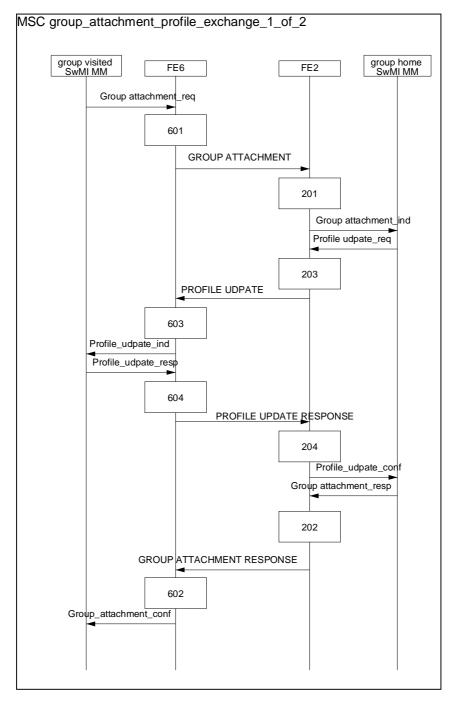


Figure 31.2: Group visited SwMI MM initiated first group attachment with migration profile exchange

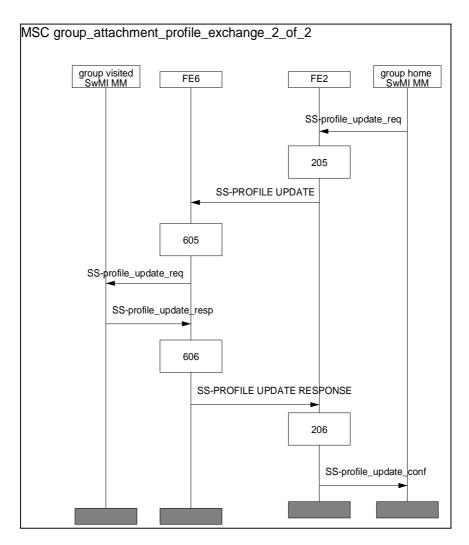


Figure 31.3: Group visited SwMI MM initiated first group attachment with migration profile exchange

31.1.3 Group home SwMI MM initiated group attachment without migration profile exchange

Figure 31.4 illustrates the information flow sequence for the group home SwMI MM initiated group attachment as defined in clause 15.4 in cases: 5) when pre-defined migration profile(s) are used and 6).

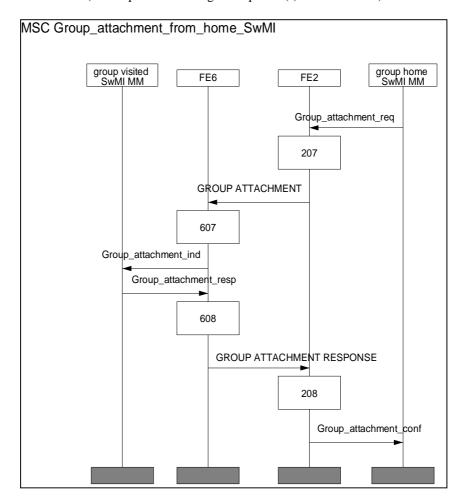


Figure 31.4: Group home SwMI MM initiated group attachment without migration profile exchange

31.1.4 Group home SwMI MM initiated group attachment with migration profile exchange

Figures 31.5 and 31.6 illustrate the information flow sequence for the group home SwMI MM initiated group attachment as defined in clause 15.4 in case: 6) when migration profile(s), both basic and SS-migration profiles, are exchanged across the ISI.

NOTE: The SS-migration profiles can be exchanged before the group attachment request or after the group attachment has been finalized. The following example shows when the SS-migration profile is exchanged after the group attachment has been finalized.

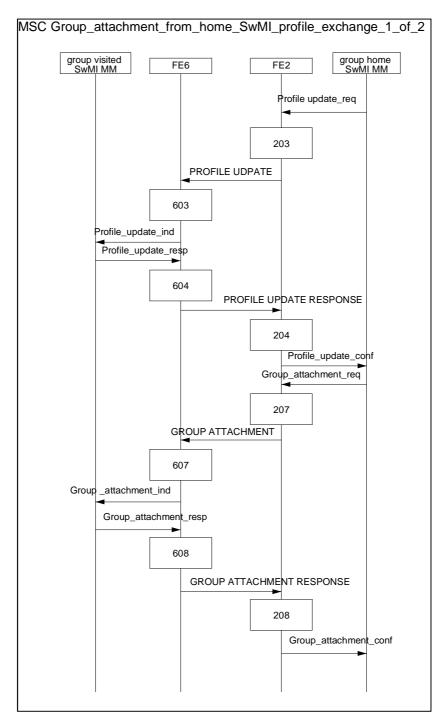


Figure 31.5: Group home SwMI MM initiated group attachment with migration profile exchange

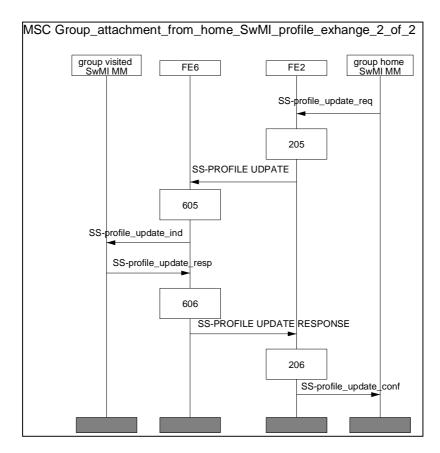


Figure 31.6: Group home SwMI MM initiated group attachment with migration profile exchange

31.2 Exceptional operation

31.2.1 Rejection of group visited SwMI MM initiated group attachment without migration profile exchange

Figure 31.7 illustrates the information flow sequence for the rejection of the group visited SwMI MM initiated group attachment when the group attachment has been initiated as defined in cases 1) to 4) in clause 15.4.

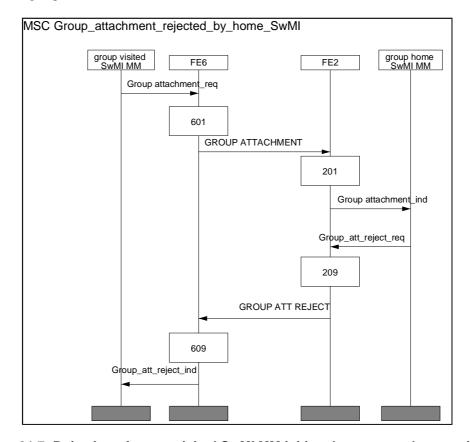


Figure 31.7: Rejection of group visited SwMI MM initiated group attachment with or without migration profile exchange

31.2.2 Rejection of profile update in connection to group home SwMI MM initiated group attachment with migration profile exchange

Figure 31.8 illustrates the information flow sequence for the rejection of a profile update in connection to a group home SwMI MM initiated group attachment when the group attachment has been initiated as defined in clause 15.4 in case 5) with the migration profile exchange. Note, that depending on the rejection cause the group home SwMI MM may continue the group attachment after the profile rejection by using the pre-defined migration profile(s) for the group as shown in clause 31.1.1 or it may reject the group attachment as described in clause 31.2.1.

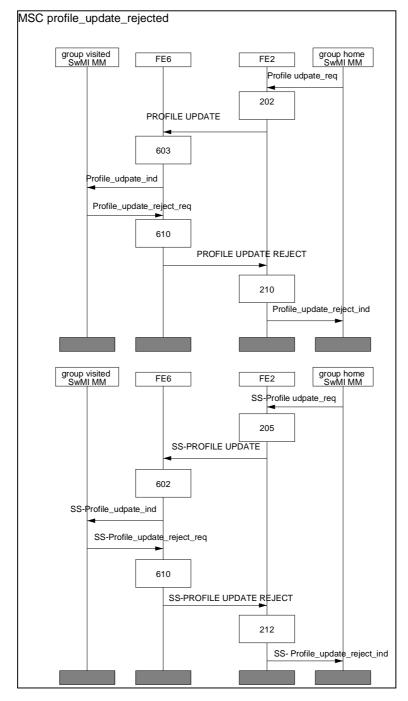


Figure 31.8: Rejection of profile updates in connection to group home SwMI MM initiated group attachment with migration profile exchange

31.2.3 Rejection of group home SwMI MM initiated group attachment without migration profile exchange

Figure 31.9 illustrates the information flow sequence for the rejection of the group home SwMI MM initiated group attachment when the group attachment has been initiated as defined in clause 15.4 in cases: 5) when the pre-defined migration profile(s) are used and 6).

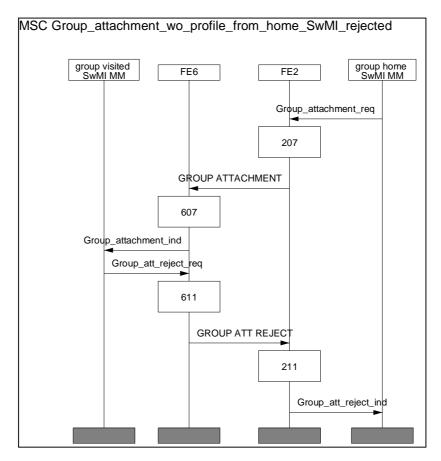


Figure 31.9: Rejection of group home SwMI MM initiated group attachment without migration profile exchange

31.2.4 Rejection of group home SwMI MM initiated group attachment with migration profile exchange

Figure 31.10 illustrates the information flow sequence for the rejection of the group home SwMI MM initiated group attachment when the group attachment has been initiated as defined in clause 15.4 in case 6) when migration profile is exchanged across the ISI.

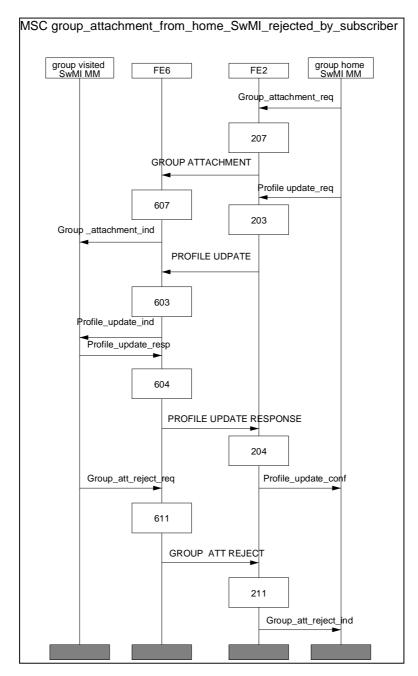


Figure 31.10: Rejection of group home SwMI MM initiated group attachment with migration profile exchange

31.3 FE actions

31.3.1 FE actions of FE2

- 201 Upon receipt of the GROUP ATTACHMENT containing the group attachment request, FE2 shall send the group home SwMI MM Group attachment_ind.
- 202 Upon receipt of the Group attachment_resp indicating that the group attachment has been successfully completed, FE2 shall send FE6 the GROUP ATTACHMENT.RESPONSE.
- 203 Upon receipt of the Profile update_req containing the original basic migration profile of the group, FE2 shall send FE6 the PROFILE UPDATE.
- 204 Upon receipt of PROFILE UPDATE RESPONSE containing the response to the basic migration profile update of the group, FE2 shall send the group home SwMI MM Profile update_conf.
- 205 Upon receipt of the SS-profile update_req containing the original SS-migration profile(s) of the group, FE2 shall send FE6 the SS-PROFILE UPDATE.
- 206 Upon receipt of SS-PROFILE UPDATE RESPONSE containing the response to the original SS-migration profile update, FE2 shall send the group home SwMI MM SS-profile update_conf.
- 207 Upon receipt of the Group attachment_req containing the group attachment request, FE2 shall send FE6 GROUP ATTACHMENT.
- 208 Upon receipt of the GROUP ATTACHMENT RESPONSE indicating that the group attachment has been successfully completed, FE2 shall send the group home SwMI MM Group attachment_conf.
- 209 Upon receipt of the Group att reject_req indicating that the group attachment has been rejected, FE2 shall send FE6 the GROUP ATT REJECT.
- 210 Upon receipt of the PROFILE REJECT indicating that the basic migration profile update has been rejected, FE2 shall send the group home SwMI MM the Profile reject ind.
- 211 Upon receipt of GROUP ATT REJECT indicating that the group attachment has been rejected, FE2 shall send the group home SwMI MM Group att reject_ind.
- 212 Upon receipt of the SS-PROFILE REJECT indicating that the supplementary migration profile update has been rejected, FE2 shall send the group home SwMI MM the SS-Profile reject_ind.

31.3.2 FE actions of FE6

- 601 Upon receipt of Group attachment_req containing the group attachment request, FE6 shall send FE2 the GROUP ATTACHMENT.
- 602 Upon receipt of GROUP ATTACHMENT RESPONSE indicating that the group attachment has been successfully completed, FE6 shall send the group visited SwMI MM the Group attachment_conf.
- 603 Upon receipt of PROFILE UPDATE containing the original basic migration profile of the group, FE6 shall send the group visited SwMI MM the Profile update_ind.
- 604 Upon receipt of the Profile update_resp containing the response to the basic migration profile update of the group, FE6 shall send FE2 the PROFILE UPDATE RESPONSE.
- 605 Upon receipt of the SS-PROFILE UPDATE containing the original SS-migration profile(s) of the group, FE6 shall send the group visited SwMI MM the Profile update_ind.
- 606 Upon receipt of the SS-profile update_resp containing the response to the original SS-migration profile update, FE6 shall send FE2 the SS-PROFILE UPDATE.RESPONSE.
- 607 Upon receipt of the GROUP ATTACHMENT containing the group attachment request, FE6 shall send the group visited SwMI MM the Group attachment_ind.

- 608 Upon receipt of the Group attachment_resp indicating that the group attachment has been successfully completed, FE6 shall send FE2 the GROUP ATTACHMENT RESPONSE.
- 609 Upon receipt of the GROUP ATT REJECT indicating that the group attachment has been rejected, FE6 shall send the group visited SwMI MM the Group att reject_ind.
- Upon receipt of the Profile reject_req indicating that the basic migration profile update has been rejected, FE6 shall send FE2 the PROFILE REJECT.
- 611 Upon receipt of Group att reject_req indicating that the group attachment has been rejected, FE3 shall send FE2 the GROUP ATT REJECT.
- 612 Upon receipt of the SS-Profile reject_req indicating that the supplementary service migration profile update has been rejected, FE6 shall send FE2 the SS-PROFILE REJECT.

Normal operation for group detachment - stage 2 information flow sequences

32.1 Normal operation

32.1.1 Group visited SwMI MM initiated group detachment

Figure 32.1 illustrates the information flow sequence for the group visited SwMI MM initiated group detachment as defined in clause 16.4 in cases 1) to 3).

NOTE: For the purposes of the group detachment the "group visited SwMI" means a SwMI other than the "group home SwMI" i.e. also the "individual subscriber home SwMI" is a "group visited SwMI".

MSC Group_detachment

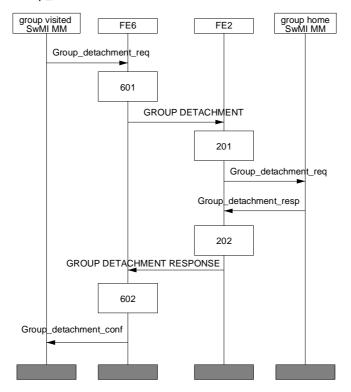


Figure 32.1: Group visited SwMI MM initiated group detachment

32.1.2 Group home SwMI MM initiated group detachment

Figure 32.2 illustrates the information flow sequence for the group home SwMI MM initiated group detachment as defined in clause 16.4 in case 4).

MSC group_detachment_from_home_SwMI

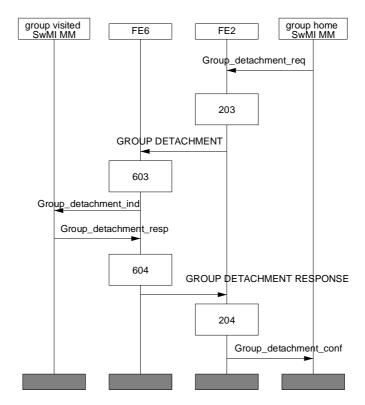


Figure 32.2: Group home SwMI MM initiated group detachment

32.2 Exceptional operation

32.2.1 Rejection of group visited SwMI MM initiated group detachment

Figure 32.3 illustrates the information flow sequence for the group visited SwMI MM initiated group detachment when the group detachment has been initiated as defined in cases 1) to 3).

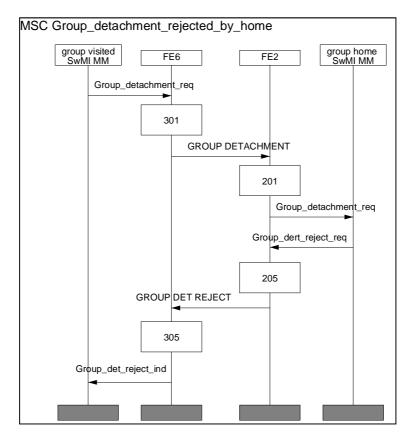


Figure 32.3: Rejection of group visited SwMI MM initiated group detachment

32.2.2 Rejection of group home SwMI MM initiated group detachment rejection

Figure 32.4 illustrates the information flow sequence for the group home SwMI MM initiated group detachment when the group detachment has been initiated as defined in case 4).

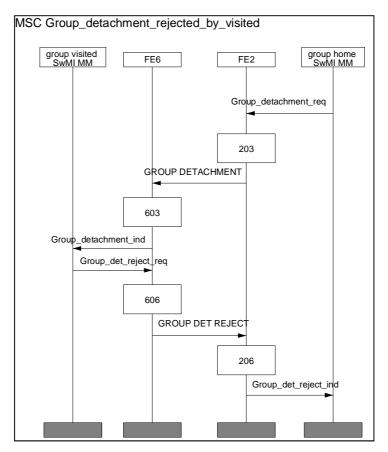


Figure 32.4: Rejection of group home SwMI MM initiated group detachment rejection

32.3 FE actions

32.3.1 FE actions of FE2

- 201 Upon receipt of the GROUP DETACHMENT containing the group detachment request, FE2 shall send the group home SwMI MM Group detachment_ind.
- 202 Upon receipt of the Group detachment_resp indicating that the group detachment has been successfully completed, FE2 shall send FE6 the GROUP DETACHMENT.RESPONSE.
- 203 Upon receipt of the Group detachment_req containing the group detachment request, FE2 shall send FE6 GROUP DETACHMENT.
- 204 Upon receipt of the GROUP DETACHMENT RESPONSE indicating that the group detachment has been successfully completed, FE2 shall send the group home SwMI MM Group detachment_conf.
- 205 Upon receipt of the Group det reject_req indicating that the group detachment has been rejected, FE2 shall send FE6 the GROUP DET REJECT.
- 206 Upon receipt of GROUP DET REJECT indicating that the group detachment has been rejected, FE2 shall send the group home SwMI MM Group det reject_ind.

32.3.2 FE actions of FE3

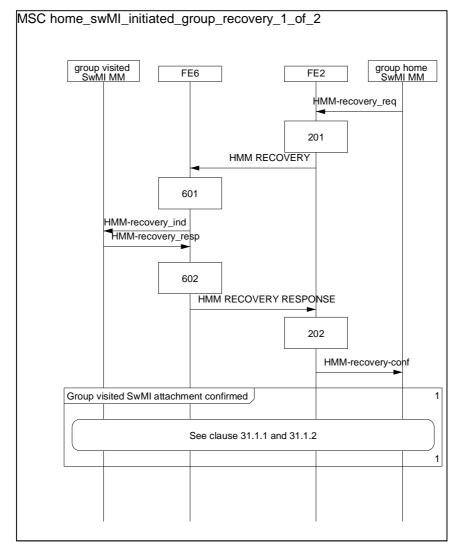
- 601 Upon receipt of Group detachment_req containing the group detachment request, FE6 shall send FE2 the GROUP DETACHMENT.
- 602 Upon receipt of GROUP DETACHMENT RESPONSE indicating that the group detachment has been successfully completed, FE6 shall send the group visited SwMI MM Group detachment_conf.
- 603 Upon receipt of the GROUP DETACHMENT containing the group detachment request, FE6 shall send the group visited SwMI MM Group detachment_ind.
- Upon receipt of the Group detachment_resp indicating that the group detachment has been successfully completed, FE6 shall send FE2 the GROUP DETACHMENT.RESPONSE.
- 605 Upon receipt of the GROUP DET REJECT indicating that the group detachment has been rejected, FE6 shall send the group visited SwMI MM Group det reject_ind.
- 606 Upon receipt of Group det reject_req indicating that the group detachment has been rejected, FE6 shall send FE2 the GROUP DET REJECT.

Group database recovery - stage 2 information flow sequences

33.1 Normal operation

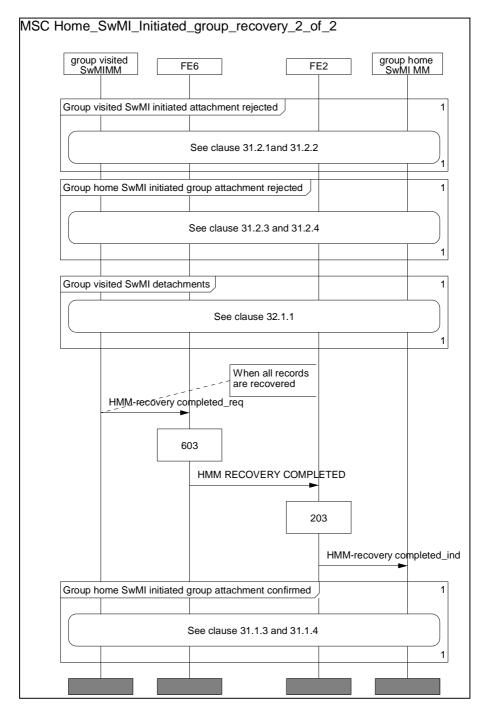
33.1.1 G-HDR

Figures 33.1 and 33.2 illustrate the information flow sequence for the G-HDR as defined in case 1) in clause 17.4.



- NOTE 1: The group recovery related group attachment request shall be sent for each subscriber having an attachment to the group and having the recovery invoking SwMI as group home SwMI.
- NOTE 2: In case of group recovery, if the SS profiles are sent, they shall be sent in conjunction with basic migration profiles.

Figure 33.1: G-HDR (sheet 1 of 2)



NOTE: Upon completion of the HMM recovery completed_ind, the group home SwMI MM may invoke the group home SwMI MM initiated group attachment services for each group attachment that is recorded as valid in the group visited SwMI MM but on which the virtual group attachment has not been invoked.

Figure 33.2: G-HDR (sheet 2 of 2)

33.1.2 G-VDR

Figures 33.3 and 33.4 illustrate the information flow sequence for the G-VDR as defined in case 2) in clause 17.4.

NOTE: The home SwMI in the figures 33.5 to 33.6 is the individual subscriber home SwMI.

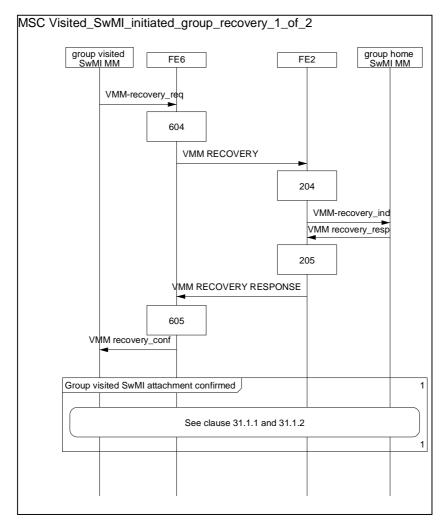
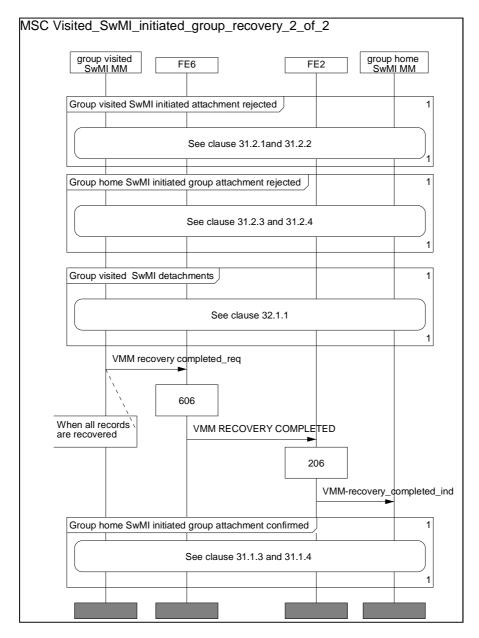


Figure 33.3: G-VDR (sheet 1 of 2)



NOTE: Upon completion of the VMM recovery completed_ind, the group home SwMI MM may invoke the group home SwMI MM initiated group attachment services for each group attachment that is recorded as valid in the group visited SwMI MM but on which the virtual group attachment has not been invoked.

Figure 33.4: G-VDR (sheet 2 of 2)

33.2 Exceptional operation

33.2.1 Rejection of G-HDR

Figure 33.5 illustrates the information flow sequence for the rejection of the G-HDR that has been initiated as defined in case 1) in clause 17.4.

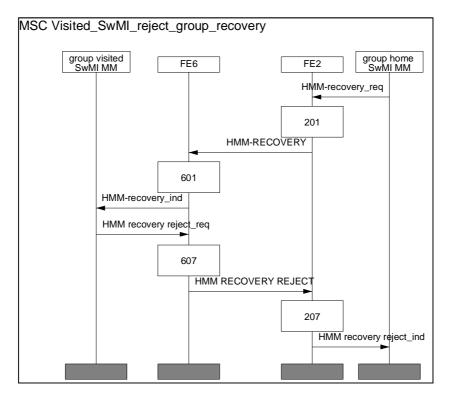


Figure 33.5: Rejection of G-HDR

33.2.2 Rejection of G-VDR

Figure 33.6 illustrates the information flow sequence for the rejection of the G-VDR that has been initiated as defined in case 2) in clause 17.4.

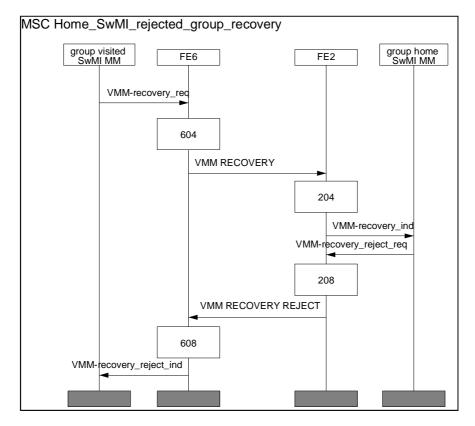


Figure 33.6: Rejection of G-VDR

33.3 FE actions

33.3.1 FE actions of FE2

- 201 Upon receipt of the HMM-recovery_req requesting the invocation of the G-HDR, FE2 shall send FE6 the corresponding HMM-RECOVERY.
- 202 Upon receipt of the HMM-RECOVERY confirming the invocation of the G-HDR, FE2 shall send the group home SwMI MM the corresponding HMM-recovery_conf.
- 203 Upon receipt of the HMM-RECOVERY COMPLETED indicating the completion of the G-HDR, FE2 shall send the group home SwMI MM the corresponding HMM-recovery completed_ind.
- 204 Upon receipt of the VMM-RECOVERY requesting the invocation of the G-VDR, FE2 shall send the group home SwMI MM the corresponding VMM-recovery_ind.
- 205 Upon receipt of the VMM-recovery_resp confirming the invocation of the G-VDR, FE2 shall send FE6 the corresponding VMM-RECOVERY.RESPONSE.
- 206 Upon receipt of the VMM-RECOVERY COMPLETED indicating the completion of the G-VDR, FE2 shall send group home SwMI MM the corresponding VMM-recovery completed_ind.
- 207 Upon receipt of HMM-RECOVERY REJECT indicating the rejection of the G-HDR, FE2 shall send the group home SwMI MM the corresponding HMM-recovery reject_ind.
- 208 Upon receipt of VMM recovery reject_req indicating the rejection of the G-VDR, FE2 shall send FE6 the corresponding VMM-RECOVERY REJECT.

33.3.2 FE actions of FE6

- 601 Upon receipt of the HMM-RECOVERY requesting the invocation of the G-HDR, FE6 shall send the group visited SwMI MM the corresponding HMM-recovery_ind.
- 602 Upon receipt of the HMM-recovery_resp confirming the invocation of the G-HDR, FE6 shall send FE2 the corresponding HMM-RECOVERY.
- 603 Upon receipt of the HMM-recovery completed_req indicating the completion of the G-HDR, FE2 shall send FE3 the corresponding HMM-RECOVERY COMPLETED.
- 604 Upon receipt of the VMM-recovery_req requesting the invocation of the G-VDR, FE6 shall send FE2 the corresponding VMM-RECOVERY.
- 605 Upon receipt of the VMM-RECOVERY confirming the invocation of the G-VDR, FE6 shall send the group visited SwMI MM the corresponding VMM-recovery_conf.
- 606 Upon receipt of the VMM-recovery completed_req indicating the completion of the G-VDR, FE6 shall send the group home SwMI MM the corresponding VMM-RECOVERY COMPLETED.
- 607 Upon receipt of HMM recovery reject_req indicating the rejection of the G-HDR, FE6 shall send FE2 the corresponding HMM-RECOVERY REJECT.
- 608 Upon receipt of HMM-RECOVERY REJECT indicating the rejection of the initiated G-VDR, FE6 shall send the group home SwMI MM the corresponding HMM-recovery reject_ind.

34 Group linking/unlinking - stage 2 information flow scenarios

34.1 Normal operation

This clause is reserved for Group linking/unlinking.

34.2 Exceptional operation - group linking rejected by participating SwMI

This clause is reserved for exceptional operation of Group linking/unlinking.

34.3 FE actions

34.3.1 FE actions of FE5

This clause is reserved for actions of FE5 for Group linking/unlinking.

34.3.2 FE actions of FE6

This clause is reserved for actions of FE6 for Group linking/unlinking.

Linked group attachment/detachment - stage 2 information flow scenarios

35.1 Normal operation

35.1.1 Group linking participating SwMI MM initiated attachment to a linked group

Figure 35.1 illustrates the information flow sequence for group linking participating SwMI initiated handling of the first group attachment to a linked group in a SwMI as defined in clause 19.4.

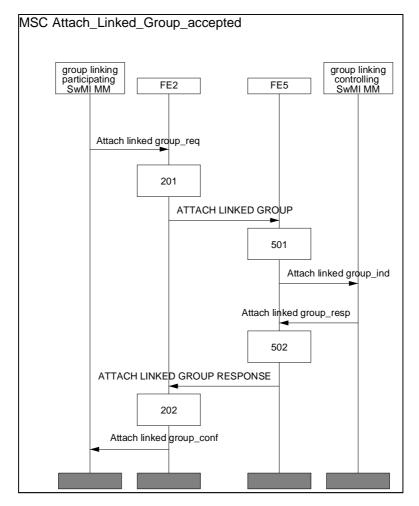


Figure 35.1: Group linking participating SwMI MM initiated first group attachment to a linked group, accepted by the linking controlling SwMI

35.1.2 Group linking participating SwMI MM initiated detachment from a linked group

Figure 35.2 illustrates the information flow sequence for linking participating SwMI handling the last group detachment to a linked group in a linking participating SwMI as defined in clause 20.4.

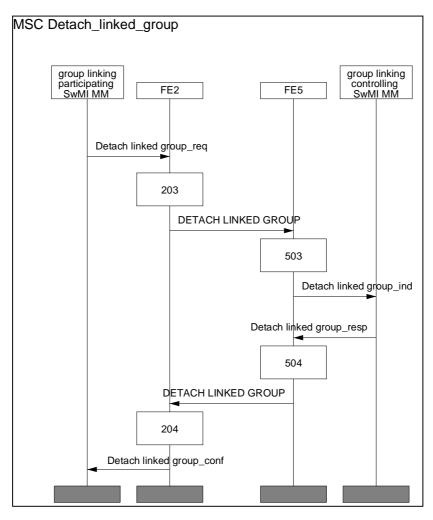


Figure 35.2: Group linking participating SwMI MM initiated last group detachment to a linked group in the linking participating SwMI

35.2 Exceptional operation - attach linked group rejected by linking controlling SwMI

Figure 35.3 illustrates the information flow sequence for linking controlling SwMI rejection of the first group attachment to a linked group in a linking participating SwMI as defined in clause 19.4.

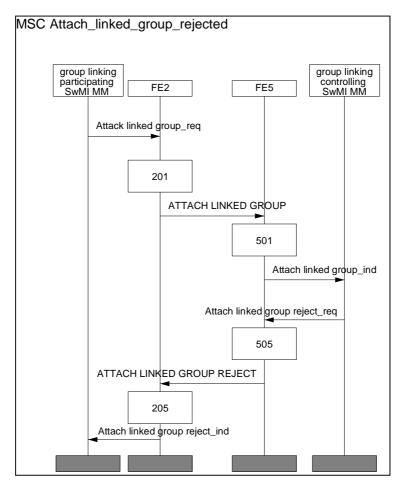


Figure 35.3: Group linking participating SwMI MM initiated first group attachment to a linked group in the group linking participating SwMI, rejected by the group linking controlling SwMI

35.3 FE actions

35.3.1 FE actions of FE2

- 201 Upon receipt of the Attach linked group_req containing the attached group and the linking controlling group FE2 shall send FE5 the ATTACH LINKED GROUP.
- 202 Upon receipt of the ATTACH LINKED GROUP RESPONSE indicating that the service has been successfully completed, FE2 shall send the group linking participating SwMI MM the Attach linked group_conf.
- 203 Upon receipt of the Detach linked group_req containing the detached group and the group linking controlling group FE2 shall send FE5 the DETACH LINKED GROUP. The group home SwMI MM shall re-invoke the service until successfully completed.
- 204 Upon receipt of the DETACH LINKED GROUP RESPONSE indicating that the service has been successfully completed, FE2 shall send the group linking participating SwMI MM the Detach linked group_conf.
- 205 Upon receipt of the ATTACH LINKED GROUP REJECT indicating that the service has been rejected, FE2 shall send the group linking participating SwMI MM the Attach linked group reject_ind.

35.3.2 FE actions of FE5

- 501 Upon receipt of the ATTACH LINKED GROUP with an attached group and a linking controlling group FE5 shall send group linking controlling SwMI MM the Attach linked group_ind.
- 502 Upon receipt of the Attach linked group_resp containing the attached group and the linking controlling group FE5 shall send FE2 the ATTACH LINKED GROUP RESPONSE.
- 503 Upon receipt of the DETACH LINKED GROUP with a detached group and a linking controlling group FE5 shall send the group linking controlling SwMI MM the Detach linked group_ind.
- 504 Upon receipt of the Detach linked group_resp containing the detached group and the linking controlling group FE5 shall send FE2 the DETACH LINKED GROUP RESPONSE.
- 505 Upon receipt of Attach linked group reject_req containing the attached group FE5 shall send FE2 the ATTACH LINKED GROUP REJECT.

36 Definition of stage 2 information flows

36.1 General

The information flow definitions define the information exchange requirements between the FEs in support of the ANF-ISIMM services. Consequently, the information exchange requirements that are due to protocol aspects are not included in the information flows, but are defined in the stage 3 PDU descriptions.

In the tables listing the service elements in information flows, the column headed "_req_ind" or "_resp_conf" indicates which of these service elements are mandatory (M), conditional (C) and optional (O) in the information flows in the respective messages. It the element is conditional, a note specifies when the element is present and when omitted.

36.2 ATTACH LINKED GROUP

ATTACH LINKED GROUP_req/_ind and ATTACH LINKED GROUP_resp/_conf shall be used to request and indicate a group attachment to a linked group and respond to the request or indication, respectively.

The information flow shall be sent from FE2 to FE5 (_req_ind) or from FE5 to FE2 (_resp_conf).

req/_ind resp/_conf Service element GSSI (of attached group) M MNI (of attached group) M M GSSI (linking controlling group) M M M MNI (linking controlling group) M MNI of the group visited SwMI MM M M PISN number (group visited SwMI) 0O 0 Proprietary 0

Table 36.1: ATTACH LINKED GROUP

36.3 ATTACH LINKED GROUP REJECT

ATTACH LINKED GROUP REJECT_req/_ind shall be used to reject the linked group attachment.

The information flow shall be sent from FE5 to FE2.

Table 36.2: ATTACH LINKED GROUP REJECT

Service element	_req/_ind
GSSI (of attached group)	М
MNI (of attached group)	M
Attach linked group reject cause	M
PISN number (group visited SwMI)	0
Proprietary	0

36.4 AUTHENTICATION DEMAND

AUTHENTICATION DEMAND_req/_ind shall be used to request the authentication parameters.

The information flow shall be sent from FE3 to FE1.

Table 36.3: AUTHENTICATION DEMAND

Service element	_req/_ind
ISSI	M
MNI of the subscriber	M
MNI of the group visited SwMI MM	M
Proprietary	0

36.5 AUTHENTICATION RESPONSE

AUTHENTICATION RESPONSE_req/_ind shall be used to provide the visited SwMI MM with the authentication parameters.

The information flow shall be sent from FE1 to FE3.

Table 36.4: AUTHENTICATION RESPONSE

Service element	_req/_ind
ISSI	M
Session Key (KSv)	M
Random Seed (RS)	M
Session Key (KSv')	M
Validity time type (once, hours, days, weeks, no limit)	M
Validity time (132)	C (note)
Proprietary	0
NOTE: Information shall be present if the value of the	Validity time
type is "hours", "days" or "weeks".	

36.6 AUTHENTICATION RESULT

AUTHENTICATION RESULT_req/_ind shall be used to report the successful outcome of the authentication.

The information flow shall be sent from FE3 to FE1.

Table 36.5: AUTHENTICATION RESULT

	Service element	_req/_ind
ISSI		M
Authenti	cation type (Mutual/subscriber/home SwMI MM)	M
Original/	Subsequent use of parameters	M
MNI of th	ne subscriber	C (note)
MNI of the indv. subscr. visited SwMI MM		C (note)
Proprieta	ary	0
NOTE: The information element shall be included in the case of subsequent use of session authentication key parameters in the individual subscriber visited SwMI.		

36.7 AUTH REJECT

AUTH REJECT_req/_ind shall be used to report the rejected authentication or to reject the invoked authentication service.

The information flow shall be sent from FE3 to FE1 or from FE1 to FE3.

Table 36.6: AUTH REJECT

Service element	_req/_ind	
ISSI	M	
Authentication rejection cause	M	
Original/Subsequent use of parameters	M	
MNI of the subscriber	C (note)	
MNI of the indv. subscr. visited SwMI MM C (note		
Proprietary		
NOTE: The information element shall be included in the case of subsequent		
use of session authentication key parameters in the individual		
subscriber visited SwMI.		

36.8 DE-REGISTRATION

DE-REGISTRATION_req/_ind and DE-REGISTRATION_resp/_conf shall be used to invoke the de-registration service across the ISI and to report the successful outcome, respectively.

The information flows shall be sent from FE3 to FE1 (_req_ind) or from FE1 to FE3 (_resp_conf).

Table 36.7: DE-REGISTRATION

Service element	_req_ind	_resp/_conf
ISSI	M	М
MNI of the subscriber	M	-
MNI of the indv. subscr. visited SwMI	M	-
De-registration type	M	-
Age stamp (see note)	M	-
Proprietary	0	0
NOTE: The element shall indicate the age of the de-registration.		

36.9 DE-REG REJECT

DE-REG REJECT_req/_ind shall be used to reject the invoked de-registration service.

The information flow shall be sent from FE1 to FE3.

Table 36.8: DE-REG REJECT

Service element	_req/_ind
ISSI	M
De-registration rejection cause	М
Proprietary	0

36.10 DETACH LINKED GROUP

DETACH LINKED GROUP_req/_ind and DETACH LINKED GROUP_resp/_conf shall be used to request and indicate a group attachment to a linked group and respond to the request or indication, respectively.

The information flow shall be sent from FE2 to FE5 (_req_ind) or from FE5 to FE2 (_resp_conf).

Table 36.9: DETACH LINKED GROUP

Service element	_req/_ind	_resp/_conf
GSSI (of attached group)	M	М
MNI (of attached group)	M	М
GSSI (linking controlling group)	M	М
MNI (linking controlling group)	M	М
MNI of the group visited SwMI MM	M	М
PISN number (group visited SwMI)	0	0
Proprietary	0	0

36.11 GROUP ATTACHMENT

GROUP ATTACHMENT_req/_ind and GROUP ATTACHMENT_resp/_conf shall be used to request and indicate a group attachment and respond to the request or indication, respectively.

The information flows shall be sent from FE2 to FE6 or from FE6 to FE2.

Table 36.10: GROUP ATTACHMENT

Service element	_req/_ind	_resp/_conf
GSSI	М	М
MNI (of the group)	0	-
MNI (of the group visited SwMI MM)	0	-
First/Subsequent group attachment	М	М
Home/Visited SwMI MM initiated	М	М
Profile exchange support	М	-
Subscriber information in group profile support	М	-
ISSI	М	М
MNI (individual subscriber)	0	0
Pre-defined profile set reference(s), preferred set/used set	0	0
Pre-defined profile set reference(s), acceptable set	0	-
Recovery	М	М
Age stamp	0	0
PISN number digits (of the group visited SwMI MM)	0	-
PISN number digits (of the group home SwMI MM)	-	0
Proprietary	0	0
Group linking information	0	0

36.12 GROUP ATT REJECT

GROUP ATT REJECT_req/_ind shall be used to indicate the rejection of requested group attachment.

The information flow shall be sent from FE2 to FE6 or from FE6 to FE2.

Table 36.11: GROUP ATT REJECT

Camilaa alamant	
Service element	_req/_ind
GSSI	M
First/Subsequent group attachment	М
ISSI	М
MNI (individual subscriber)	0
Group attachment rejection cause	М
Recovery	М
Age stamp	0
Proprietary	0

36.13 GROUP DETACHMENT

GROUP DETACHMENT_req/_ind and GROUP DETACHMENT_resp/_conf shall be used to indicate the group detachment and respond to the indication, respectively.

The information flows shall be sent from FE2 to FE6 or from FE6 to FE2.

Table 36.12: GROUP DETACHMENT

Service element	_req/_ind	_resp/_conf
GSSI	М	M
MNI (of the group)	М	-
MNI (of the visited SwMI MM)	М	-
Last/Not last group detachment	М	М
ISSI (detached from the group)	М	М
MNI (individual subscriber detached from the group)	0	0
Recovery (recovery/no recovery)	М	М
Age stamp	0	0
Proprietary	0	0

36.14 GROUP DET REJECT

GROUP DET REJECT_req/_ind shall be used to indicate the rejection of requested group detachment.

The information flow shall be sent from FE2 to FE6 or from FE6 to FE2.

Table 36.13: GROUP DET REJECT

Service element	_req/_ind
GSSI	М
Last/Not last group detachment	М
ISSI	М
MNI (individual subscriber)	0
Group detachment rejection cause	М
Recovery	М
Age stamp	0
Proprietary	0

36.15 HMM RECOVERY

HMM RECOVERY_req/_ind shall be sent to invoke the I-HMM and the G-HDR; HMM RECOVERY_resp/_conf shall be sent to acknowledge the invocation.

The request/indication information flow shall be sent:

- in the case of I-HMM recovery, from FE1 to FE3; and
- in the case of G-HDR, from FE2 to FE6.

The response/confirm information flow shall be sent:

- in the case of I-HMM recovery, from FE3 to FE1; and
- in the case of G-HDR, from FE6 to FE2.

Table 36.14: HMM RECOVERY

Service element	_req/_ind	_resp/_conf
Recovery type (I-HMM or G-HDR)	M	М
MNI of the indv. subscr. or group home SwMI MM	М	М
MNI of the indv. subscr. or group visited SwMI MM	M	М
Proprietary	0	0

36.16 HMM RECOVERY COMPLETED

HMM RECOVERY COMPLETED_req/_ind shall be used to report the completion of the I-HMM and the G-HDR.

The request/indication information flow shall be sent:

- in the case of I-VMM recovery, from FE3 to FE1; and
- in the case of G-VDR, from FE6 to FE2.

Table 36.15: HMM RECOVERY COMPLETED

Service element	_req/_ind
Recovery type (ind. subscriber or group)	M
MNI of the indv. subscr. or group home SwMI MM	M
MNI of the indv. subscr. or group visited SwMI MM	M
Proprietary	0

36.17 HMM RECOVERY REJECT

HMM RECOVERY REJECT_req/_ind shall be used to reject the I-HMM and the G-HDR.

The request/indication information flow shall be sent:

- in the case of I-HMM recovery, from FE3 to FE1; and
- in the case of G-HDR, from FE6 to FE2.

Table 36.16: HMM RECOVERY REJECT

Service element	_req/_ind
Recovery type (ind. Subscriber or group)	M
MNI of the indv. subscr. or group home SwMI MM	M
MNI of the indv. subscr. or group visited SwMI MM	M
Recovery rejection cause	M
Proprietary	0

36.18 LINKING

This clause is reserved for description of the LINKING primitive.

Table 36.17: Void

36.19 LINKING COMMAND

This clause is reserved for description on the LINKING COMMAND primitive.

Table 36.18: Void

36.20 LINKING REJECT

This clause is reserved for description on the LINKING REJECT primitive.

Table 36.19: Void

36.21 MIGRATION

MIGRATION_req/_ind and MIGRATION_resp/_conf shall be used to validate the individual subscriber's migration and to grant the requested migration, respectively.

The request/indication information flow shall be sent from FE3 to FE1; the response/confirm information flow shall be sent from FE1 to FE3.

Table 36.20: MIGRATION

Service element	_req/_ind	_resp/_conf
ISSI	M	М
MNI (of the individual subscriber)	M	-
MNI (of the indv. subscr. visited SwMI MM)	М	-
Migration type	М	М
Restricted migration support	M	-
MNI (of the previous visited SwMI MM)	-	0
Pre-defined profile set references	M	М
Profile exchange support	M	ı
Group information in subscriber profile support	M	-
Authentication invocation	М	-
Recovery	М	М
Call restoration support	M	-
Age stamp	0	-
PISN number digits (of the indv. subscr. visited SwMI MM)	0	-
Proprietary	0	0

36.22 MIGRATION REJECT

MIGRATION REJECT_req/_ind and MIGRATION REJECT_resp/_conf shall be used to reject the individual subscriber's migration and to acknowledge the rejection, respectively.

The request/indication information flow shall be sent from FE1 to FE3 or from FE3 to FE1; the response/confirm information flow shall be sent from FE1 to FE3.

Table 36.21: MIGRATION REJECT

Service element	_req/_ind	_resp/_conf
ISSI	М	М
Migration rejection cause	М	-
Recovery	М	М
MNI (of the individual subscriber)	0	-
Proprietary	0	0

36.23 OTAR-KEY DEMAND

OTAR-KEY DEMAND_req/_ind shall be used to invoke the OTAR SCK delivery service across the ISI from the visited SwMI MM.

The information flow shall be sent from FE3 to FE1.

Table 36.22: OTAR-KEY DEMAND

Service element	_req/_ind
ISSI	М
MNI of the subscriber	М
MNI of the indv. subscr. visited SwMI MM	M
SCKN(s)	М
Proprietary	0

36.24 OTAR-KEY PROVIDE

OTAR-KEY PROVIDE_req/_ind shall be used to convey the requested OTAR SCK delivery service parameters or to invoke the service across the ISI from the home SwMI MM.

The information flow shall be sent from FE3 to FE1 or from FE1 to FE3.

Table 36.23: OTAR-KEY PROVIDE

Service element	_req/_ind
ISSI	М
RSO	M
SCKN(s)	M (note 1)
SCK-VN(s)	M (note 1)
SSCK(s)	M (note 1)
Home/Visited SwMI MM initiated	М
MNI of the subscriber	C (note 2)
MNI of the indv. subscr. visited SwMI MM	C (note 2)
Proprietary	0
NOTE 1: One SCKN, SCK-VN and SSCK shall form a set. NOTE 2: The information shall be present if the OTAR SCK delivery service is	

36.24a OTAR-EXTENDED KEY PROVIDE

OTAR-EXTENDED KEY PROVIDE_req/_ind shall be used to convey the requested OTAR SCK delivery service parameters or to invoke the service across the ISI from the home SwMI MM.

The information flow shall be sent from FE3 to FE1 or from FE1 to FE3.

Table 36.23a: OTAR-EXTENDED KEY PROVIDE

Service element	_req/_ind
ISSI	М
RSO	М
SCKN(s)	M (note 1)
SCK-VN(s)	M (note 1)
SSCKX(s)	M (note 1)
Home/Visited SwMI MM initiated	М
MNI of the subscriber	C (note 2)
MNI of the indv. subscr. visited SwMI MM	C (note 2)
Proprietary	0
NOTE 1: One SCKN, SCK-VN and SSCKX shall form a set.	
NOTE 2: The information shall be present if the OTAR SCK delivery service is invoked by the individual subscriber home SwMI MM.	

36.25 OTAR-KEY REJECT

OTAR-KEY REJECT_req/_ind shall be used to reject the invoked OTAR SCK delivery service or to report the unsuccessful outcome of the OTAR SCK delivery service in the visited SwMI.

The information flow shall be sent from FE3 to FE1 or from FE1 to FE3.

Table 36.24: OTAR-KEY REJECT

Service element	_req/_ind
ISSI	M
OTAR SCK key rejection cause	M
Proprietary	0

36.26 OTAR-KEY RESULT

OTAR-KEY RESULT_req/_ind shall be used to report the successful outcome of the OTAR SCK delivery service.

The information flow shall be sent from FE3 to FE1.

Table 36.25: OTAR-KEY RESULT

Service element	_req/_ind
ISSI	M
SCK number and result	M (note)
Proprietary	0
NOTE: The element may be repeated.	

36.27 OTAR-PARAM DEMAND

OTAR- PARAM DEMAND_req/_ind shall be used to invoke the OTAR SCK generation service across the ISI.

The information flow shall be sent from FE3 to FE1.

Table 36.26: OTAR-PARAM DEMAND

Service element	_req/_ind
ISSI of the subscriber	М
MNI of the subscriber	M
MNI of the indv. subscr. visited SwMI MM	М
Proprietary	0

36.28 OTAR-PARAM PROVIDE

OTAR-PARAM PROVIDE_req/_ind shall be used to convey the OTAR SCK generation service parameters.

The information flow shall be sent from FE1 to FE3.

Table 36.27: OTAR-PARAM PROVIDE

Service element	_req/_ind
ISSI	М
KSOv	М
RSO	М
Validity time (once, hours, days, weeks, no limit)	М
Proprietary	0

36.28a OTAR-EXTENDED PARAM PROVIDE

OTAR-EXTENDED PARAM PROVIDE_req/_ind shall be used to convey the OTAR SCK generation service parameters.

The information flow shall be sent from FE1 to FE3.

Table 36.28A: OTAR-EXTENDED PARAM PROVIDE

Service element	_req/_ind
ISSI	M
KSOXv	M
RSO	M
Validity time (once, hours, days, weeks, no limit)	M
Proprietary	0

36.29 OTAR-PARAM REJECT

OTAR- PARAM REJECT_req/_ind shall be used to reject the invoked OTAR SCK generation service or to report the unsuccessful outcome of the OTAR SCK generation service in the visited SwMI.

The information flow shall be sent from FE1 to FE3 or from FE3 to FE1.

Table 36.29: OTAR-PARAM REJECT

Service element	_req/_ind
ISSI	M
OTAR SCK parameter rejection cause	M
SCK number (SCKN)	M
Original/Subsequent use of parameters	M
MNI of the subscriber	C (note)
MNI of the indv. subscr. visited SwMI MM	C (note)
Proprietary	0
NOTE: The information element shall be included in the case of subsequent use of OTAR SCK generation parameters in the individual subscriber visited SwMI.	

36.30 OTAR-PARAM RESULT

OTAR- PARAM PROVIDE_req/_ind shall be used to report the successful outcome of the OTAR SCK generation service.

The information flow shall be sent from FE3 to FE1.

Table 36.30: OTAR-PARAM RESULT

Service element	_req/_ind
ISSI	M
SCK number (SCKN)	M
Original/Subsequent use of parameters	M
MNI of the subscriber	C (note)
MNI of the indv. subscr. visited SwMI MM	C (note)
Proprietary	0
NOTE: The information element shall be included in the case of subsequent use of OTAR SCK generation parameters in the individual subscriber visited SwMI.	

36.31 PROFILE REJECT

PROFILE REJECT_req/_ind shall be used to reject the profile update.

The flow shall be sent from FE3 to FE1 when related to an ISSI.

The flow shall be sent from FE6 to FE2 when related to a GSSI.

Table 36.31: PROFILE REJECT

Service element	_req/_ind
ISSI or GSSI	М
Profile rejection cause	M
Recovery (recovery/no recovery)	M
Proprietary	0

36.32 PROFILE UPDATE

PROFILE UPDATE_req/_ind and PROFILE UPDATE_resp/_conf shall be used to invoke the profile update service across the ISI and to report the successful outcome of the service, respectively.

The request/indication information flow shall be sent from FE1 to FE3 when related to an ISSI or from FE2 to FE6 when related to a GSSI; the response/confirm information flow shall be sent from FE3 to FE1 when related to an ISSI or from FE6 to FE2 when related to a GSSI.

Table 36.32: PROFILE UPDATE

Service element	_req/_ind	_resp/_conf
SSI (ISSI or GSSI)	M	M
MNI (of the ind. subscriber or of the group)	0	-
MNI (of the indv. subscr. or group visited SwMI MM)	0	-
Profile type (individual subscriber/group)	M	M
Basic migration profile (original)	М	-
Basic migration profile info	-	M
Basic migration profile (temporary)	-	C (note)
SS-profile update indicator	M	-
Recovery (recovery/no recovery)	M	M
Proprietary	0	0
NOTE: The information shall be present if the value of	of the "Basic migration	n profile info" is
"Redefined by the visited SwMI MM", otherwise	se the element shall I	be omitted.

36.33 REMOTE UNLINKING

This clause is reserved for description on the REMOTE UNLINKING primitive.

Table 36.33: Void

36.34 REMOVE REJECT

REMOVE REJECT_req/_ind shall be used to reject the invoked RSI service.

The flow shall be sent from FE3 to FE1.

Table 36.34: REMOVE REJECT

Service element	_req/_ind
ISSI	М
MNI (of the subscriber)	M
RSI rejection cause	M
Recovery	M
Proprietary	0

36.35 REMOVE SUBS

REMOVE SUBS_req/_ind and REMOVE SUBS_resp/_conf shall be used to invoke the RSI service across the ISI and to report the successful outcome of the service, respectively.

The request/indication information flow shall be sent from FE1 to FE3; the response/confirm information flow shall be sent from FE3 to FE1.

Table 36.35: REMOVE SUBS

Service element	_req/_ind	_resp/_conf
ISSI	M	M
MNI (of the subscriber)	M	M
MNI (of the previous visited SwMI MM)	M	-
Migration type	M	-
Call restoration support (of the visited SwMI)	M	-
Forced removal	0	-
MNI (of the visited SwMI)	C (note 1)	-
PISN number (of the indv. subscr. visited SwMI MM)	C (note 1)	-
Recovery	M	M
Age stamp	C (note 2)	-
Proprietary	0	0

NOTE 1: The element shall be present if the Migration type is either Migration with call restoration or Restricted migration with call restoration and if the Call restoration support (of the individual subscriber visited SwMI MM) is Supported.

NOTE 2: The element shall be included if the age of the recorded migration is not zero.

36.36 SS-PROFILE REJECT

SS-PROFILE REJECT_req/_ind shall be used to reject the invoked SS-profile update service.

The flow shall be sent from FE3 to FE1 when related to an ISSI or from FE6 to FE2 when related to a GSSI.

Table 36.36: SS-PROFILE REJECT

Service element	_req/_ind
ISSI or GSSI	М
SS-profile rejection cause	М
Recovery (recovery/no recovery)	М
Proprietary	0

36.37 SS-PROFILE UPDATE

SS-PROFILE UPDATE_req/_ind and SS-PROFILE UPDATE_resp/_conf shall be used to invoke the SS-profile update service across the ISI and to report the successful outcome of the service, respectively.

The request/indication information flow shall be sent from FE1 to FE3 when related to an ISSI or from FE2 to FE6 when related to a GSSI; the response/confirm information flow shall be sent from FE3 to FE1 when related to an ISSI or from FE6 to FE2 when related to a GSSI.

Table 36.37: SS-PROFILE UPDATE

Service element	_req/_ind	_resp/_conf
ISSI or GSSI	M	M
MNI (of the ind. subscriber or of the group)	0	-
MNI (of the indv. subscr. or group visited SwMI MM)	0	-
Profile type (individual subscriber/group)	M	М
Recovery (recovery/no recovery)	M	M
SS-migration profile(s) (original)	M	-
Not supported SSs	-	С
Temporary SS-migration profile info	ı	O (note)
Proprietary	0	0
NOTE: The element may be repeated; one element shall contain information on one temporary SS-migration profile.		

36.38 UNLINKING

This clause is reserved for description on the UNLINKING primitive.

Table 36.38: Void

36.39 UNLINKING REJECT

This clause is reserved for description on the UNLINKING REJECT primitive.

Table 36.39: Void

36.40 VMM RECOVERY

VMM RECOVERY_req/_ind shall be sent to invoke the I-VMM and the G-VDR; VMM RECOVERY_resp/_conf shall be sent to acknowledge the invocation.

The request/indication information flow shall be sent:

- in the case of I-VMM recovery, from FE3 to FE1; and
- in the case of G-VDR, from FE6 to FE2.

The response/confirm information flow shall be sent:

- in the case of I-VMM recovery, from FE1 to FE3; and
- in the case of G-VDR, from FE2 to FE6.

Table 36.40: VMM RECOVERY

Service element	_req/_ind	_resp/_conf
Recovery type (I-VMM or G-VDR)	M	-
MNI of the indv. subscr. or group visited SwMI MM	M	М
MNI of the indv. subscr. or group home SwMI MM	M	M
Proprietary	0	0

36.41 VMM RECOVERY COMPLETED

VMM RECOVERY COMPLETED_req/_ind shall be used to report the completion of the I-VMM and the G-VDR.

The request/indication information flow shall be sent:

- in the case of I-VMM recovery, from FE3 to FE1; and
- in the case of G-VDR, from FE6 to FE2.

Table 36.41: VMM RECOVERY COMPLETED

Service element	_req/_ind
Recovery type (I-VMM or G-VDR)	М
MNI of the indv. subscr. or group visited SwMI MM	М
MNI of the indv. subscr. or group home SwMI MM	М
Proprietary	0

36.42 VMM RECOVERY REJECT

VMM RECOVERY REJECT_req/_ind shall be used to reject the I-VMM and the G-VDR.

The request/indication information flow shall be sent:

- in the case of I-VMM recovery, from FE1 to FE3; and
- in the case of G-VDR, from FE2 to FE6.

Table 36.42: VMM RECOVERY REJECT

Service element	_req/_ind
Recovery type (ind. subscriber or group)	М
MNI of the indv. subscr. or group visited SwMI MM	М
MNI of the indv. subscr. or group home SwMI MM	М
Recovery rejection cause	М
Proprietary	0

36.43 Profiles

36.43.1 Basic migration profiles

36.43.1.1 Group basic migration profile (original and temporary)

Table 36.43 defines the contents of a basic migration profile (original and temporary) for group.

Table 36.43: Group basic migration profile (original and temporary)

Information element	_req/_ind	_resp/_conf
Profile status	M	М
Point-to-multipoint service	M	M
Point-to-multipoint acknowledged service	M	M
Point-to-multipoint broadcast service	M	М
Speech service	M	M
Circuit mode unprotected data service	M	M
Circuit mode protected (low) data service	M	М
Circuit mode protected (high) data	M	M
Interleaving depth	M	М
IP service	M	M
Al encryption state list	M	-
Al encryption state	-	М
End-to-end encryption service	M	M
Group attachment/detachment	M	M
Number of SS-information	M	M
SS information	C (note 1)	-
SS type (note 2)	M	
SS status (note 2)	M	
SS information response	-	C (note 1)
SS type (note 3)		M
SS response status (note 3)		M
Default SS information	M	M
SDS profile	0	0
Pre-defined short message	M	
User defined short message	M	
User defined Data 1	M	
User defined Data 2	M	
User defined Data 3	M	
User defined Data 4	M	
Maximum number of timeslots	0	0

Information element	_req/_ind	_resp/_conf
Call time-out timer (T310)	0	0
Call time-out set-up phase timer (T301)	0	0
Group priority	0	-
Subscriber information	O (repeatable)	-
ITSI	M	
GTSI	0	
Subscriber status	M	
Class of usage	M	
Proprietary	0	
Subscriber information in group profile not supported	-	0
Proprietary	0	0

- NOTE 1: The element shall appear as many times as indicated by the element "Number of SS-information".
- NOTE 2: The information element shall refer to a given supplementary service. The SS type field shall indicate to which supplementary service the information element refers, the status shall assume the following values:
 - supported with SS-migration profile: This value downloaded from group home SwMI to the group visited SwMI indicates that the given supplementary service shall be applied to the subscriber in the group visited SwMI. The corresponding original SS-migration profile will be sent to the visited SwMI;
 - supported without SS-migration profile: This value downloaded from group home SwMI to the group visited SwMI indicates that the given supplementary service shall be applied to the subscriber in the group visited SwMI. Nooriginal SS-migration profile will be sent to the group visited SwMI for the supplementary service;
 - not supported: This value indicates that the group home SwMI requests the supplementary service not to be supported for the subscriber in the group visited SwMI.

This information element shall be repeatable. If the receiving SwMI does not understand the type of a given SS, it shall ignore the SS-information. It shall be used only in profile replacement or update.

- NOTE 3: The information element shall refer to a given supplementary service. The SS type field shall indicate to which supplementary service the information element refers, the response status shall assume the following values:
 - not subscribed: This value indicate that the given supplementary service is not supported by the group visited SwMI to the user;
 - subscribed: This value indicate that the given supplementary service is supported by the group visited SwMI to the user.

This information element shall be repeatable. It shall be used only in profile response.

36.43.1.2 Individual basic migration profile

Table 36.44 defines the contents of the basic migration profile for an individual subscriber.

Table 36.44: Individual basic migration profile

Information element	_req/_ind	_resp/_conf
Profile status	M	М
Point-to-point service	M	М
Point-to-multipoint service	M	М
Point-to-multipoint acknowledged service	M	М
Point-to-multipoint broadcast service	M	М
Speech service	M	М
Circuit mode unprotected data service	M	М
Circuit mode protected (low) data service	M	М
Circuit mode protected (high) data service	M	M
Interleaving depth	M	М
Duplex service	M	М
IP service	M	М
Authentication service	M	М
OTAR SCK generation service	M	М
OTAR SCK delivery service	M	М
Al encryption state list	M	-

Information element	_req/_ind	_resp/_conf
Al encryption state	-	М
End-to-end encryption service	M	М
Number of SS-information	M	М
SS-information	C (note 1)	-
SS type (note 2)	M	
SS status (note 2)	M	
SS-information response	-	C (note 1)
SS type (note 3)		M
SS response status (note 3)		M
Default SS-information	0	0
SDS profile	0	0
Pre-defined short message	M	
User defined short message	M	
User defined Data 1	M	
User defined Data 2	M	
User defined Data 3	M	
User defined Data 4	M	
Advanced link service	0	0
Maximum number of timeslots	0	0
Call time-out timer (T310)	0	0
Call time-out	0	0
set-up phase timer (T301)		
Group information	O (repeatable)	O (repeatable)
GTSI	M	М
Subscriber status	M	M
Class of usage	M	M
Proprietary	0	0
Proprietary	0	0

- NOTE 1: The element shall appear as many times as indicated by the element "Number of SS-information".
- NOTE 2: The information element shall refer to a given supplementary service. The SS type field shall indicate to which supplementary service the information element refers, the status shall assume the following values:
 - supported with SS-migration profile: This value downloaded from individual subscriber home SwMI to the individual subscriber visited SwMI indicates that the given supplementary service shall be applied to the subscriber in the individual subscriber visited SwMI. The corresponding original SS-migration profile will be sent to the individual subscriber visited SwMI;
 - supported without SS-migration profile: This value downloaded from
 the individual subscriber home SwMI to the individual subscriber visited
 SwMI indicates that the given supplementary service shall be applied to
 the subscriber in the individual subscriber visited SwMI. No original
 SS-migration profile will be sent to the individual subscriber visited SwMI
 for the supplementary service;
 - not supported: This value indicates that the home SwMI requests the supplementary service not to be supported for the subscriber in the individual subscriber visited SwMI.

This information element shall be repeatable. If the receiving SwMI does not understand the type of a given SS, it shall ignore the SS-information. It shall be used only in profile replacement or update.

- NOTE 3: The information element shall refer to a given supplementary service. The SS type field shall indicate to which supplementary service the information element refers, the response status shall assume the following values:
 - not subscribed: This value indicate that the given supplementary service is not supported by the individual subscriber visited SwMI to the user:
 - **subscribed:** This value indicate that the given supplementary service is supported by the individual subscriber visited SwMl to the user.

This information element shall be repeatable. It shall be used only in profile response.

36.43.2 SS-migration profile (original and temporary)

Table 36.45: SS-migration profile (original and temporary)

Information element	_req/_ind	_resp/_conf		
SS-type	M	M		
Profile status	M	М		
SS-ISI-PROFILE (original) (note)	0	-		
SS type	M			
SS parameters	M			
SS-ISI-PROFILE (temporary) (note)	-	0		
SS type		С		
SS parameters		С		
NOTE: The contents and use of the Original and Temporary SS-ISI-PROFILEs of each supplementary service shall be defined as part of the supplementary service description, see ETSI EN/ETS 300 392-12 [2].				

37 ANF-ISIMM encoding requirements - stage 3

37.1 Introduction

This clause starts the ANF-ISIMM stage 3 description. The stage 3 description defines the protocol aspects of the services. The clauses 37.2 and 37.3 define the structure and the encoding of the ANF-ISIMM PDUs and their information elements; clause 38 defines the generic ANF-ISIMM procedures and the ANF-ISIMM protocol using the SDL conventions and the procedures referred in the SDL descriptions. The clause 39 defines the general ANF-ISIMM service and protocol principles.

37.2 ANF-ISIMM PDU description tables

37.2.1 General

Clauses 37.2.1 to 37.2.57 define the ANF-ISIMM PDUs that shall be used for the ANF-ISIMM protocol. The general encoding rules defined for MM PDUs, see ETSI EN 300 392-2 [1], clause 16, shall be applicable for the ANF-ISIMM PDUs. In addition, when a constant length information element is conditional on a type 1 or type 2 information element, then that element is of type 1 and there is no preceding P-bit linked to that element.

NOTE 1: The conditional type 1 element can be also after a type 2 element and the type only defines the PDU encoding not the optionality of the information element.

In the present document some optional information elements are encoded by using a generic identifier "Following conditional element(s) present" followed by the conditional information elements as presented in table 37.1. This method is equivalent to type 2 optional information elements, but allows to put optional information elements to any position in the PDU in contrast to type 2 information elements that need to be placed after all type 1 information elements.

In the first instance in the table 37.1 there are two conditional information elements conditional on the "Following conditional element(s) present" information element and in the second instance a single one.

NOTE 2: Multiple "Following conditional element(s) present" information elements in a PDU are independent of each other and affect only to the conditional information elements immediately following each one although the same name is used.

Table 37.1: Optional information element encoding option

Information element	Length	Туре	C/O/M	Remark
Some information element 1	n1	1	M	
etc.	etc.	etc.	etc.	
Some information element 2	n2	1	M	
Following conditional element(s) present	1	1	M	First instance
Conditional information element 1	n3	1	С	See note 1
Conditional information element 2	n4	1	С	See note 1
Some information element 3	n5	1	M	
etc.	etc.	etc.	etc.	
Some information element 4	n6	1	M	
Following conditional element(s) present	1	1	M	Second instance
Conditional information element 3	n7	1	С	See note 2
Some information element 5	n8	1	M	
etc.	etc.	etc.	etc.	

- NOTE 1: The information element shall be present if the value of the immediately preceding "Following conditional element(s) present" information element (the first instance) is "Present", otherwise the information element shall be omitted.
- NOTE 2: The information element shall be present if the value of the immediately preceding "Following conditional element(s) present" information element (the second instance) is "Present", otherwise the information element shall be omitted.

Each ANF-ISIMM PDU shall correspond to the information flow having the same name, defined in clause 5, except that "_req/_ind" is omitted from the PDU name and "_resp/_conf" is replaced by "RESPONSE" in the PDU name.

37.2.2 ATTACH LINKED GROUP

The PDU shall be used to invoke the attach linked group service.

Direction: Group linking participating SwMI to group linking controlling SwMI

Response to: none

Response expected: ATTACH LINKED GROUP RESPONSE or ATTACH LINKED GROUP REJECT

Table 37.2: ATTACH LINKED GROUP

Information element	Length	Туре	C/O/M	Remark
PDU type	6	1	M	
ANF-ISIMM invoke id	16	1	M	
GSSI (of attached group)	24	1	M	
MNI (of attached group)	24	1	M	
GSSI (linking controlling group)	24	1	M	
MNI (linking controlling group)	24	1	М	
MNI (of the visited SwMI MM)	24	1	M	
PISN number length (of the visited SwMI MM)	5	2	0	See note 1
PISN number (of the visited SwMI MM)	4	1	С	See note 2
Proprietary		3	0	

NOTE 1: The information element shall indicate how many PISN number digits follow.

NOTE 2: The information element shall be present as many times as indicated by the value of PISN number length information element. The information element coding shall be as for External subscriber number digits information element, see ETSI EN 300 392-2 [1], clause 14.8.20, table 108.

37.2.3 ATTACH LINKED GROUP RESPONSE

The PDU shall be used to report a successful outcome of the attach linked group request.

Direction: Group linking controlling SwMI to group linking participating SwMI

Response to: ATTACH LINKED GROUP

Response expected: none

Table 37.3: ATTACH LINKED GROUP RESPONSE

Information element	Length	Туре	C/O/M	Remark
PDU type	6	1	М	
ANF-ISIMM invoke id	16	1	М	
GSSI (of attached group)	24	1	М	
MNI (of attached group)	24	1	М	
GSSI (linking controlling group)	24	1	М	
MNI (linking controlling group)	24	1	М	
MNI (of the group visited SwMI MM)	24	1	М	
PISN number length (of the group visited SwMI MM)	5	2	0	See note 1
PISN number (of the visited SwMI MM)	4	1	С	See note 2
Proprietary		3	0	

NOTE 1: The information element shall indicate how many PISN number digits follow.

NOTE 2: The information element shall be present as many times as indicated by the value of PISN number length information element. The information element coding shall be as for External subscriber number digits information element, see ETSI EN 300 392-2 [1], clause 14.8.20, table 108.

37.2.4 ATTACH LINKED GROUP REJECT

The PDU shall be used to report a rejection of the attach linked group request.

Direction: Group linking controlling SwMI to group linking participating SwMI

Response to: ATTACH LINKED GROUP

Response expected: none

Table 37.4: ATTACH LINKED GROUP REJECT

Information element	Length	Туре	C/O/M	Remark
PDU type	6	1	M	
ANF-ISIMM invoke id	16	1	M	
GSSI (of attached group)	24	1	M	
MNI (of attached group)	24	1	M	
Attach linked group rejection cause	4	1	M	
MNI (of the group visited SwMI MM)	24	1	M	
PISN number length (of the group visited SwMI	5	2	0	See note 1
MM)				
PISN number (of the group visited SwMI MM)	4	1	С	See note 2
Proprietary		3	0	

NOTE 1: The information element shall indicate how many PISN number digits follow.

NOTE 2: The information element shall be present as many times as indicated by the value of PISN number length information element. The information element coding shall be as for External subscriber number digits information element, see ETSI EN 300 392-2 [1], clause 14.8.20, table 108.

37.2.5 AUTHENTICATION DEMAND

The PDU shall be used to request the authentication parameters.

Direction: individual subscriber visited SwMI MM to individual subscriber home SwMI MM

Response to: none

Response expected: AUTHENTICATION RESPONSE or AUTH REJECT

Table 37.5: AUTHENTICATION DEMAND

Information element	Length	Type	C/O/M	Remark
PDU type	6	1	M	
ANF-ISIMM invoke id	16	1	M	
ISSI	24	1	M	
MNI (of the individual subscriber)	24	1	M	
MNI (of the indv. subscr. visited SwMI MM)	24	1	M	
Proprietary		3	0	

37.2.6 AUTHENTICATION RESPONSE

The PDU shall be used to provide the visited SwMI MM with the authentication parameters.

Direction: individual subscriber home SwMI MM to individual subscriber visited SwMI MM

Response to: AUTHENTICATION DEMAND

Response expected: AUTHENTICATION RESULT or AUTH REJECT

Table 37.6: AUTHENTICATION RESPONSE

Information element	Length	Туре	C/O/M	Remark
PDU type	6	1	M	
ANF-ISIMM invoke id	16	1	M	
ISSI	24	1	M	
Session Key (KSv)	128	1	M	See note 1
Random Seed (RS)	80	1	M	See note 1
Session Key (KSv')	128	1	M	See note 1
Validity time type	3	1	M	
Validity time	5	1	С	See note 2
Proprietary		3	0	

NOTE 1: For information element encoding, see ETSI EN 300 392-7 [3], Annex A.

NOTE 2: The information element shall be conditional on Validity time type:

- Hours, Days, Weeks: present;
- Once, No limit: not present.

37.2.7 AUTHENTICATION RESULT

The PDU shall be used to report the successful outcome of the authentication.

Direction: individual subscriber visited SwMI MM to individual subscriber home SwMI MM

Response to: AUTHENTICATION RESPONSE

Response expected: none

Table 37.7: AUTHENTICATION RESULT

Information element	Length	Туре	C/O/M	Remark
PDU type	6	1	М	
ANF-ISIMM invoke id	16	1	М	
ISSI	24	1	М	
Authentication type	2	1	М	
Original/Subsequent use of parameters	1	1	М	
MNI (of the individual subscriber)	24	1	С	See note
MNI (of the indv. subscr. visited SwMI MM)	24	1	С	See note
Proprietary		3	0	

NOTE: The information element shall be present if "Original/Subsequent use of parameters" has the value "Subsequent use", otherwise the element is omitted.

37.2.8 AUTH REJECT

The PDU shall be used to report the rejected authentication or to reject the invoked authentication service.

Direction: individual subscriber visited SwMI MM to individual subscriber home SwMI MM or

individual subscriber home SwMI MM to individual subscriber visited SwMI MM

Response to: AUTHENTICATION DEMAND or AUTHENTICATION RESPONSE

Response expected: none

Table 37.8: AUTH REJECT

Information element	Length	Туре	C/O/M	Remark
PDU type	6	1	М	
ANF-ISIMM invoke id	16	1	М	
ISSI	24	1	М	
Authentication rejection cause	4	1	M	
Original/Subsequent use of parameters	1	1	М	See note 1
MNI (of the individual subscriber)	24	1	С	See note 2
MNI (of the indv. subscr. visited SwMI MM)	24	1	С	See note 2
Proprietary		3	0	

NOTE 1: The element shall define original/subsequent use of parameters if the Authentication rejection cause information element has the value "ITSI authentication failed", "SwMI authentication failed" or "SwMI and ITSI authentication failed", otherwise the information element shall be set to value "Original".

NOTE 2: The information element shall be present if "Original/Subsequent use of parameters" information element has the value "Subsequent use", otherwise the information element shall be omitted.

37.2.9 DE-REGISTRATION

The PDU shall be used to invoke the de-registration service across the ISI.

Direction: individual subscriber visited SwMI MM to individual subscriber home SwMI MM

Response to: none

Response expected: DE-REGISTRATION RESPONSE or DE-REG REJECT

Table 37.9: DE-REGISTRATION

Information element	Length	Туре	C/O/M	Remark
PDU type	6	1	M	
ANF-ISIMM invoke id	16	1	M	
ISSI	24	1	M	
MNI (of the individual subscriber)	24	1	M	
MNI (of the indv. subscr. visited SwMI MM)	24	1	M	
De-registration type	2	1	M	
Age stamp	16	1	M	
Proprietary		3	0	

37.2.10 DE-REGISTRATION RESPONSE

The PDU shall be used to report the successful outcome.

Direction: individual subscriber home SwMI MM to individual subscriber visited SwMI MM

Response to: DE-REGISTRATION

Response expected: none

Table 37.10: DE-REGISTRATION RESPONSE

Information element	Length	Туре	C/O/M	Remark
PDU type	6	1	М	
ANF-ISIMM invoke id	16	1	М	
ISSI	24	1	M	
Proprietary		3	0	

37.2.11 DE-REG REJECT

The PDU shall be used to report the rejected of a de-registration request.

Direction: individual subscriber home SwMI MM to individual subscriber visited SwMI MM

Response to: DE-REGISTRATION

Response expected: none

Table 37.11: DE-REG REJECT

Information element	Length	Туре	C/O/M	Remark
PDU type	6	1	M	
ANF-ISIMM invoke id	16	1	М	
ISSI	24	1	M	
De-registration rejection cause	3	1	М	
Proprietary		3	0	

37.2.12 DETACH LINKED GROUP

The PDU shall be used to inform about the detach linked group service.

Direction: Group linking participating SwMI to group linking controlling SwMI

Response to: none

Response expected: DETACH LINKED GROUP RESPONSE or nothing

Table 37.12: DETACH LINKED GROUP

Length	Туре	C/O/M	Remark
6	1	M	
16	1	M	
24	1	M	
24	1	M	
24	1	М	
24	1	M	
24	1	M	
5	2	0	See note 1
4	1	С	See note 2
	3	0	
	6 16 24 24 24 24 24 24 5	6 1 16 1 24 1 24 1 24 1 24 1 24 1 5 2 4 1	6 1 M 16 1 M 24 1 C

NOTE 1: The information element shall indicate how many PISN number digits follow.

NOTE 2: The information element shall be present as many times as indicated by the value of PISN number length information element. The information element coding shall be as for External subscriber number digits information element, see ETSI EN 300 392-2 [1], clause 14.8.20, table 108.

37.2.13 DETACH LINKED GROUP RESPONSE

The PDU shall be used to acknowledge of the detach linked group service.

Direction: Group linking controlling SwMI to group linking participating SwMI

Response to: DETACH LINKED GROUP

Response expected: none

Table 37.13: DETACH LINKED GROUP RESPONSE

Information element	Length	Type	C/O/M	Remark
PDU type	6	1	M	
ANF-ISIMM invoke id	16	1	M	
GSSI (of attached group)	24	1	M	
MNI (of attached group)	24	1	M	
GSSI (linking controlling group)	24	1	M	
MNI (linking controlling group)	24	1	M	
MNI (of the group visited SwMI MM)	24	1	M	
PISN number length (of the group visited SwMI MM)	5	2	0	See note 1
PISN number (of the group visited SwMI MM)	4	1	С	See note 2
Proprietary		3	0	
	5:01:			

NOTE 1: The information element shall indicate how many PISN number digits follow.

NOTE 2: The information element shall be present as many times as indicated by the value of PISN number length information element. The information element coding shall be as for External subscriber number digits information element, see ETSI EN 300 392-2 [1], clause 14.8.20, table 108.

37.2.14 GROUP ATTACHMENT

The PDU shall be used to request group attachment.

Direction: group visited SwMI MM to group home SwMI MM and group home SwMI MM to group

visited SwMI MM

Response to: none

Response expected: GROUP ATTACHMENT RESPONSE or GROUP ATT REJECT

Table 37.14: GROUP ATTACHMENT

Information element	Length	Туре	C/O/M	Remark
PDU type	6	1	М	
ANF-ISIMM invoke id	16	1	М	
GSSI	24	1	М	
Following conditional element(s) present	1	1	М	
MNI (of the group)	24	1	С	See notes 1 and 5
MNI (of the group visited SwMI MM)	24	1	С	See notes 1 and 6
First/Subsequent group attachment	1	1	М	
Home/Visited SwMI MM initiated	1	1	М	
Profile exchange support	1	1	М	See note 2
Subscriber information in group profile	1	1	М	See note 2
ISSI	24	1	М	
Following conditional element(s) present	1	1	М	
MNI (of the individual subscriber)	24	1	С	See notes 1 and 5
Following conditional element(s) present	1	1	М	
Pre-defined profile set reference(s), preferred set	16	1	С	See note 1
Following conditional element(s) present	1	1	М	
Pre-defined profile set reference(s), acceptable sets	16	1	С	See note 1
Recovery	1	1	М	
Age stamp	16	2	0	
PISN number length (of the visited SwMI MM)	5	2	0	See note 3
PISN number digits (of the visited SwMI MM)	4		С	See note 4
Proprietary	•	3	0	

- NOTE 1: The information element shall be present if the value of the immediately preceding "Following conditional element(s) present" information element is "Present", otherwise the element shall be omitted.
- NOTE 2: The information element shall define its value, if the value of the First/Subsequent group attachment information element is "First group attachment" and if the value of the "Home/visited SwMI MM initiated" information element is "Visited SwMI MM initiated", otherwise the information element shall be set to "Not supported" and discarded at reception.
- NOTE 3: The information element shall indicate how many PISN number digits follow.
- NOTE 4: The information element shall be present as many times as indicated by the value of PISN number length information element. The information element coding shall be as for External subscriber number digits information element, see ETSI EN 300 392-2 [1], clause 14.8.20, table 108.
- NOTE 5: If the information element is omitted, the MNI of the receiving SwMI shall be used for further execution
- NOTE 6: If the information element is omitted, the MNI of the sending SwMI shall be used for further execution.

37.2.15 GROUP ATTACHMENT RESPONSE

The PDU shall be used to acknowledge the group attachment request.

Direction: group visited SwMI MM to group home SwMI MM and group home SwMI MM to group

visited SwMI MM

Response to: GROUP ATTACHMENT

Response expected: none

Table 37.15: GROUP ATTACHMENT RESPONSE

Information element	Length	Туре	C/O/M	Remark
PDU type	6	1	M	
ANF-ISIMM invoke id	16	1	M	
GSSI	24	1	M	
First/Subsequent group attachment	1	1	M	
Home/Visited SwMI MM initiated	1	1	M	
ISSI	24	1	M	
Following conditional element(s) present	1	1	M	
MNI (of the individual subscriber)	24	1	С	See notes 1 and 2

Information element	Length	Туре	C/O/M	Remark
Following conditional element(s) present	1	1	М	
Pre-defined profile set reference, used set	16	1	С	See note 1
Recovery	1	1	М	
Age stamp	16	2	0	
Proprietary		3	0	

NOTE 1: The information element shall be present if the value of preceding "Following conditional element(s) present" information element is "Present", otherwise the information element shall be omitted.

NOTE 2: If the information element is omitted, the MNI of the sending SwMI shall be used for further execution.

37.2.16 GROUP ATT REJECT

The PDU shall be used to acknowledge the group attachment request.

Direction: group visited SwMI MM to group home SwMI MM and group home SwMI MM to group

visited SwMI MM

Response to: GROUP ATTACHMENT

Response expected: none

Table 37.16: GROUP ATT REJECT

Information element	Length	Туре	C/O/M	Remark
PDU type	6	1	М	
ANF-ISIMM invoke id	16	1	М	
GSSI	24	1	M	
First/Subsequent group attachment	1	1	М	
ISSI	24	1	М	
Following conditional element(s) present	1	1	M	
MNI (of the individual subscriber)	24	1	С	See notes 1 and 2
Group attachment rejection cause	4	1	М	
Recovery	1	1	M	
Age stamp	16	2	0	
Proprietary		3	0	

NOTE 1: The information element shall be present if the value of preceding "Following conditional element(s) present" information element is "Present", otherwise the information element shall be omitted.

NOTE 2: If the information element is omitted, the MNI of the sending SwMI shall be used for further execution.

37.2.17 GROUP DETACHMENT

The PDU shall be used to request group detachment.

Direction: group visited SwMI MM to home group SwMI MM and group home SwMI MM to group

visited SwMI MM

Response to: none

Response expected: GROUP DETACHMENT RESPONSE or GROUP DET REJECT

Table 37.17: GROUP DETACHMENT

Information element	Length	Туре	C/O/M	Remark
PDU type	6	1	M	
ANF-ISIMM invoke id	16	1	M	
GSSI	24	1	M	
MNI (of the group)	24	1	M	
MNI (of the group visited SwMI MM)	24	1	М	
Last/Not last group detachment	1	1	M	
ISSI	24	1	M	
Following conditional element(s) present	1	1	M	
MNI (of the individual subscriber)	24	1	С	See notes 1 and 2
Recovery	1	1	M	
Age stamp	16	2	0	
Proprietary		3	0	

NOTE 1: The information element shall be present if the value of preceding "Following conditional element(s) present" information element is "Present", otherwise the information element shall be omitted.

NOTE 2: If the information element is omitted, the MNI of the receiving SwMI shall be used for further execution.

37.2.18 GROUP DETACHMENT RESPONSE

The PDU shall be used to acknowledge the group detachment request.

Direction: group visited SwMI MM to group home SwMI MM and group home SwMI MM to group

visited SwMI MM

Response to: GROUP DETACHMENT

Response expected: none

Table 37.18: GROUP DETACHMENT RESPONSE

Information element	Length	Туре	C/O/M	Remark
PDU type	6	1	M	
ANF-ISIMM invoke id	16	1	М	
GSSI	24	1	M	
Last/Not last group detachment	1	1	М	
ISSI	24	1	M	
Following conditional element(s) present	1	1	М	
MNI (of the individual subscriber)	24	1	С	See notes 1 and 2
Recovery	1	1	M	
Age stamp	16	2	0	
Proprietary		3	0	

NOTE 1: The information element shall be present if the value of preceding "Following conditional element(s) present" information element is "Present", otherwise the information element shall be omitted.

NOTE 2: If the information element is omitted, the MNI of the sending SwMI shall be used for further execution.

37.2.19 GROUP DET REJECT

The PDU shall be used to reject the group attachment request.

Direction: group visited SwMI MM to group home SwMI MM and group home SwMI MM to group

visited SwMI MM

Response to: GROUP DETACHMENT

Response expected: none

Table 37.19: GROUP DET REJECT

Information element	Length	Туре	C/O/M	Remark
PDU type	6	1	М	
ANF-ISIMM invoke id	16	1	М	
GSSI	24	1	М	
Last/Not last group detachment	1	1	M	
ISSI	24	1	М	
Following conditional element(s) present	1	1	М	
MNI (of the individual subscriber)	24	1	С	See notes 1 and 2
Group detachment rejection cause	4	1	М	
Recovery	1	1	M	
Age stamp	16	2	0	
Proprietary		3	0	
	. 14 .1			

NOTE 1: The information element shall be present if the value of preceding "Following conditional element(s) present" information element is "Present", otherwise the information element shall be omitted.

NOTE 2: If the information element is omitted, the MNI of the sending SwMI shall be used for further execution.

37.2.20 HMM RECOVERY

The PDU shall be used to invoke the HMM recovery across the ISI.

Direction: individual subscriber home SwMI MM to individual subscriber visited SwMI MM or group

home SwMI MM to group visited SwMI MM

Response to: none

Response expected: HMM RECOVERY RESPONSE or HMM RECOVERY REJECT

Table 37.20: HMM RECOVERY

Information element	Length	Туре	C/O/M	Remark
PDU type	6	1	М	
ANF-ISIMM invoke id	16	1	М	
Recovery type	1	1	M	
MNI (indv. subscr. or group home SwMI MM)	24	1	М	
MNI (indv. subscr. or group visited SwMI MM)	24	1	M	
Proprietary		3	0	

37.2.21 HMM RECOVERY COMPLETED

The PDU shall be used to report the completion of the HMM recovery.

Direction: individual subscriber visited SwMI MM to individual subscriber home SwMI MM or group

visited SwMI MM to group home SwMI MM

Response to: none

Response expected: none

Table 37.21: HMM RECOVERY COMPLETED

Information element	Length	Туре	C/O/M	Remark
PDU type	6	1	M	
ANF-ISIMM invoke id	16	1	M	
Recovery type	1	1	M	
MNI (indv. subscr. or group home SwMI MM)	24	1	M	
MNI (indv. subscr. or group visited SwMI MM)	24	1	M	
Proprietary		3	0	

37.2.22 HMM RECOVERY REJECT

The PDU shall be used to reject the requested HMM recovery.

Direction: individual subscriber visited SwMI MM to individual subscriber home SwMI MM or group

visited SwMI MM to group home SwMI MM

Response to: HMM RECOVERY

Response expected: none

Table 37.22: HMM RECOVERY REJECT

Information element	Length	Туре	C/O/M	Remark
PDU type	6	1	M	
ANF-ISIMM invoke id	16	1	М	
Recovery type	1	1	М	
MNI (indv. subscr. or group home SwMI MM)	24	1	М	
MNI (indv. subscr. or group visited SwMI MM)	24	1	М	
Recovery rejection cause	2	1	М	
Proprietary		3	0	

37.2.23 HMM RECOVERY RESPONSE

The PDU shall be used to acknowledge the HMM recovery invocation.

Direction: individual subscriber visited SwMI MM to individual subscriber home SwMI MM or group

visited SwMI MM to group home SwMI MM

Response to: HMM RECOVERY

Response expected: none

Table 37.23: HMM RECOVERY RESPONSE

Information element	Length	Туре	C/O/M	Remark
PDU type	6	1	M	
ANF-ISIMM invoke id	16	1	M	
Recovery type	1	1	M	
MNI (indv. subscr. or group home SwMI MM)	24	1	M	
MNI (indv. subscr. or group visited SwMI MM)	24	1	M	
Proprietary		3	0	

37.2.24 LINKING

This clause is reserved for the LINKING PDU.

Table 37.24: Void

37.2.25 LINKING COMMAND

This clause is reserved for the LINKING COMMAND PDU.

Table 37.25: Void

37.2.26 LINKING COMMAND RESPONSE

This clause is reserved for the LINKING COMMAND RESPONSE PDU.

Table 37.26: Void

37.2.27 LINKING REJECT

This clause is reserved for the LINKING REJECT PDU.

Table 37.27: Void

37.2.28 LINKING RESPONSE

This clause is reserved for the LINKING RESPONSE PDU.

Table 37.28: Void

37.2.29 MIGRATION

The PDU shall be used to validate the individual subscriber's migration.

Direction: individual subscriber visited SwMI MM to home SwMI MM

Response to: none

Response expected: MIGRATION RESPONSE or MIGRATION REJECT

Table 37.29: MIGRATION

Information element	Length	Туре	C/O/M	Remark
PDU type	6	1	М	
ANF-ISIMM invoke id	16	1	М	
ISSI	24	1	М	
MNI (of the individual subscriber)	24	1	М	
MNI (of the indv. subscr. visited SwMI MM)	24	1	М	
Migration type	2	1	М	
Restricted migration support	1	1	М	
Pre-defined profile set reference(s)	16	1	М	Supported sets
Profile exchange support	1	1	М	
Group information in subscriber profile	1	1	М	
Authentication invocation	1	1	М	
Recovery	1	1	М	
Call restoration support	1	1	М	See note 1
Age stamp	16	2	0	
PISN number length (of the indv. subscr. visited SwMI MM)	5	2	0	See note 2
PISN number digits (of the indv. subscr. visited SwMI MM)	4	1	С	See note 3
Proprietary		3	0	

NOTE 1: The information element shall indicate the call restoration support when the Migration type is either "Migration with call restoration" or "Restricted migration with call restoration", otherwise it shall be set to "Not supported" and discarded at reception.

NOTE 2: The information element shall indicate how many PISN number digits follow.

NOTE 3: The information element shall be present as many times as indicated by the value of PISN number length information element. The information element coding shall be as for External subscriber number digits information element, see ETSI EN 300 392-2 [1], clause 14.8.20, table 108.

37.2.30 MIGRATION REJECT

The PDU shall be used to reject the individual subscriber's migration.

Direction: individual subscriber home SwMI MM to individual subscriber visited SwMI MM and

individual subscriber visited SwMI MM to individual subscriber home SwMI MM

Response to: MIGRATION

Response expected: none or MIGRATION REJECT RESPONSE

Table 37.30: MIGRATION REJECT

Information element	Length	Туре	C/O/M	Remark		
PDU type	6	1	M			
ANF-ISIMM invoke id	16	1	M			
ISSI	24	1	М			
Migration rejection cause	4	1	М			
Recovery	1	1	М			
MNI (of the individual subscriber)	24	2	0	See note		
Proprietary		3	0			
NOTE: May be used to enforce the ANF-ISIMM invoke id.						

37.2.31 MIGRATION REJECT RESPONSE

The MIGRATION REJECT RESPONSE shall be used to acknowledge the rejection of the individual subscriber's migration.

Direction: individual subscriber home SwMI MM to individual subscriber visited SwMI MM

Response to: MIGRATION REJECT

Response expected: none

Table 37.31: MIGRATION REJECT RESPONSE

Information element	Length	Туре	C/O/M	Remark
PDU type	6	1	M	
ANF-ISIMM invoke id	16	1	M	
ISSI	24	1	М	
Recovery	1	1	M	
Proprietary		3	0	

37.2.32 MIGRATION RESPONSE

The PDU shall be used to grant the requested migration.

Direction: individual subscriber home SwMI MM to the individual subscriber visited SwMI MM

Response to: MIGRATION

Response expected: none

Table 37.32: MIGRATION RESPONSE

Information element	Length	Туре	C/O/M	Remark
PDU type	6	1	M	
ANF-ISIMM invoke id	16	1	M	
ISSI	24	1	M	
Migration type	2	1	M	
MNI (of the previous visited SwMI MM)	24	1	С	See note 1
Pre-defined profile set reference(s) (used)	16	1	М	
Recovery	1	1	M	
PISN number length (of the previous visited SwMI MM)	5	1	С	See notes 1 and 2
PISN number digits (of the previous visited SwMI MM)	4	1	С	See notes 1 and 3
Proprietary		3	0	

	Information element	Length	Type	C/O/M	Remark
NOTE 1:	This information element is conditional on the	'migration type	e". When the in	formation eler	nent "migration
	type" is set to either "migration with call restora	ation" or "restri	cted migration	with call resto	ration" then this
	element shall be included.				
NOTE 2:	The information element shall indicate how ma	iny PISN numb	er digits follow	٧.	
NOTE 3:	The information element shall be present as m	any times as i	ndicated by the	e value of PISI	N number length
	information element. The information element	coding shall be	as for Externa	al subscriber r	umber digits
	information element, see ETSI EN 300 392-2 I	11. clause 14.8	3.20, table 108		

37.2.33 OTAR-KEY DEMAND

The PDU shall be used to invoke the OTAR SCKdelivery service across the ISI from the visited SwMI.

Direction: individual subscriber visited SwMI MM to individual subscriber home SwMI MM

Response to: none

Response expected: OTAR-KEY PROVIDE or OTAR-EXTENDED-KEY PROVIDE

Table 37.33: OTAR-KEY DEMAND

Information element	Length	Type	C/O/M	Remark
PDU type	6	1	M	
ANF-ISIMM invoke id	16	1	М	
ISSI	24	1	М	
MNI (of the individual subscriber)	24	1	M	
MNI (of the indv. subscr. visited SwMI MM)	24	1	М	
Number of SCKs requested	3	1	М	See notes 1 and 3
SCKN(s)	5	1	С	See notes 1 and 2
Proprietary		3	0	

NOTE 1: For information element encoding, see ETSI EN 300 392-7 [3], Annex A.

NOTE 2: The information element shall be repeated as many times as indicated by the information element Number of SCKs requested. The information element shall appear at least once.

NOTE 3: For this version of the present document the value shall be a number from 1 to 4.

37.2.34 OTAR-KEY PROVIDE

The PDU shall be used to convey the requested OTAR SCK delivery service parameters or to invoke the service across the ISI from the home SwMI MM.

Direction: individual subscriber home SwMI MM to individual subscriber visited SwMI MM

Response to: OTAR-KEY DEMAND or none

Response expected: OTAR-KEY RESULT

Table 37.34: OTAR-KEY PROVIDE

Information element	Length	Туре	C/O/M	Remark
PDU type	6	1	М	
ANF-ISIMM invoke id	16	1	М	
ISSI	24	1	М	
Random Seed for OTAR (RSO)	80	1	М	See note 1
Number of SCKs provided	3	1	М	See notes 1 and 4
SCK key and identifier	143	1	С	See notes 1 and 2
Home/Visited SwMI MM initiated	1	1	М	
MNI (of the individual subscriber)	24	1	С	See note 3
MNI (of the indy, subscr. visited SwMI MM)	24	1	С	See note 3

	Information element	Length	Type	C/O/M	Remark	
Proprietary 3 O						
NOTE 1:	OTE 1: For information element encoding, see ETSI EN 300 392-7 [3], Annex A.					
NOTE 2:	E 2: The information element shall be repeated as many times as indicated by the information					
	element Number of SCKs provided. The information element shall appear at least once.					
NOTE 3:	OTE 3: The information element shall be included if the value of the "Home/Visited SwMI MM initiated" is					
	"Home SwMI MM initiated", otherwise the information element shall be omitted.					
NOTE 4:	4: For this version of the present document the value shall be a number from 1 to 4					

37.2.34a OTAR-EXTENDED-KEY PROVIDE

The PDU shall be used to convey the requested OTAR SCK delivery service parameters or to invoke the service across the ISI from the home SwMI MM.

Direction: individual subscriber home SwMI MM to individual subscriber visited SwMI MM

Response to: OTAR-KEY DEMAND or none

Response expected: OTAR-KEY RESULT

Table 37.35a: OTAR-EXTENDED-KEY PROVIDE

Information element	Length	Туре	C/O/M	Remark
PDU type	6	1	M	
ANF-ISIMM invoke id	16	1	M	
ISSI	24	1	M	
Random Seed for OTAR (RSO)	80	1	M	See note 1
Number of SCKs provided	3	1	M	See notes 1 and 4
SCKX key and identifier	247	1	С	See notes 1 and 2
Home/Visited SwMI MM initiated	1	1	M	
MNI (of the individual subscriber)	24	1	С	See note 3
MNI (of the indv. subscr. visited SwMI MM)	24	1	С	See note 3
Proprietary		3	0	
MNI (of the indv. subscr. visited SwMI MM)		1 3		

NOTE 1: For information element encoding, see ETSI EN 300 392-7 [3], Annex A.

NOTE 2: The information element shall be repeated as many times as indicated by the information element Number of SCKXs provided. The information element shall appear at least once.

NOTE 3: The information element shall be included if the value of the "Home/Visited SwMI MM initiated" is "Home SwMI MM initiated", otherwise the information element shall be omitted.

NOTE 4: For this version of the present document the value shall be a number from 1 to 4.

37.2.35 OTAR-KEY REJECT

The PDU shall be used to reject the invoked OTAR SCK delivery service parameters or to report the unsuccessful outcome of the OTAR SCK delivery service in the visited SwMI.

Direction: individual subscriber visited SwMI MM to individual subscriber home SwMI MM or

individual subscriber home SwMI MM to individual subscriber visited SwMI MM

Response to: OTAR-KEY DEMAND or OTAR-KEY RESPONSE

Response expected: none

Table 37.36: OTAR-KEY REJECT

Information element	Length	Туре	C/O/M	Remark
PDU type	6	1	M	
ANF-ISIMM invoke id	16	1	M	
ISSI	24	1	M	
OTAR SCK key rejection cause	4	1	М	
Proprietary		3	0	

37.2.36 OTAR-KEY RESULT

The PDU shall be used to report the outcome of the OTAR SCK delivery service.

Direction: individual subscriber visited SwMI MM to individual subscriber home SwMI MM

Response to: OTAR-KEY PROVIDE or OTAR-EXTENDED KEY PROVIDE

Response expected: none

Table 37.37: OTAR-KEY RESULT

Information element	Length	Type	C/O/M	Remark
PDU type	6	1	М	
ANF-ISIMM invoke id	16	1	М	
ISSI	24	1	М	
Number of SCKs requested	3	1	М	See notes 1 and 3
SCK number and result	Varies		С	See notes 1 and 2
Proprietary		3	0	

NOTE 1: For information element encoding, see ETSI EN 300 392-7 [3], Annex A.

NOTE 2: The information element shall be repeated as many times as indicated by the information

element Number of SCKs requested. The information element shall appear at least once.

NOTE 3: For this version of the present document the value shall be a number from 1 to 4.

37.2.37 OTAR-PARAM DEMAND

The PDU shall be used to invoke the OTAR SCK generation service.

Direction: individual subscriber visited SwMI MM to individual subscriber home SwMI MM

Response to: none

Response expected: OTAR-PARAM PROVIDE or OTAR-EXTENDED PARAM PROVIDE

Table 37.38: OTAR-PARAM DEMAND

Information element	Length	Туре	C/O/M	Remark
PDU type	6	1	M	
ANF-ISIMM invoke id	16	1	М	
ISSI	24	1	M	
MNI (of the individual subscriber)	24	1	М	
MNI (of the indv. subscr. visited SwMI MM)	24	1	М	
Proprietary		3	0	

37.2.38 OTAR-PARAM PROVIDE

The PDU shall be used to convey the requested OTAR SCK generation service parameters.

Direction: individual subscriber home SwMI MM to individual subscriber visited SwMI MM

Response to: OTAR-PARAM DEMAND or none

Response expected: OTAR-PARAM RESULT

Table 37.39: OTAR-PARAM PROVIDE

Information element	Length	Type	C/O/M	Remark
PDU type	6	1	M	
ANF-ISIMM invoke id	16	1	M	
ISSI	24	1	М	
KSOv	128	1	M	See note 1
RSO	80	1	М	See note 1
Validity time type	3	1	M	
Validity time	5	1	С	See note 2
Proprietary		3	0	

NOTE 1: For information element encoding, see ETSI EN 300 392-7 [3], Annex A.

NOTE 2: The information element shall be conditional on Validity time type:

- Hours, Days, Weeks: present;
- Once, No limit: not present.

37.2.38a OTAR-EXTENDED PARAM PROVIDE

The PDU shall be used to convey the requested OTAR SCK generation service parameters.

Direction: individual subscriber home SwMI MM to individual subscriber visited SwMI MM

Response to: OTAR-PARAM DEMAND or none

Response expected: OTAR-PARAM RESULT

Table 37.40a: OTAR-EXTENDED PARAM PROVIDE

Information element	Length	Type	C/O/M	Remark
PDU type	6	1	М	
ANF-ISIMM invoke id	16	1	М	
ISSI	24	1	М	
KSOXv	256	1	М	See note 1
RSO	80	1	М	See note 1
Validity time type	3	1	М	
Validity time	5	1	С	See note 2
Proprietary		3	0	

NOTE 1: For information element encoding, see ETSI EN 300 392-7 [3], Annex A.

NOTE 2: The information element shall be conditional on Validity time type:

- Hours, Days, Weeks: present;
- Once, No limit: not present.

37.2.39 OTAR-PARAM REJECT

The PDU shall be used to reject the request for the OTAR SCK generation service parameters or to report the unsuccessful outcome of the OTAR SCK generation service in the visited SwMI.

Direction: individual subscriber visited SwMI MM to individual subscriber home SwMI MM or

individual subscriber home SwMI MM to individual subscriber visited SwMI MM

Response to: OTAR-PARAM DEMAND or OTAR-PARAM PROVIDE or OTAR-EXTENDED

PARAM PROVIDE

Response expected: none

Table 37.41: OTAR-PARAM REJECT

Information element	Length	Туре	C/O/M	Remark	
PDU type	6	1	M		
ANF-ISIMM invoke id	16	1	M		
ISSI	24	1	M		
OTAR SCK parameter rejection cause	4	1	M		
SCK number (SCKN)	5	1	M	See note 1	
Original/Subsequent use of parameters	1	1	M	See note 2	
MNI (of the individual subscriber)	24	1	С	See note 3	
MNI (of the indv. subscr. visited SwMI MM)	24	1	С	See note 3	
Proprietary		3	0		

NOTE 1: For information element encoding, see ETSI EN 300 392-7 [3], Annex A.

NOTE 2: If the rejection is detected by the home SwMI MM the value shall be "Original use".

NOTE 3: The information element shall be present if "Original/Subsequent use of parameters" has the value "Subsequent use", otherwise the information element is omitted.

37.2.40 OTAR-PARAM RESULT

The PDU shall be used to report the successful outcome of the OTAR SCK generation service.

Direction: individual subscriber visited SwMI MM to individual subscriber home SwMI MM

Response to: OTAR-PARAM PROVIDE or OTAR-EXTENDED PARAM PROVIDE

Response expected: none

Table 37.42: OTAR-PARAM RESULT

Information element	Length	Type	C/O/M	Remark	
PDU type	6	1	M		
ANF-ISIMM invoke id	16	1	M		
ISSI	24	1	M		
SCK number (SCKN)	5	1	M	See note 1	
Original/Subsequent use of parameters	1	1	М		
MNI (of the individual subscriber)	24	1	С	See note 2	
MNI (of the indv. subscr. visited SwMI MM)	24	1	С	See note 2	
Proprietary		3	0		

NOTE 1: For information element encoding, see ETSI EN 300 392-7 [3], Annex A.

NOTE 2: The information element shall be included if the value of the "Original/Subsequent use of parameters" information element is "Subsequent use", otherwise the information element shall be omitted.

37.2.41 PROFILE REJECT

The PDU shall be used to reject the invoked profile update service.

Direction: individual subscriber visited SwMI MM to individual subscriber home SwMI MM

Response to: PROFILE UPDATE

Response expected: none

Table 37.43: PROFILE REJECT

Information element	Length	Type	C/O/M	Remark
PDU type	6	1	М	
ANF-ISIMM invoke id	16	1	М	
SSI (ISSI or GSSI)	24	1	М	
Profile rejection cause	4	1	М	
Recovery	1	1	М	
Proprietary		3	0	

37.2.42 PROFILE UPDATE

The PDU shall be used to invoke the profile update service across the ISI.

Direction: individual subscriber or group home SwMI MM to individual subscriber or group visited

SwMI MM

Response to: none

Response expected: PROFILE UPDATE RESPONSE or PROFILE REJECT

Table 37.44: PROFILE UPDATE

Information element	Length	Туре	C/O/M	Remark
PDU type	6	1	М	
ANF-ISIMM invoke id	16	1	M	
SSI (ISSI or GSSI)	24	1	М	
Following conditional element(s) present	1	1	M	
MNI (of the ind. subscriber or of the group)	24	1	С	See note 1
MNI (of the indv. subscr. or group visited SwMI MM)	24	1	С	See note 1
Profile type (individual/group)	1	1	M	
Basic migration profile (original)	variable	1	M	See notes 2 and 3
SS-profile update indicator	2	1	M	
Recovery	1	1	М	
Proprietary		3	0	

NOTE 1: The information element shall be present if the value of preceding "Following conditional element(s) present" information element is "Present", otherwise the element shall be omitted.

NOTE 2: Based on the SSI the information element shall contain either the original basic migration profile of an individual subscriber or of a group.

NOTE 3: Type 1 indicates that there is no additional PDU encoding bits other than those in the basic profile information element itself.

37.2.43 PROFILE UPDATE RESPONSE

The PDU shall be used to report the successful outcome of the profile update service.

Direction: individual subscriber or group visited SwMI MM to individual subscriber or group home

SwMI MM

Response to: PROFILE UPDATE

Response expected: none

Table 37.45: PROFILE UPDATE RESPONSE

Information element	Length	Туре	C/O/M	Remark
PDU type	6	1	M	
ANF-ISIMM invoke id	16	1	M	
SSI (ISSI or GSSI)	24	1	M	
Profile type (individual/group)	1	1	M	
Basic migration profile info	1	1	M	
Basic migration profile (temporary)	variable	1	С	See notes 1 and 2
Recovery	1	1	M	
Proprietary		3	0	

NOTE 1: The information element shall be present if the Basic profile info has the value "Redefined, sent to the home SwMI MM", otherwise the information element shall be omitted. If included, based on the SSI the information element shall contain the temporary basic migration profile either of an individual subscriber or

NOTE 2: Type 1 indicates that there is no additional PDU encoding bits other than those in the basic profile information element itself.

37.2.44 REMOTE UNLINKING

This clause is reserved for the REMOTE UNLINKING PDU.

Table 37.46: Void

37.2.45 REMOVE REJECT

The PDU shall be used to reject the invoked RSI service.

Direction: previous individual subscriber visited SwMI MM to individual subscriber home SwMI MM

Response to: REMOVE SUBS

Response expected: none

Table 37.47: REMOVE REJECT

Information element	Length	Type	C/O/M	Remark
PDU type	6	1	M	
ANF-ISIMM invoke id	16	1	M	
ISSI	24	1	М	
MNI (of the individual subscriber)	24	1	M	
RSI rejection cause	3	1	M	
Recovery	1	1	M	
Proprietary		3	0	

37.2.46 REMOVE SUBS

The PDU shall be used to invoke the RSI service across the ISI.

Direction: individual subscriber home SwMI MM to previous individual subscriber visited SwMI MM

Response to: none

Response expected: REMOVE SUBS RESPONSE

Table 37.48: REMOVE SUBS

Information element	Length	Туре	C/O/M	Remark
PDU type	6	1	M	
ANF-ISIMM invoke id	16	1	M	
ISSI	24	1	M	
MNI (of the subscriber)	24	1	M	
MNI (of the indv. subscr. visited SwMI)	24	1	M	
Migration type	2	1	M	
Call restoration support (of the indv. subscr. visited SwMI)	1	1	M	See note 1
PISN number length (of the indv. subscr. visited SwMI MM)	5	1	С	See note 2
PISN number digits (of the indv. subscr. visited SwMI MM)	4	1	С	See note 3
Recovery	1	1	M	
Forced removal	1	2	0	
Age stamp	16	2	0	
Proprietary		3	0	

NOTE 1: If the Migration type is "Migration with call restoration" or "Restricted migration with call restoration", the information element shall indicate whether the visited SwMI supports individual and/or group call restoration over the ISI, otherwise it shall be set to value "Not supported".

NOTE 2: The information element shall be present if the Call restoration support (of the visited SwMI) is "Supported".

NOTE 3: The information element shall be present as many times as indicated by the value of PISN number length. The information element coding shall be as for External subscriber number digits information element, see ETSI EN 300 392-2 [1], clause 14.8.20, table 108.

37.2.47 REMOVE SUBS RESPONSE

The PDU shall be used to report the successful outcome of the RSI service.

Direction: previous individual subscriber visited SwMI MM to individual subscriber home SwMI MM

Response to: REMOVE SUBS

Response expected: none

Table 37.49: REMOVE SUBS RESPONSE

Information element	Length	Type	C/O/M	Remark
PDU type	6	1	M	
ANF-ISIMM invoke id	16	1	M	
ISSI	24	1	M	
MNI (of the individual subscriber)	24	1	M	
Recovery	1	1	M	
Proprietary		3	0	

37.2.48 SS-PROFILE REJECT

The PDU shall be used to reject the invoked SS-profile update service.

Direction: individual subscriber or group visited SwMI MM to individual subscriber or group home

SwMI MM

Response to: SS-PROFILE UPDATE

Response expected: none

Table 37.50: SS-PROFILE REJECT

Information element	Length	Туре	C/O/M	Remark
PDU type	6	1	М	
ANF-ISIMM invoke id	16	1	М	
SSI (ISSI or GSSI)	24	1	M	
Profile rejection cause	4	1	М	
Recovery	1	1	М	
Proprietary		3	0	

37.2.49 SS-PROFILE UPDATE

The PDU shall be used to invoke the SS-profile update service across the ISI.

Direction: individual subscriber or group home SwMI MM to individual subscriber or group visited

SwMI MM

Response to: none

Response expected: PROFILE UPDATE RESPONSE

Table 37.51: SS-PROFILE UPDATE

Information element	Length	Туре	C/O/M	Remark
PDU type	6	1	M	
ANF-ISIMM invoke id	16	1	M	
SSI (ISSI or GSSI)	24	1	M	
Following conditional element(s) present	1	1	M	
MNI (of the ind. subscriber or of the group)	24	1	С	See note 1
MNI (of the indv. subscr. or group visited SwMI MM)	24	1	С	See note 1
Profile type (individual/group)	1	1	M	

Information element	Length	Туре	C/O/M	Remark
Recovery	1	1	M	
Number of SS-migration profiles	6	1	M	
SS-migration profiles (original)	variable		С	See note 2
Proprietary		3	0	

NOTE 1: The information element shall be present if the value of preceding "Following conditional element(s) present" is "Present", otherwise the element shall be omitted.

NOTE 2: The information element shall be repeated as indicated by the Number of SS-migration profiles information element. Each information element shall contain the information of one original SS-migration profile.

37.2.50 SS-PROFILE UPDATE RESPONSE

The PDU shall be used to report the successful outcome of the SS-profile update service.

Direction: individual subscriber or group visited SwMI MM to individual subscriber or group home

SwMI MM

Response to: PROFILE UPDATE

Response expected: none

Table 37.52: SS-PROFILE UPDATE RESPONSE

Information element	Length	Туре	C/O/M	Remark
PDU type	6	1	M	
ANF-ISIMM invoke id	16	1	M	
SSI (ISSI or GSSI)	24	1	M	
Profile type	1	1	M	
Recovery	1	1	M	
Number of not supported SSs	6	1	M	
Not supported SS	6	1	С	See note 1
Number of SS-migration profiles	6	1	M	
SS-migration profile (temporary)	variable		0	See note 2
Proprietary		3	0	

NOTE 1: The information element shall be present as many times as indicated by the element "Number of not supported SSs".

NOTE 2: The information element shall be repeated as indicated by the Number of SS-migration profiles information element. Each information element shall contain information on one temporary SS-migration profile.

37.2.51 UNLINKING

This clause is reserved for the UNLINKING PDU.

Table 37.53: Void

37.2.52 UNLINKING REJECT

This clause is reserved for the UNLINKING REJECT PDU.

Table 37.54: Void

37.2.53 UNLINKING RESPONSE

This clause is reserved for the UNLINKING RESPONSE PDU.

Table 37.55: Void

37.2.54 VMM RECOVERY

The PDU shall be used to invoke the VMM recovery across the ISI.

Direction: individual subscriber or group visited SwMI MM to individual subscriber or group home

SwMI MM

Response to: none

Response expected: VMM RECOVERY RESPONSE or VMM RECOVERY REJECT

Table 37.56: VMM RECOVERY

Information element	Length	Туре	C/O/M	Remark
PDU type	6	1	M	
ANF-ISIMM invoke id	16	1	M	
Recovery type	1	1	M	
MNI (indv. subscr. or group visited SwMI MM)	24	1	M	
MNI (indv. subscr. or group home SwMI MM)	24	1	M	
Proprietary		3	0	

37.2.55 VMM RECOVERY COMPLETED

The PDU shall be used to report the completion of the VMM recovery.

Direction: individual subscriber or group visited SwMI MM to individual subscriber or group home

SwMI MM

Response to: none

Response expected: none

Table 37.57: VMM RECOVERY COMPLETED

Information element	Length	Type	C/O/M	Remark
PDU type	6	1	М	
ANF-ISIMM invoke id	16	1	М	
Recovery type	1	1	М	
MNI (indv. subscr. or group visited SwMI MM)	24	1	М	
MNI (indv. subscr. or group home SwMI MM)	24	1	М	
Proprietary		3	0	

37.2.56 VMM RECOVERY REJECT

The PDU shall be used to reject the requested VMM recovery.

Direction: individual subscriber or group home SwMI MM to individual subscriber or group visited

SwMI MM

Response to: VMM RECOVERY

Response expected: none

Table 37.58: VMM RECOVERY REJECT

Information element	Length	Туре	C/O/M	Remark
PDU type	6	1	М	
ANF-ISIMM invoke id	16	1	М	
Recovery type	1	1	М	
MNI (indv. subscr. or group visited SwMI MM)	24	1	М	
MNI (indv. subscr. or group home SwMI MM)	24	1	М	
Recovery rejection cause	2	1	М	
Proprietary		3	0	

37.2.57 VMM RECOVERY RESPONSE

The PDU shall be used to acknowledge the VMM recovery invocation.

Direction: individual subscriber or group home SwMI MM to individual subscriber or group visited

SwMI MM

Response to: VMM RECOVERY

Response expected: none

Table 37.59: VMM RECOVERY RESPONSE

Information element	Length	Туре	C/O/M	Remark
PDU type	6	1	M	
ANF-ISIMM invoke id	16	1	M	
Recovery type	1	1	М	
MNI (indv. subscr. or group visited SwMI MM)	24	1	M	
MNI (indv. subscr. or group home SwMI MM)	24	1	M	
Proprietary		3	0	

37.3 PDU information element encoding

37.3.1 Advanced link

The Advanced link Information element shall indicate whether the advanced link service is supported or not for the individual subscriber.

The support may be negotiated between the individual subscriber or group home SwMI MM and the individual subscriber or group visited SwMI MM as follows:

- The individual subscriber home SwMI shall send its preferred value to the individual subscriber visited SwMI MM.
- On receipt of the value sent by the individual subscriber home SwMI MM, the individual subscriber or group visited SwMI MM shall either use that value or change the value. If the individual subscriber or group visited SwMI MM changed the value, it may send the new value to the individual subscriber home SwMI.

Table 37.60: Advanced link service element contents

Length	Value	Remark
2	002	Undefined (see note)
	012	Reserved
	102	Not supported
	112	Supported
	Length 2	2 00 ₂ 01 ₂ 10 ₂

NOTE: The value "undefined" shall indicate that no information for this service is applicable e.g. in a profile update, the sending SwMI MM will encode the element as "undefined" if it has not been changed, and the receiving SwMI MM shall not treat this information element. This value shall not be used in a profile replacement and in the response profile of a

profile replacement.

37.3.2 Age stamp

The age stamp shall indicate the age of the action in seconds. If there is no significant delay the value shall be zero.

Table 37.61: Age stamp element contents

Information element	Length	Value	Remark
Age stamp	16	0000000000000000002	0 second
		0000000000000012	1 second
		etc.	etc.
		1111111111111110 ₂	65 534 seconds
		111111111111111 ₂	Maximum age

37.3.3 Al encryption state list

The AI encryption state list element shall indicate all the AI encryption states that the individual subscriber or the group may support (i.e. is able to and allowed to support) in the individual subscriber or group visited SwMI as defined in table 37.62. The classes are defined in ETSI EN 300 392-7 [3], clause 6.2.

The element shall be a bit map of which the bits shall indicate the support as follows, starting from the right-most (least significant) bit:

- 1st bit: Class 1, shall be either:
 - "0", shall indicate "not supported"; or
 - "1" shall indicate "supported";
- 2nd bit: Class 2, shall be either:
 - "0", shall indicate "not supported"; or
 - "1" shall indicate "supported";
- 3rd bit: Class 3, shall be either:
 - "0", shall indicate "not supported"; or
 - "1" shall indicate "supported";
- 4th bit: Reserved, shall be:
 - "0", shall indicate "reserved";

- 5th bit: Supported states indicated, shall be either:
 - "0": Undefined, the current value in the existing migration profile shall be kept and all class indication bits shall be set to "0". This value shall not be used in a profile replacement and in the response profile of a profile replacement;
 - "1": Defined, the AI encryption state support shall be defined as indicated by the bit map information; or

The support of the class 2 and 3 imply that the AI encryption is supported for the individual subscriber or group.

Table 37.62: Al encryption state list element contents

Information element	Length	Value	Remark
Al encryption state list	5	000002	Undefined
		xxxx1 ₂	Class 1
		xxx1x ₂	Class 2
		xx1xx ₂	Class 3
		x1xxx ₂	Reserved
		1xxxx ₂	Supported states indicated
NOTE: Bit value "x" indicates	any value.		

37.3.4 ANF-ISIMM invoke id

The ANF-ISIMM invoke id shall identify one ANF-ISIMM service instance.

Table 37.63: ANF-ISIMM invoke id element contents

Information element	Length	Value	Remark
ANF-ISIMM invoke id	16	00000000000000000002	ANF-ISIMM invoke id 0
		00000000000000012	ANF-ISIMM invoke id 1
		etc.	etc.
		111111111111111111111111111111111111111	ANF-ISIMM invoke id 65535

37.3.5 Attach linked group rejection cause

The Attach linked group rejection cause shall specify the reason for the rejected linked group attachment.

Table 37.64: Attach linked group rejection cause

Information element	Length	Value	Remark	
Attach linked group rejection cause	4	00002	Unknown error	
		00012	Group linking failure	
		00102	No connectivity to the group visited SwMI	
		0011 ₂ - 1111 ₂	Reserved	
NOTE: The value may be used by the group linking participating SwMI MM.				

37.3.6 Authentication invocation

Authentication invocation element shall indicate whether the authentication service is invoked in conjunction with the migration or the restricted migration service or not.

Table 37.65: Authentication invocation element contents

Information element	Length	Value	Remark
Authentication invocation	1	02	Not invoked
		12	Invoked

37.3.7 Authentication rejection cause

Authentication rejection cause shall specify the reason for the rejected or failed authentication.

Table 37.66: Authentication rejection cause element contents

Information element	Length	Value	Remark		
Authentication rejection cause	4	00002	Unknown error		
		00012	Unknown subscriber		
		00102	Unknown SwMI		
		00112	Temporary error		
		01002	Service not supported		
		01012	ITSI authentication failed		
		01102	SwMI authentication failed		
		01112	SwMI and ITSI authentication failed		
		10002	Acceptable number of authentication parameter requests failed (note)		
		1001 ₂	Obsolete authentication parameters		
		1010 ₂ - 1111 ₂	Reserved		
NOTE: The value may be used by the individual subscriber home SwMI MM.					

37.3.8 Authentication service

The Authentication service element shall indicate if the authentication service (as defined in clause 12) is supported for the individual subscriber.

The support shall be negotiated between the individual subscriber home SwMI MM and the individual subscriber visited SwMI MM as follows:

- the individual subscriber home SwMI shall send its preferred value to the individual subscriber visited SwMI MM.
- on receipt of the value sent by the individual subscriber home SwMI MM, the individual subscriber visited SwMI MM shall either use that value or change the value. If the individual subscriber visited SwMI MM changed the value, it may send the new value to the individual subscriber home SwMI.

Table 37.67: Authentication service element contents

Information element	Length	Value	Remark
Authentication service	2	002	Undefined - note
		012	Reserved
		102	Not supported
		112	Supported

NOTE: The value "undefined" shall indicate that no information for this service is applicable e.g. in a profile update, the sending SwMI MM will encode the element as "undefined" if it has not been changed, and the receiving SwMI MM shall not treat this information element. This value shall not be used in a profile replacement and in the response profile of a profile replacement.

37.3.9 Authentication type

Authentication type shall specify the authenticated party or parties.

Table 37.68: Authentication type element contents

Information element	Length	Value	Remark
Authentication type	2	002	Reserved
		012	SwMI authenticated
		102	ITSI authenticated
		11 ₂	ITSI and SwMI authenticated

37.3.10 Basic migration profile info

The Basic migration profile info element shall indicate whether the individual subscriber or group visited SwMI MM has accepted the original basic migration profile as received or whether the individual subscriber or group visited SwMI MM has created a new temporary migration profile. If created, the temporary migration profile shall be sent to the individual subscriber or group home SwMI MM.

Table 37.69: Basic migration profile info element contents

Information element	Length	Value	Remark
Basic migration profile info	1	0	Accepted as received
		1	Redefined by the indv. subscr or group visited SwMI MM

37.3.11 Call restoration support

Call restoration support shall indicate if the call restoration is supported by the (new) individual subscriber visited SwMI MM.

Table 37.70: Call restoration support element contents

Information element	Length	Value	Remark
Call restoration support	1	02	Not supported
		12	Supported

37.3.12 Call time-out set-up phase timer (T301)

The Call time-out set-up phase timer (T301) (see ETSI EN 300 392-2 [1], clause 14) shall indicate the maximum set-up time for the call set-up phase.

If negotiated, the Call time-out set-up phase timer (T301) element shall be negotiated as the Authentication service element.

Table 37.71: Call time-out set-up phase timer (T301) element contents

Information element	Length	Value	Remark		
Call time-out set-up phase timer (T301)	3	0002	Undefined - see note		
		0012	1 second		
		0102	2 seconds		
		0112	5 seconds		
		1002	10 seconds		
		1012	20 seconds		
			1	1102	30 seconds
		1112	60 seconds		
NOTE: The value "undefined" shall indicate that no information for this service is applicable e.g. in a profile update,					

NOTE: The value "undefined" shall indicate that no information for this service is applicable e.g. in a profile update, the sending SwMI MM will encode the element as "undefined" if it has not been changed, and the receiving SwMI MM shall not treat this information element. This value shall not be used in a profile replacement and in the response profile of a profile replacement.

37.3.13 Call time-out timer (T310)

The Call time-out timer (T310) (see ETSI EN 300 392-2 [1], clause 14) element shall indicate the value of the timer that shall be applicable to the individual subscriber or to the group in the group visited SwMI or the group linking participating SwMI.

If negotiated, the Call time-out timer element shall be negotiated as the Authentication service element.

Table 37.72: Call time-out timer (T310) element contents

Information element	Length	Value	Remark
Call time-out timer (T310)	4	00002	Undefined - see note
		00012	30 seconds
		00102	45 seconds
		00112	60 seconds
		01002	2 minutes
		01012	3 minutes
		01102	4 minutes
		0111 ₂	5 minutes
		10002	6 minutes
		1001 ₂	8 minutes
		10102	10 minutes
		1011 ₂	12 minutes
		11002	15 minutes
		1101 ₂	20 minutes
		1110 ₂	30 minutes
		1111 ₂	Reserved

NOTE: The value "undefined" shall indicate that no information for this service is applicable e.g. in a profile update, the sending SwMI MM will encode the element as "undefined" if it has not been changed, and the receiving SwMI MM shall not treat this information element. This value shall not be used in a profile replacement and in the response profile of a profile replacement.

37.3.14 Circuit mode protected (high) data service

The Circuit mode protected (high) data service information element shall indicate if this type of call is supported for the individual subscriber or for the group in the individual subscriber or group visited SwMI.

The support may be negotiated between the individual subscriber or group home SwMI MM and the individual subscriber or group visited SwMI MM as follows:

- the individual subscriber or group home SwMI shall send its preferred value to the individual subscriber or group visited SwMI MM;
- on receipt of the value sent by the individual subscriber or group home SwMI MM, the individual subscriber
 or group visited SwMI MM shall either use that value or change the value. If the individual subscriber or
 group visited SwMI MM changed the value, it may send the new value to the individual subscriber or group
 home SwMI.

Table 37.73: Circuit mode protected (high) data service element contents

Ir	Information element		Value	Remark	
Circuit mode protected (high) data service		2 002	Undefined - see note		
			012	Reserved	
			102	Not supported	
			112	Supported	
NOTE:	the sending SwMI MM wil	nall indicate that no information for this service is applicable e.g. in a profile updat ill encode the element as "undefined" if it has not been changed, and the receivir this information element. This value shall not be used in a profile replacement ar			

37.3.15 Circuit mode protected (low) data service

in the response profile of a profile replacement.

The Circuit mode protected (low) data service information element shall indicate if this type of call is supported for the individual subscriber or for the group in the individual subscriber or group visited SwMI.

The support may be negotiated between the individual subscriber or group home SwMI MM and the individual subscriber or group visited SwMI MM as follows:

- the individual subscriber or group home SwMI shall send its preferred value to the individual subscriber or group visited SwMI MM;
- on receipt of the value sent by the individual subscriber or group home SwMI MM, the individual subscriber
 or group visited SwMI MM shall either use that value or change the value. If the individual subscriber or
 group visited SwMI MM changed the value, it may send the new value to the individual subscriber or group
 home SwMI.

Table 37.74: Circuit mode protected (low) data service element contents

Information element	Length	Value	Remark		
Circuit mode protected (low) data service	2	002	Undefined - see note		
		012	Reserved		
		102	Not supported		
		112	Supported		
the sending SwMI MM wil	he value "undefined" shall indicate that no information for this service is applicable e.g. in a profile update, ne sending SwMI MM will encode the element as "undefined" if it has not been changed, and the receiving wMI MM shall not treat this information element. This value shall not be used in a profile replacement and				

37.3.16 Circuit mode unprotected speech + data service

The circuit mode unprotected speech + data service information element shall indicate if this type of call is supported for the individual subscriber or for the group in the individual subscriber or group visited SwMI.

The support may be negotiated between the individual subscriber or group home SwMI MM and the individual subscriber or group visited SwMI MM as follows:

- the individual subscriber or group home SwMI shall send its preferred value to the individual subscriber or group visited SwMI MM;
- on receipt of the value sent by the individual subscriber or group home SwMI MM, the individual subscriber
 or group visited SwMI MM shall either use that value or change the value. If the individual subscriber or
 group visited SwMI MM changed the value, it may send the new value to the individual subscriber or group
 home SwMI.

Table 37.75: Circuit mode unprotected speech + data service element contents

Information element	Length	Value	Remark
Circuit mode unprotected speech + data service	2	002	Undefined - see note
		012	Reserved
		102	Not supported
		112	Supported

NOTE: The value "undefined" shall indicate that no information for this service is applicable e.g. in a profile update, the sending SwMI MM will encode the element as "undefined" if it has not been changed, and the receiving SwMI MM shall not treat this information element. This value shall not be used in a profile replacement and in the response profile of a profile replacement.

37.3.17 Default SS-information

The Default SS-information element shall indicate whether TETRA supplementary services of which the support is not explicitly negotiated across the ISI (using the SS-information and possibly the SS-information response elements) are supported or not for the individual subscriber or for the group in the individual subscriber or group visited SwMI.

The support shall be negotiated between the individual subscriber or group home SwMI MM and the individual subscriber or group visited SwMI MM as follows:

- the individual subscriber or group home SwMI shall send its preferred value to the individual subscriber or group visited SwMI MM;
- on receipt of the value sent by the individual subscriber or group home SwMI MM, the individual subscriber or group visited SwMI MM shall either use that value or change the value. If the individual subscriber or group visited SwMI MM changed the value, it may send the new value to the individual subscriber or group home SwMI.

Table 37.76: Default SS-information element contents

Information element	Length	Value	Remark
Default SS-information service	2	002	Undefined - see note
		012	Reserved
		102	Not supported
		112	Supported

NOTE: The value "undefined" shall indicate that no information for this service is applicable e.g. in a profile update, the sending SwMI MM will encode the element as "undefined" if it has not been changed, and the receiving SwMI MM shall not treat this information element. This value shall not be used in a profile replacement and in the response profile of a profile replacement.

37.3.18 De-registration rejection cause

De-registration rejection cause shall specify the reason for the failed or rejected de-registration.

Table 37.77: De-registration rejection cause element contents

Information element	Length	Value	Remark
De-registration rejection cause	3	0002	Unknown error
		0012	Unknown subscriber
		0102	Unknown SwMI
		0112	Temporary error
		1002	Service not supported
		1012	Old age stamp
		1102	Reserved
		1112	Reserved

37.3.19 De-registration type

The de-registration type information element shall indicate the type of the de-registration.

Table 37.78: De-registration type element contents

Information element	Length	Value	Remark
De-registration type	2	002	Subscriber initiated
		01 ₂	Indv. subscr. visited SwMI MM initiated
		102	Reserved
		112	Reserved

37.3.20 Duplex service

The Duplex service element shall indicate whether the Duplex service is supported or not for the individual subscriber or for the group in the individual subscriber or group visited SwMI.

The support may be negotiated between the individual subscriber or group home SwMI MM and the individual subscriber or group visited SwMI MM as follows:

- the individual subscriber or group home SwMI shall send its preferred value to the individual subscriber or group visited SwMI MM;
- on receipt of the value sent by the individual subscriber or group home SwMI MM, the individual subscriber
 or group visited SwMI MM shall either use that value or change the value. If the individual subscriber or
 group visited SwMI MM changed the value, it may send the new value to the individual subscriber or group
 home SwMI.

Table 37.79: Duplex service element contents

Information element	Length	Value	Remark
Duplex service	2	002	Undefined - see note
		012	Reserved
		102	Not supported
		112	Supported

NOTE: The value "undefined" shall indicate that no information for this service is applicable e.g. in a profile update, the sending SwMI MM will encode the element as "undefined" if it has not been changed, and the receiving SwMI MM shall not treat this information element. This value shall not be used in a profile replacement and in the response profile of a profile replacement.

37.3.21 End-to-end encryption service

The End-to-end encryption service element shall specify shall indicate if this type of service (i.e. end-to-end encryption) is supported for the individual subscriber or for the group in the individual subscriber or group visited SwMI.

The value supported shall mean that the end-to-end encryption may be used. The actual use of the end-to-end encryption shall be determined on the invocation of each service instance, e.g. when a call is invoked.

The support may be negotiated between the individual subscriber or group home SwMI MM and the individual subscriber or group visited SwMI MM as follows:

- the individual subscriber or group home SwMI shall send its preferred value to the individual subscriber or group visited SwMI MM;
- on receipt of the value sent by the individual subscriber or group home SwMI MM, the individual subscriber or group visited SwMI MM shall either use that value or change the value. If the individual subscriber or group visited SwMI MM changed the value, it may send the new value to the individual subscriber or group home SwMI.

Table 37.80: End-to-end encryption element contents

In	Information element		Value	Remark	
End-to-end encryption service		2	002	Undefined - see note	
			012	Reserved	
			102	Not supported	
			112	Supported	
NOTE:	The value "undefined" shall indicate that no information for this service is applicable e.g. in a profile update, the sending SwMI MM will encode the element as "undefined" if it has not been changed, and the receiving SwMI MM shall not treat this information element. This value shall not be used in a profile replacement and				

37.3.22 First/Subsequent Group attachment

in the response profile of a profile replacement.

First/Subsequent group attachment shall indicate if the group attachment is the first or not for the group in the group visited SwMI MM.

Table 37.81: First group attachment element contents

Information element	Length	Value	Remark
First group attachment	1	02	Subsequent group attachment
		12	First group attachment

37.3.23 Following conditional element(s) present

Following conditional element(s) present shall indicate if the following conditional element or elements are present and following in the PDU.

Table 37.82: Following conditional element(s) present element contents

Information element	Length	Value	Remark
Following conditional	1	02	Not present
element(s) present		12	Present

37.3.24 Forced removal

Forced removal shall state that RSI is invoked immediately (e.g. no timestamp comparison done).

Table 37.83: Forced removal element contents

Information element	Length	Value	Remark
Forced removal	1	0	Reserved
		1	Forced removal

37.3.25 Group attachment/detachment

The Group attachment/detachment information element shall give the condition in which group attachment and detachment shall be sent to the group home SwMI MM.

Table 37.84: Group attachment/detachment element contents

Information element	Length	Value	Remark	
Group attachment/ detachment	2 002		Undefined - see note	
		012	First group attachment and last group detachment	
		102	First group attachment and last group detachment, and important user group attachment and detachment shall be sent to group home SwMI MM	
		112	Every group attachment and detachment shall be sent to group home SwMI MM	
the sending SwMI MM wil	he value "undefined" shall indicate that no information for this service is applicable e.g. in a profile update, ne sending SwMI MM will encode the element as "undefined" if it has not been changed, and the receiving wMI MM shall not treat this information element. This value shall not be used in a profile replacement.			

37.3.26 Group attachment rejection cause

Group attachment rejection cause shall specify the reason for the failed group attachment.

Table 37.85: Group attachment rejection cause element contents

Information element	Length	Value	Remark
Group attachment rejection cause	4	00002	Unknown error
		00012	Unknown individual subscriber
		00102	Unknown group
		00112	Unknown SwMI
		01002	Not authorized
		01012	Subscriber not reachable
		0110 ₂	Temporary error
		0111 ₂	Service not supported
		10002	Service not provided
		1001 ₂	Individual subscriber rejection
		10102	Age stamp mismatch
		1011 ₂	Migration profile rejection
		11002	Unknown pre-defined profile set reference
		1101 ₂	Reserved
		1110 ₂	Reserved
		1111 ₂	Reserved

37.3.27 Group basic migration profile (original and temporary)

The encoding of the group basic migration profile (original and temporary) shall be as defined in table 37.86.

Table 37.86: Encoding of group basic migration profile (original and temporary)

Information element	Length	Туре	C/O/M	Remark
Profile status	2	1	M	
Point-to-multipoint service	2	1	M	
Point-to-multipoint acknowledged service	2	1	М	
Point-to-multipoint broadcast service	2	1	M	
Speech service	5	1	M	
Circuit mode unprotected data service	2	1	M	
Circuit mode protected (low) data service	2	1	M	
Circuit mode protected (high) data	2	1	M	
Interleaving depth	5	1	M	
Reserved	2	1	M	Set to "00"
IP service	2	1	M	
Al encryption state list	5	1	M	See note 1
End-to-end encryption service	2	1	M	
Group attachment/detachment	2	1	M	
Number of SS-information	6	1	M	
SS-information	8	1	С	See note 2
SS-information response	8	1	С	See note 3
Default SS information	2	1	M	
SDS profile	6	2	0	
Maximum number of timeslots	3	2	0	
Call time-out timer (T310)	4	2	0	
Call time-out set-up phase timer (T301)	3	2	0	
Group priority	2	2	0	
Subscriber information in group profile	1	2	0	
Subscriber information	variable	3	0	See notes 4 and 5
Proprietary		3	0	

- NOTE 1: The information element shall indicate:
 - all supported states when the Profile status is "Profile update" or "Profile replacement"; and
 - the selected state when the Profile status is "Profile Response".
- NOTE 2: The information element shall only be present if the Profile status is "Profile update" or "Profile replacement" and then it shall be present as many times as indicated by the "Number of SS information".
- NOTE 3: The information element shall only be present if the Profile status is "Profile response" and it shall be present as many times as indicated by the "Number of SS information".
- NOTE 4: This information element may be present only when the "subscriber information in group profile" information element indicates "Supported".
- NOTE 5: The "subscriber information" information element may be repeated inside the type 3 element up to the length of the type 3 information element as sets. There may be also multiple type 3 information elements if the maximum length of type 3 elements would be exceeded.

37.3.28 Group detachment rejection cause

Group detachment rejection cause shall specify the reason for the failed group detachment.

Table 37.87: Group detachment rejection cause element contents

Information element	Length	Value	Remark
Group detachment rejection cause	4	00002	Unknown error
	,	00012	Unknown individual subscriber
	,	00102	Unknown group
		00112	Unknown SwMI
		01002	Not authorized
	•	01012	Subscriber not reachable
		01102	Temporary error
		0111 ₂	Service not supported
		10002	Service not provided
		1001 ₂	Individual subscriber rejection
		1010 ₂	Age stamp mismatch
		1011 ₂	Migration profile rejection
		1100 ₂	Unknown pre-defined profile set reference
		1101 ₂	Reserved
		etc.	etc.
		1111 ₂	Reserved

37.3.29 Group information

The Group information element shall specify the relation between the individual subscriber and the groups of which the subscriber is a member.

Table 37.88: Group information contents

Information element	Length	Type	C/O/M	Remark
GSSI	24	1	M	
Subscriber status	1	1	M	
Class of usage	3	1	M	See note
Proprietary		3	0	
NOTE: For information element	encoding, se	e ETSI EN	300 392-2 [1], clause 16.10.6.

37.3.30 Group information in subscriber profile

The Group information in subscriber profile element shall indicate if the group visited SwMI MM supports group information in subscriber profile.

Table 37.89: Group information in subscriber profile element contents

Information element	Length	Value	Remark
Group information in subscriber profile	1	02	Group information in subscriber profile not supported
		12	Group information in subscriber profile supported

37.3.31 Group priority

This priority is relative to what is internally defined for the group visited SwMI MM. It shall be used in the call set up in addition to the call priority element.

NOTE: This priority is not related to the AI call priority.

Table 37.90: Group priority element contents

Information element	Length	Value	Remark
Group Priority	2	002	Low priority
		012	Normal priority
		102	High priority
		112	Emergency priority

37.3.32 GSSI

The group address. For a full definition see ETSI EN 300 392-1 [15], clause 7.

Table 37.91: GSSI element contents

Information element	Length	Value	Remark
GSSI	24	any	

37.3.33 Home/Visited SwMI MM initiated

Home/Visited SwMI MM initiated shall indicate if a service has been initiated by the individual subscriber home or by the individual subscriber visited SwMI MM.

Table 37.92: Home/Visited SwMI MM initiated contents

Information element	Length	Value	Remark
Home/Visited SwMI MM initiated	1	02	Home SwMI MM initiated
		1,	Visited SwMI MM initiated

37.3.34 Individual basic migration profile (original and temporary)

The encoding of the individual basic migration profile (original and temporary) shall be as defined in table 37.93.

Table 37.93: Individual basic migration profile (original and temporary) contents

Information element	Length	Туре	C/O/M	Remark
Profile status	2	1	M	
Point-to-point call service	2	1	M	
Point-to-multipoint call service	2	1	M	
Point-to-multipoint acknowledged call service	2	1	M	
Point-to-multipoint broadcast service	2	1	М	
Speech service	5	1	M	
Circuit mode unprotected data service	2	1	M	
Circuit mode protected (low) data service	2	1	M	
Circuit mode protected (high) data service	2	1	M	
Interleaving depth	5	1	M	
Duplex service	2	1	M	
Reserved	2	1	M	Set to "00"
Reserved	2	1	M	Set to "00"
Authentication service	2	1	M	
OTAR SCK generation service	2	1	M	
OTAR SCK delivery service	2	1	M	
Al encryption state list	5	1	M	See note 1
End-to-end encryption service	2	1	М	
Number of SS-information	6	1	М	
SS-information	8	1	С	See note 2
SS-information response	8	1	С	See note 3
Number of MS-ISDN digits	5	1	M	
MS-ISDN digit	4	1	С	See note 4
Length of IP service	11	1	М	
IP service	variable	1	С	See notes 5 and 6
Default SS-information	2	2	0	
SDS profile	6	2	0	
Advanced link service	2	2	0	
Maximum number of timeslots	3	2	0	
Call time-out timer (T310)	4	2	0	
Call time-out set-up phase timer (T301)	3	2	0	
Group information in subscriber profile	1	2	0	
Group information	variable	3	С	See notes 7 and 8
Proprietary		3	0	

- NOTE 1: The information element shall indicate:
 - all supported states when the Profile status is "Profile update" or "Profile replacement";
 - the selected state when the Profile status is "Profile Response".
- NOTE 2: The information element shall be conditional on Profile status as follows:
 - Profile Response": element shall be present;
 - "Profile update" or "Profile replacement": element shall not be present.
- NOTE 3: The information element shall appear as many times as indicated by the element "Number of SS-information".
- NOTE 4: MS-ISDN digit shall be repeated as many times as indicated by the number of MS-ISDN digits information element.
- NOTE 5: The number of octets in this information element shall be according to Length of IP service information
- NOTE 6: Refer to ETSI TS 101 747 [11] clause 7 for the usage of this information element.
- NOTE 7: This information element may be present only when the "group information in subscriber profile" information element indicates "Supported".
- NOTE 8: The "group information" information element may be repeated inside the type 3 element up to the length of the type 3 information element as sets. There may be also multiple type 3 information elements, if the maximum length of type 3 elements would otherwise be exceeded.

37.3.35 Interleaving depth

The interleaving depth information element shall indicate the level of interleaving depth that is supported for the individual subscriber or for the group.

The element shall be a bit map of which the bits shall indicate the support as follows starting from the left-most (most significant) bit:

- 1st bit: Undefined/Defined, shall be as follows:
 - "0": Undefined, the current value in the existing migration profile shall be kept, all interleaving support bit shall be set to "0". This value shall not be used in a profile replacement and in the response profile of a profile replacement; or
 - "1": Defined, the interleaving depth shall be defined as indicated by the following bit map information;
- 2nd bit: No interleaving, shall be either:
 - "0", shall indicate "not supported"; or
 - "1" shall indicate "supported";
- 3rd bit: Short interleaving depth (i.e. value "1"), shall be either:
 - "0", shall indicate "not supported"; or
 - "1" shall indicate "supported";
- 4th bit: Medium interleaving depth (i.e. value "4"), shall be either:
 - "0", shall indicate "not supported"; or
 - "1" shall indicate "supported";
- 5th bit: Long interleaving depth (i.e. value "8"), shall be either:
 - "0", shall indicate "not supported"; or
 - "1" shall indicate "supported".

Table 37.94: Interleaving depth element contents

Information element	Length	Value	Remark	
Interleaving depth	5	000002	Interleaving undefined (see note)	
		000012	Long interleaving	
		000102	Medium interleaving	
		001002	Short interleaving	
		010002	No interleaving	
		100002	Interleaving support indicated	
NOTE: The interleaving support bits has no meaning and shall be set to "0".				

37.3.36 IP service

The IP service element shall indicate if this type of service (i.e. Internet Protocol) is supported for the individual subscriber or for the group in the individual subscriber or group visited SwMI.

The support may be negotiated between the individual subscriber or group home SwMI MM and the individual subscriber or group visited SwMI MM as follows:

• the individual subscriber or group home SwMI shall send its preferred value to the individual subscriber or group visited SwMI MM;

• on receipt of the value sent by the individual subscriber or group home SwMI MM, the visited individual subscriber or group SwMI MM shall either use that value or change the value. If the individual subscriber or group visited SwMI MM changed the value, it may send the new value to the individual subscriber or group home SwMI.

Table 37.95: IP service element contents

Information element	Length	Value	Remark			
IP service	2	002	Undefined (see note)			
		012	Reserved			
		102	Not supported			
		112	Supported			
	lue "undefined" shall indicate that no information for this service is applicable e.g. in a profile update, and ing SwMI MM will encode the element as "undefined" if it has not been changed, and the receiving					

SwMI MM shall not treat this information element. This value shall not be used in a profile replacement and

37.3.37 ISSI

The individual subscriber address (without the MNI). For a full definition see ETSI EN 300 392-1 [15], clause 7.

Table 37.96: ISSI element contents

Information element	Length	Value	Remark
ISSI	24	any	

37.3.38 Last group detachment

Last group detachment shall indicate if the group detachment is the last or not.

in the response profile of a profile replacement.

Table 37.97: Last group detachment element contents

Information element	Length	Value	Remark
Last group detachment	1	02	Last group detachment
		12	Not last group detachment

37.3.39 Linking rejection cause

This clause is reserved for the Linking rejection cause.

Table 37.98: Void

37.3.40 Maximum number of timeslots

The Maximum number of timeslot information element shall indicate the maximum number of timeslots that is supported for the individual subscriber or for the group in the visited SwMI.

The support may be negotiated between the individual subscriber or group home SwMI MM and the individual subscriber or group visited SwMI MM as follows:

• the individual subscriber or group home SwMI shall send its preferred value to the individual subscriber or group visited SwMI MM;

on receipt of the value sent by the individual subscriber or group home SwMI MM, the individual subscriber
or group visited SwMI MM shall either use that value or change the value. If the individual subscriber or
group visited SwMI MM changed the value, it may send the new value to the individual subscriber or group
home SwMI.

Table 37.99: Maximum number of timeslots element contents

Information element	Length	Value	Remark
Maximum number of timeslots	3	0002	Undefined (see note)
		0012	Up to one slot
		0102	Up to two slots
		0112	Up to three slots
		1002	Up to four slots
		1012	Reserved
		111 ₂	Reserved

NOTE: The value "undefined" shall indicate that no information for this service is applicable e.g. in a profile update, the sending SwMI MM will encode the element as "undefined" if it has not been changed, and the receiving SwMI MM shall not treat this information element. This value shall not be used in a profile replacement and in the response profile of a profile replacement.

37.3.41 Migration rejection cause

Migration rejection cause shall specify the reason for the rejected or failed migration.

Table 37.100: Migration rejection cause element contents

Information element	Length	Value	Remark
Migration rejection cause	4	00002	Unknown error
		00012	Unknown subscriber
		00102	Unknown SwMI
		0011 ₂	Temporary error
		01002	Service not supported
		0101 ₂	Too old age stamp
		01102	Migration/restricted migration not allowed
		0111 ₂	Migration profile rejection
		10002	Unknown pre-defined profile
		1001 ₂	Authentication failed
		10102	Reserved
		etc.	etc.
		1111 ₂	Reserved

37.3.42 Migration type

The migration type shall indicate the type of migration.

Table 37.101: Migration type element contents

Information element	Length	Value	Remark
Migration type	2	002	Migration
		012	Migration with call restoration
		102	Restricted migration
		112	Restricted migration with call restoration

37.3.43 MNI

The MNI element shall be used to indicate the full TSI address. For a full definition see ETSI EN 300 392-1 [15], clause 7.

Table 37.102: MNI element contents

Information element	Length	Туре	C/O/M	Remark
Mobile Country Code (MCC)	10	1	М	
Mobile Network Code (MNC)	14	1	М	

37.3.44 Not supported SS

Not supported SS shall specify a supplementary service which is not supported to the individual subscriber or to a group in the individual subscriber or group visited SwMI. The information element encoding shall be as SS-type, see clause 37.3.79.

37.3.45 Number of not supported SSs

Number of not supported SSs element shall specify the number of not supported supplementary services elements that are included in the PDU.

Table 37.103: Number of not supported SSs

Information sub-element	Length	Value	Remark
Number of not supported SSs	6	0000002	0
		0000012	1
		etc.	etc.
		111111 ₂	63

37.3.46 Number of SS-information

The Number of SS-information element shall specify the number of SS-information elements that are included in the profile.

The element encoding shall be as the encoding of the Number of not supported SSs element.

37.3.47 Original/Subsequent use of param

Original/Subsequent use of param shall indicate if the parameters are used for the first time (original use) or subsequently, i.e. not for the first time, in the individual subscriber visited SwMI MM.

Table 37.104: Original/Subsequent use of param element contents

Information element	Length	Value	Remark
Original/Subsequent use of param	1	02	Original
		12	Subsequent

37.3.48 OTAR SCK delivery service

The OTAR SCK delivery service element shall indicate if this type of service (OTAR SCK delivery service) is supported for the individual subscriber. If the individual subscriber home SwMI MM indicates that the service is supported, the individual subscriber visited SwMI MM shall be able to invoke the service across the ISI for the individual subscriber using the OTAR SCK delivery service as defined in clause 13. If the individual subscriber visited SwMI MM indicates that the service is supported, it may invoke the service across the ISI.

The support may be negotiated between the individual subscriber home SwMI MM and the individual subscriber visited SwMI MM as follows:

- the individual subscriber home SwMI shall send its preferred value to the individual subscriber visited SwMI MM;
- on receipt of the value sent by the individual subscriber home SwMI MM, the individual subscriber visited SwMI MM shall either use that value or change the value. If the individual subscriber visited SwMI MM changed the value, it may send the new value to the individual subscriber home SwMI.

Table 37.105: OTAR SCK service element contents

li	nformation element	Length	Value	Remark	
OTAR SC	CK service	2	002	Undefined - see note	
			012	Reserved	
			102	Not supported	
			11 ₂	Supported	
NOTE:	The value "undefined" shall indicate that no information for this service is applicable e.g. in a profile				
	update, the sending SwMI MM will encode the element as "undefined" if it has not been changed, and				
	the receiving SwMl MM shall not treat this information element. This value shall not be used in a				
	profile replacement and in the response profile of a profile replacement.				

37.3.49 OTAR SCK generation service

The OTAR SCK generation service element shall indicate if this type of service (OTAR SCK generation service) is supported for the individual subscriber. If the individual subscriber home SwMI MM indicates that the service is supported, the individual subscriber visited SwMI MM shall be able to invoke the service across the ISI for the individual subscriber using the OTAR SCK generation service as defined in clause 13. If the individual subscriber visited SwMI MM indicates that the service is supported, it may invoke the service across the ISI.

The support may be negotiated between the individual subscriber home SwMI MM and the individual subscriber visited SwMI MM as follows:

- the individual subscriber home SwMI shall send its preferred value to the individual subscriber visited SwMI MM:
- on receipt of the value sent by the individual subscriber home SwMI MM, the individual subscriber visited SwMI MM shall either use that value or change the value. If the individual subscriber visited SwMI MM changed the value, it may send the new value to the individual subscriber home SwMI.

Table 37.106: OTAR SCK generation service element contents

Information element	Length	Value	Remark		
OTAR SCK generation service	2	002	Undefined - see note		
		012	Reserved		
		102	Not supported		
		11 ₂	Supported		
NOTE: The value "undefined" shall indicate that no information for this service is applicable e.g. in a profile update, the sending SwMI MM will encode the element as "undefined" if it has not been changed, and the receiving SwMI MM shall not treat this information element. This value shall not be used in a profile replacement and in the response profile of a profile replacement.					

37.3.50 OTAR SCK key rejection cause

OTAR SCK key rejection cause shall specify the reason for the rejected or failed OTAR sealed key operation.

Table 37.107: OTAR key rejection cause element contents

Information element	Length	Value	Remark
OTAR SCK key rejection cause	4	00002	Unknown error
		00012	Unknown subscriber
		00102	Unknown SwMI
		00112	Temporary error
		01002	Assignment fails in air i/f
		01012	Subscriber not reachable
		01102	Obsolete OTAR SCK key service parameters
		01112	Sealed key failed to decrypt
		10002	Incorrect SCKN
		10012	Reserved
		etc.	etc.
		1111 ₂	Reserved

37.3.51 OTAR SCK param rejection cause

OTAR SCK param rejection cause shall specify the reason for the rejected or failed OTAR generator parameters operation.

Table 37.108: OTAR SCK param rejection cause element contents

Information element	Length	Value	Remark
OTAR SCK param rejection cause	4	00002	Unknown error
		00012	Unknown subscriber
		00102	Unknown SwMI
		00112	Temporary error
		01002	Assignment fails in air i/f
		01012	Subscriber not reachable
		01102	Obsolete OTAR SCK generator parameters
		0111 ₂	Reserved
		etc.	etc.
		1111 ₂	Reserved

37.3.52 Other linked group

This clause is reserved for the parameter "Other linked group".

Table 37.109: Void

37.3.53 PDU type

PDU type shall specify the PDU type.

Table 37.110: PDU type element contents

Information element	Length	Value	Remark
PDU type	6	0000002	AUTHENTICATION DEMAND
		0000012	AUTHENTICATION RESPONSE
		0000102	AUTHENTICATION RESULT
		0000112	AUTH REJECT
		0001002	OTAR-PARAM DEMAND
		0001012	OTAR-PARAM PROVIDE
		0001102	OTAR-PARAM RESULT
			OTAR-PARAM REJECT
		0010012	OTAR-KEY DEMAND
			OTAR-KEY PROVIDE
		0010112	OTAR-KEY RESULT
		0011002	OTAR-KEY REJECT
		0011012	MIGRATION
		0011102	MIGRATION RESPONSE
		001111 ₂	MIGRATION REJECT
		0100002	MIGRATION REJECT RESPONSE
		0100012	PROFILE UPDATE
		0100102	PROFILE UPDATE RESPONSE
		0100112	PROFILE REJECT
		_	REMOVE SUBS
			REMOVE SUBS RESPONSE
		_	REMOVE REJECT
			DE-REGISTRATION
		011000 ₂	DE-REGISTRATION RESPONSE
		011001 ₂	DE-REG REJECT
		011010 ₂	GROUP ATTACHMENT
		011011 ₂	GROUP ATTACHMENT RESPONSE
		011100 ₂	GROUP ATT REJECT
		_	GROUP DETACHMENT
		011110 ₂	GROUP DETACHMENT RESPONSE
		011111 ₂	GROUP DET REJECT
		1000002	HMM RECOVERY
		100001 ₂	HMM RECOVERY RESPONSE
		100010 ₂	HMM RECOVERY COMPLETED
		100011 ₂	HMM RECOVERY COMPLETED RESPONSE
		100100 ₂	HMM RECOVERY REJECT
		100101 ₂	ATTACH LINKED GROUP
		100110 ₂	ATTACH LINKED GROUP RESPONSE

Information element	Length	Value	Remark
		100111 ₂	ATTACH LINKED GROUP REJECT
		101000 ₂	DETACH LINKED GROUP
		101001 ₂	DETACH LINKED GROUP RESPONSE
		1010102	Reserved
		101011 ₂	Reserved
		1011002	Reserved
		101101 ₂	Reserved
		101110 ₂	SS-PROFILE UPDATE
		101111 ₂	SS-PROFILE UPDATE RESPONSE
		1100002	SS-PROFILE REJECT
		110001 ₂	OTAR-EXTENDED-KEY PROVIDE
		110010 ₂	OTAR-EXTENDED PARAM PROVIDE
		110011 ₂	Reserved
		etc.	etc.
		111111 ₂	Reserved

37.3.54 Pre-defined profile set reference(s)

Pre-defined profile set reference(s) shall indicate:

- when sent from the individual subscriber or group visited SwMI MM to the individual subscriber or group
 home SwMI MM the information shall indicate the set of supported pre-defined migration profile sets that may
 be used for the individual subscriber or group in the visited individual subscriber or group SwMI MM; and
- when sent from the individual subscriber or group home SwMI MM to the individual subscriber or group visited SwMI MM the information shall indicate either:
 - the pre-defined migration profile set that shall be used for the individual subscriber or group in the visited individual subscriber or group SwMI MM; or
 - if the profile exchange takes place between the SwMI MMs all sets shall be indicate as "not supported" to indicate that the exchanged migration profile(s) shall be used.

The contents of the pre-defined migration profile and the correspondence between the references and the profile sets is outside the scope of the present document.

Each bit shall indicate that the corresponding migration profile set is supported/used (bit equals to "1") or that the corresponding profile set is not supported/not used (bit equals to "0"). The leftmost (least significant) bit refers to migration profile set 1; the second leftmost bit refers to migration profile set 2;...; the rightmost (most significant) bit refers to migration profile set 16.

Table 37.111: Pre-defined profile set reference(s) element contents

Information element	Length	Value	Remark
Pre-defined profile set reference(s)	16	000000000000000000000002	No profile sets
		00000000000000012	Profile set 1
		etc.	etc.
		111111111111111111111111111111111111111	All profile sets

37.3.55 Profile exchange support

Profile exchange support shall indicate if the individual subscriber or group may migrate using pre-defined profiles.

Table 37.112: Profile exchange support element contents

Information element	Length	Value	Remark
Profile exchange support	1	02	Not supported
		12	Supported

37.3.56 Profile rejection cause

Profile rejection cause shall specify the reason for the rejected profile update.

Table 37.113: Profile rejection cause element contents

Information element	Length	Value	Remark
Profile rejection cause	4	00002	Unknown error
		00012	Unknown subscriber
		00102	Unknown SwMI
		00112	Temporary error
		01002	Service not supported
		01012	Failed migration profile reception
		01102	SS-migration profile not applicable
		0111 ₂	Reserved
		etc.	etc.
		1111 ₂	Reserved

37.3.57 Profile type

The Profile type element shall indicate whether the migration or SS-migration profile is for an individual subscriber or for a group.

Table 37.114: Profile type element contents

Information element	Length	Value	Remark
Profile type	1	02	Individual subscriber
		12	Group

37.3.58 Point-to-multipoint acknowledged service

The Point-to-multipoint acknowledged service element shall specify if this type of calls (i.e. acknowledged group calls) are supported for the individual subscriber or for the group in the individual subscriber or group visited SwMI.

The support may be negotiated between the home individual subscriber or group SwMI MM and the individual subscriber or group visited SwMI MM as follows:

- the individual subscriber or group home SwMI shall send its preferred value to the individual subscriber or group visited SwMI MM;
- on receipt of the value sent by the individual subscriber or group home SwMI MM, the individual subscriber
 or group visited SwMI MM shall either use that value or change the value. If the individual subscriber or
 group visited SwMI MM changed the value, it may send the new value to the individual subscriber or group
 home SwMI.

Table 37.115: Point-to-multipoint acknowledged service element contents

Ir	nformation element	Length	Value	Remark		
Point-to-	multipoint	2	002	Undefined - see note		
acknowle	edged service		012	Reserved		
			102	Not supported		
			112	Supported		
NOTE:	the sending SwMI MM wil	nall indicate that no information for this service is applicable e.g. in a profile update, vill encode the element as "undefined" if it has not been changed, and the receiving this information element. This value shall not be used in a profile replacement and				

37.3.59 Point-to-multipoint broadcast service

The Point-to-multipoint broadcast service element shall indicate if this type of group call is supported for the individual subscriber or for the group in the individual subscriber or group visited SwMI.

The support may be negotiated between the individual subscriber or group home SwMI MM and the individual subscriber or group visited SwMI MM as follows:

- the individual subscriber or group home SwMI shall send its preferred value to the individual subscriber or group visited SwMI MM;
- on receipt of the value sent by the individual subscriber or group home SwMI MM, the individual subscriber
 or group visited SwMI MM shall either use that value or change the value. If the individual subscriber or
 group visited SwMI MM changed the value, it may send the new value to the individual subscriber or group
 home SwMI.

Table 37.116: Point-to-multipoint broadcast service element contents

Information element	Length	Value	Remark
Point-to-multipoint broadcast service	2	002	Undefined - see note
		012	Reserved
		102	Not supported
		112	Supported
the sending SwMI MM will en	code the element as 'nformation element.	'undefined"	s service is applicable e.g. in a profile update, if it has not been changed, and the receiving hall not be used in a profile replacement and

37.3.60 Point-to-multipoint service

The Point-to-multipoint service element shall specify if this type of calls (i.e. group calls) are supported for the individual subscriber or for the group in the individual subscriber or group visited SwMI.

The support may be negotiated between the individual subscriber or group home SwMI MM and the individual subscriber or group visited SwMI MM as follows:

- the individual subscriber or group home SwMI shall send its preferred value to the individual subscriber or group visited SwMI MM;
- on receipt of the value sent by the individual subscriber or group home SwMI MM, the individual subscriber
 or group visited SwMI MM shall either use that value or change the value. If the individual subscriber or
 group visited SwMI MM changed the value, it may send the new value to the individual subscriber or group
 home SwMI.

Table 37.117: Point-to-multipoint acknowledged service element contents

Informati	on element	Length	Value	Remark
Point-to-multipoint acknowledged service		2	002	Undefined - see note
			012	Reserved
			102	Not supported
			112	Supported
the sending s SwMI MM sh	SwMI MM will encode the	element as on element.	"undefined"	s service is applicable e.g. in a profile update, if it has not been changed, and the receiving shall not be used in a profile replacement and

37.3.61 Point-to-point service

The Point-to-point service element shall specify if this type of calls (i.e. individual calls) are supported for the individual subscriber in the individual subscriber visited SwMI.

The support may be negotiated between the individual subscriber home SwMI MM and the individual subscriber visited SwMI MM as follows:

- the individual subscriber home SwMI shall send its preferred value to the individual subscriber visited SwMI MM:
- on receipt of the value sent by the individual subscriber home SwMI MM, the individual subscriber visited SwMI MM shall either use that value or change the value. If the individual subscriber visited SwMI MM changed the value, it may send the new value to the individual subscriber home SwMI.

Table 37.118: Point-to-point service element contents

Information element	Length	Value	Remark		
Point-to-point service	2	002	Undefined - see note		
		012	Reserved		
		102	Not supported		
		112	Supported		
the sending SwMI SwMI MM shall no	2 11				

37.3.62 Profile status

The Profile status element shall specify the type of the basic migration profile or that of the original SS-migration profile (given in one SS-migration profile request element). If the original or the temporary migration profile is part of the migration service or the first group attachment service, the value shall be "Replacement".

Table 37.119: Profile status element contents

Information element	Length	Value	Remark
Profile status	2	002	Profile Replacement
		012	Profile Update
		102	Profile Response
		112	Reserved

37.3.63 Proprietary

Proprietary is an optional, variable length element and shall be used to send and receive proprietary defined information appended to the PDUs.

The first 8 bits of the proprietary element shall indicate the Proprietary element owner as defined in table 37.120, otherwise the use, the size and the structure of the proprietary element is outside the scope of the present document.

Table 37.120: Proprietary

Information element	Length	Value	Remark
Proprietary element owner	8	variable	Refer to annex H of ETSI EN 300 392-2 [1]
Proprietary information	variable	variable	Contents is outside the scope of the present document

37.3.64 Recovery

The Recovery information element shall indicate if the information flow is sent as part of recovery service.

Table 37.121: Recovery element contents

Information element	Length	Value	Remark
Recovery	1	02	No recovery
		12	Recovery

37.3.65 Recovery rejection cause

Recovery rejection cause shall specify the reason for the rejected HMM and VMM recovery.

Table 37.122: Recovery rejection reason element contents

Information element	Length	Value	Remark
Recovery rejection cause	2	002	Unknown error
		012	Unknown SwMI
		102	Temporary error
		112	Reserved

37.3.66 Recovery type

Recovery type shall indicate if the recovery operation recovers the individual subscriber or the group information.

Table 37.123: Recovery type element contents

Information element	Length	Value	Remark
Recovery type	1	02	Group
		12	Individual subscriber

37.3.67 Restricted migration support

Restricted migration support shall indicate if the individual subscriber visited SwMI MM supports restricted migration service for the individual subscriber.

Table 37.124: Restricted migration support element contents

Information element	Length	Value	Remark
Restricted migration support	1	02	Not supported
		12	Supported

37.3.68 RSI rejection cause

RSI cause shall specify the reason for the rejected RSI.

Table 37.125: RSI rejection cause element contents

Information element	Length	Value	Remark
RSI rejection cause	3	0002	Unknown error
		0012	Unknown SwMI
		0102	Temporary error
		0112	Too old age stamp
		1002	Reserved
		etc.	etc.
		111 ₂	Reserved

37.3.69 SDS profile

The SDS profile element shall indicate the type of Short Data Service (SDS) messages that are supported for the individual subscriber or for the group in the individual subscriber or group visited SwMI.

If negotiated, the service shall be negotiated as the Authentication service.

Table 37.126: SDS profile element contents

Information sub-element	Length	Value	Remark
Pre-defined short message	1	02	Pre-defined short message not supported
		12	Pre-defined short message supported
User defined short message	1	02	User defined short message not supported
		12	User defined short message supported
User defined Data 1	1	02	User defined Data 1 not supported
		12	User defined Data 1 supported
User defined Data 2	1	02	User defined Data 2 not supported
		12	User defined Data 2 supported
User defined Data 3	1	02	User defined Data 3 not supported
		12	User defined Data 3 supported
User defined Data 4	1	02	User defined Data 4 not supported
		12	User defined Data 4 supported

37.3.70 Speech service

The Speech service element shall specify which speech services are supported for the individual subscriber or for the group in the individual subscriber or group visited SwMI. The speech services shall be presented as a bit map as defined in table 37.127. Each "1" shall indicate the supported speech service and the element value shall be sum of all supported services e.g. indicated TETRA encoded speech shall be "10001₂".

Table 37.127: Speech service element contents

Information element	Length	Value	Remark
Speech service	4	000002	Speech service undefined, note
		000012	TETRA encoded speech
		000102	Reserved
		001002	Reserved
		010002	Proprietary encoded speech
		100002	Speech service support indicated
			encoding information is applicable and those bit shall

OTE: The value "undefined" shall indicate that no speech encoding information is applicable and those bit shall be set to "0". E.g. in a profile update, the sending SwMI MM will encode the element as "undefined" if it has not been changed, and the receiving SwMI MM shall not treat this information element. This value shall not be used in a profile replacement and in the response profile of a profile replacement.

37.3.71 SS-information

The SS-information element shall indicate if a supplementary service should be supported for the individual subscriber or for the group in the individual subscriber or group visited SwMI. The SS-information element shall refer to a given supplementary service as indicated by the SS-type information sub-element.

Table 37.128: SS-information contents

Information sub-element	Length	Туре	C/O/M	Remark
SS-type	6	1	М	
SS-status	2	1	M	

37.3.72 SS-information response

The SS-information element shall indicate if a supplementary service is supported or not for the individual subscriber or for the group in the individual subscriber or group visited SwMI MM. The SS-information element shall refer to a given supplementary service as indicated by the SS-type information sub-element.

Table 37.129: SS-information response contents

Information sub-element	Length	Туре	C/O/M	Remark
SS-type	6	1	М	
SS-response status	2	1	М	

37.3.73 SS-migration profile (original)

The SS-migration profile (original) shall define one original migration profile of a supplementary service for an individual subscriber or for a group. The element shall be sent from the individual subscriber or group home SwMI MM to the individual subscriber or group visited SwMI MM. It shall indicate the individual subscriber or group home SwMI MM's preference contents for the profile.

Table 37.130: SS-migration profile (original) contents

Information sub-element	Length	Туре	C/O/M	Remark
SS-type	6	1	M	See note 1
Profile status	2	1	М	
SS-ISI-PROFILE		3	0	See note 2

NOTE 1: If the receiving SwMI MM does not understand the SS-type then it shall ignore the SS-ISI-PROFILE.

NOTE 2: The contents of SS-ISI-PROFILE shall be as defined, if applicable, for the supplementary service in each supplementary service sub-part of ETSI EN/ETS 300 392-12 [2].

37.3.74 SS-migration profile response (temporary)

The SS-migration profile (temporary) shall define one original migration profile of a supplementary service for an individual subscriber or for a group. The element shall be sent from the individual subscriber or group visited SwMI MM to the individual subscriber or group home SwMI MM. It shall indicate the profile that shall be used for the individual subscriber or for the group in the visited SwMI.

Table 37.131: SS-migration profile (temporary) contents

Information sub-element	Length	Туре	C/O/M	Remark
SS-type	6	1	M	See note 1
SS-profile response status	2	1	M	
SS-ISI-PROFILE		3	0	See note 2

NOTE 1: If the receiving SwMI MM does not understand the SS-type then it shall ignore the SS-ISI-PROFILE.

NOTE 2: The contents of SS-ISI-PROFILE shall be defined, if applicable, for the supplementary service in each supplementary service sub-part of ETSI EN/ETS 300 392-12 [2].

37.3.75 SS-profile response status

The SS-profile response element shall specify the relationship between the original SS-migration profile (received in the SS-profile update_ind) and the created SS-migration profile.

Table 37.132: SS-profile response status element contents

Information element	Length	Value	Remark
SS-profile response status	2	002	Original SS-migration profile accepted as received
		012	Original SS-migration profile redefined, contents not sent to the home SwMI MM
		102	Original SS-migration profile redefined, contents sent to the home SwMI MM
		112	Creation of the SS-migration profile failed

37.3.76 SS-profile update indicator

The SS-profile update indicator element shall indicate whether the SS-migration profiles are exchanged as part of the migration or group attachment service. If sent as part of the migration service, the parameter shall also indicate if they are sent before or after the final migration approval (MIGRATION RESPONSE PDU).

Table 37.133: SS-profile update indicator contents

Information sub-element	Length	Value	Remark	
SS-profile update indicator	2	002	Not applicable	
		012	Sent before final migration approval or	
		_	Sent as part of group attachment	
		102	Sent after final migration approval	
		112	Reserved	
NOTE: The value "10 ₂ " is not applicable for groups.				

37.3.77 SS-response status

The SS-response status information element shall indicate whether a supplementary service is supported or not in the individual subscriber or group visited SwMI MM.

Table 37.134: SS-response status

Information sub-element	Length	Value	Remark
SS-response status	2	002	Not supported
		012	Supported
		102	Reserved
		112	Reserved

37.3.78 SS-status

The SS-status information element shall indicate whether a supplementary service should or should not be supported in the individual subscriber or group visited SwMI MM.

Table 37.135: SS-status

Information sub-element	Length	Value	Remark
SS-status	2	002	Not supported
		012	Supported, with original SS-migration profile
		102	Supported, without original SS-migration profile
		112	Reserved

37.3.79 SS-type

SS-type shall specify the TETRA supplementary service as defined in ETSI EN 300 392-9 [8], clause 8.1.

37.3.80 Subscriber information

The Subscriber information element shall specify relations between the group (the profile refers to) and subscribers that are member of this group.

Table 37.136: Subscriber information contents

Information element	Length	Туре	C/O/M	Remark
ISSI	24	1	М	See ETSI EN 300 392-2 [1], clause 16
Following conditional element(s) present	1	1	M	
GSSI	24	1	С	See note
Subscriber status	1	1	M	
Class of usage	3	1		See ETSI EN 300 392-2 [1], clause 16.10.6
Proprietary		2	0	clause 10.10.0
NOTE: Shall be conditional on the value of the Following conditional element(s) present information element.				

37.3.81 Subscriber information in group profile

The Subscriber information in group profile element shall indicate if the group visited SwMI MM supports subscriber information in the group basic migration profile.

Table 37.137: Subscriber information in group profile element contents

Information element	Length	Value	Remark
Subscriber information in group profile	1	02	Not supported
		12	Supported

37.3.82 Subscriber status

The Subscriber status information element shall specify the type of a subscriber which is member of the group.

Table 37.138: Subscriber status

Information element	Length	Value	Remark
Subscriber status	1	02	Not important subscriber
		12	Important subscriber

37.3.83 Type 3 element identifier

The type 3 element identifier indicates the ANF-ISIMM type 3 information element to be used in the ANF-ISIMM PDUs.

NOTE: The type 3 information element is independent of the one defined in ETSI EN 300 392-2 [1], clause 16.10.51.

Table 37.139: Type 3 element identifier element contents

Information element	Length	Value	Remarks
Type 3 element identifier	4	00002	Reserved
		etc.	etc.
		10102	Reserved
		10112	Subscriber information
		11002	Group information
		1101 ₂	SS-ISI-PROFILE
		1110 ₂	Reserved
		11112	Proprietary

37.3.84 Unlinking rejection cause

This clause is reserved for the Unlinking reject cause.

Table 37.140: Void

37.3.85 Validity time

Validity time shall specify the number of time units as referred in the validity time type. Validity time shall be applicable for the following validity time types, "Hours", "Days", "Weeks".

Table 37.141: Validity time element contents

Information element	Length	Value	Remark
Validity time	5	000002	1
		000012	2
		000102	3
		etc.	etc.
		111112	32

37.3.86 Validity time type

Validity time type shall specify the maximum time during which the related parameters may be used.

Table 37.142: Validity time type element contents

Information element	Length	Value	Remark
Validity time type	3	0002	Once
		0012	Hours
		0102	Days
		0112	Weeks
		1002	No limit
		101 ₂ -	Reserved
		etc.	etc.
		111 ₂	Reserved

38 ANF-ISIMM procedures - stage 3

38.1 General

This clause defines the ANF-ISIMM protocol using the SDL conventions and the generic procedure descriptions. The SDL description and the procedures complement each other and comprise the ANF-ISIMM stage 3 protocol description.

NOTE: The ANF-ISIMM PDUs are defined in clause 37 and General ANF-ISIMM service and protocol principles in clause 39.

38.2 Generic procedures

38.2.1 General

This clause defines the generic procedures that are part of the ANF-ISIMM protocol. Those procedures are used in the dynamic description in clauses 38.4 to 38.16.

38.2.2 Invoking SwMI

The invoking SwMI MM shall be any SwMI MM which has invoked the ANF-ISIMM, e.g. the individual subscriber or group visited SwMI MM in the case of migration.

The ANF-ISIMM shall create the ANF-ISIMM protocol instance to carry out the requested ANF-ISIMM service in the invoking SwMI. Then, the ANF-ISIMM shall request the ISI Mediation Function to ensure a transport connection to the peer SwMI to convey the ANF-ISIMM PDUs.

38.2.3 Receiving SwMI

The receiving SwMI MM shall be the peer SwMI MM of the invoked ANF-ISIMM service, e.g. the individual subscriber home SwMI MM in the case of migration.

The ISI Mediation Function shall request the ANF-ISIMM to carry out the requested ANF-ISIMM service.

38.2.4 Clearing of ISI GFP transport connection

ANF-ISIMM shall indicate to ISI Mediation Function that the transport connection can be cleared.

38.2.5 Convert primitive to PDU

ANF-ISIMM shall covert the received primitive to the corresponding PDU as defined in clause 38.2.7. The PDU shall follow the PDU encoding rules as defined in the stage 3 PDU description tables; the information contents of the PDU reflects those defined for the corresponding primitive in the stage 2 description.

38.2.6 Convert PDU to primitive

ANF-ISIMM shall covert the received PDU to the corresponding primitive as defined in clause 38.2.7. The primitive shall follow the conventions as defined for the primitive in the stage 2 descriptions. The information contents of the primitive shall correspond to those of the received PDU.

38.2.7 Correspondence between ANF-ISIMM primitives and PDUs

Table 38.1 gives the correspondence between the ANF-ISIMM primitives and PDUs. The ANF-ISIMM shall covert the primitives to PDUs and vice versa according to the table.

Table 38.1: Correspondence between ANF-ISIMM primitives and PDUs

Primitive	PDU
Authentication demand_req,_ind	AUTHENTICATION DEMAND
Authentication response_req, _ind	AUTHENTICATION RESPONSE
Authentication result_req, _ind	AUTHENTICATION RESULT
Auth reject_req, _ind	AUTH REJECT
De-registration_req, _ind	DE-REGISTRATION
De-registration_resp, _conf	DE-REGISTRATION RESPONSE
De-reg reject_req, _ind	DE-REG REJECT
Group attachment_req, _ind	GROUP ATTACHMENT
Group attachment_resp, _conf	GROUP ATTACHMENT RESPONSE
Group att reject_req, _ind	GROUP ATT REJECT
Group detachment_req, _ind	GROUP DETACHMENT
Group detachment_resp, _conf	GROUP DETACHMENT RESPONSE
Group det reject_req, _ind	GROUP DET REJECT
HMM recovery_req, _ind	HMM RECOVERY
HMM recovery_resp, _conf	HMM RECOVERY RESPONSE
HMM recovery completed_req, _ind	HMM RECOVERY COMPLETED
HMM recovery reject_req, _ind	HMM RECOVERY REJECT
Migration_req, _ind	MIGRATION
Migration_resp, _conf	MIGRATION RESPONSE
Migration reject_req, _ind	MIGRATION REJECT
Migration reject_resp, _conf	MIGRATION REJECT RESPONSE
OTAR-key demand_req, _ind	OTAR-KEY DEMAND
OTAR-key provide_req, _ind	OTAR-KEY PROVIDE or OTAR-EXTENDED KEY PROVIDE
OTAR-key reject_req, _ind	OTAR-KEY REJECT
OTAR-key result_req, _ind	OTAR-KEY RESULT
OTAR-param demand_req, _ind	OTAR-PARAM DEMAND
OTAR-param provide_req, _ind	OTAR-PARAM PROVIDE or OTAR-EXTENDED PARAM PROVIDE
OTAR-param reject_req, _ind	OTAR-PARAM REJECT
OTAR-param result_req, _ind	OTAR-PARAM RESULT
Profile update_req, _ind	PROFILE UPDATE
Profile update_resp, _conf	PROFILE UPDATE RESPONSE
Profile reject_req, _ind	PROFILE REJECT
Remote unlinking_req_ind	REMOTE UNLINKING
Remove reject_req, _ind	REMOVE REJECT
Remove subs_req, _ind	REMOVE SUBS
Remove subs response_req, _ind	REMOVE SUBS RESPONSE
SS-profile update_req, _ind	SS-PROFILE UPDATE
SS-profile update_resp, _conf	SS-PROFILE UPDATE RESPONSE
SS-profile reject_req, _ind	SS-PROFILE REJECT
VMM recovery_req, _ind	VMM RECOVERY
VMM recovery_resp, _conf	VMM RECOVERY RESPONSE
VMM recovery completed_req, _ind	VMM RECOVERY COMPLETED

Primitive	PDU
VMM recovery reject_req, _ind	VMM RECOVERY REJECT
Attach linked group_req, _ind	ATTACH LINKED GROUP
Attach linked group response_req, _ind	ATTACH LINKED GROUP RESPONSE
Attach linked group reject_req, _ind	ATTACH LINKED GROUP REJECT
Detach linked group_req, _ind	DETACH LINKED GROUP
Detach linked group response_req, _ind	DETACH LINKED GROUP RESPONSE

38.3 SDL descriptions

The following conventions are used in the SDL descriptions:

- input signals from the left and output signals to the left represent primitives from and to the collocated SwMI
 MM. These primitives are defined as part of the stage 1 description of each service;
- input signals from the right and output signals to the right represent ANF-ISIMM PDUs that are sent to and received from the ISI Relay Function. The ANF-ISIMM PDUs are defined in clause 37.

Timers are not illustrated in the SDL descriptions. See clause 39.5.

38.4 Migration

38.4.1 General

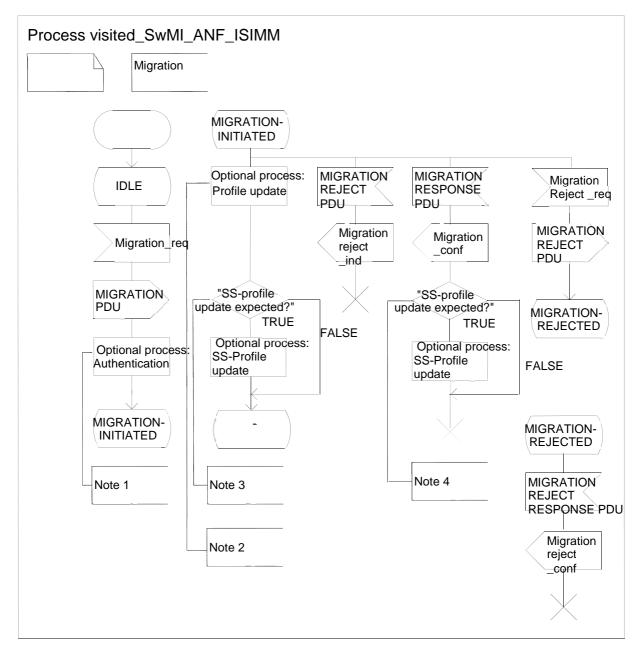
The migration procedure may include profile exchange and authentication of the individual subscriber. Authentication of the subscriber in connection to migration shall occur before a possible profile exchange. If the individual subscriber visited SwMI wants to initiate authentication of the MS, it shall initiate the authentication process right after the MIGRATION PDU. If the individual subscriber home SwMI MM wants to update the individual subscriber visited SwMI MM with migration profiles this shall be processed after the authentication process has been finalized.

38.4.2 Individual subscriber visited SwMI ANF-ISIMM

The following SDL states are used:

- IDLE: No migration in progress;
- MIGRATION-INITIATED: Migration has been initiated and the by the individual subscriber visited SwMI MM:
- MIGRATION-REJECTED: Migration is rejected from the individual subscriber visited SwMI MM.

Individual subscriber visited SwMI ANF-ISIMM shall behave as defined in figure 38.1.



- NOTE 1: If authentication is requested the individual subscriber visited SwMI shall initiate the authentication process as described in clause 38.10.2.
- NOTE 2: If the profile update is requested by the individual subscriber home SwMI the Profile update process will be initiated by the individual subscriber home SwMI after the optional authentication process is finalized.
- NOTE 3: Shall depend on the value of the SS-profile update indicator in the Profile update ind as follows:
 - SS-profile update_req sent before Migration_resp: TRUE;
 - SS-profile update_req sent after Migration_resp: FALSE;
 - SS-profile update not applicable: FALSE.
- NOTE 4: Shall depend on the value of the SS-profile update indicator in the Profile update_ind as follows:
 - SS-profile update_req sent before Migration_resp: FALSE;
 - SS-profile update_reg sent after Migration_resp: TRUE;
 - SS-profile update not applicable: FALSE.

Figure 38.1: Individual subscriber visited SwMI ANF-ISIMM for migration service

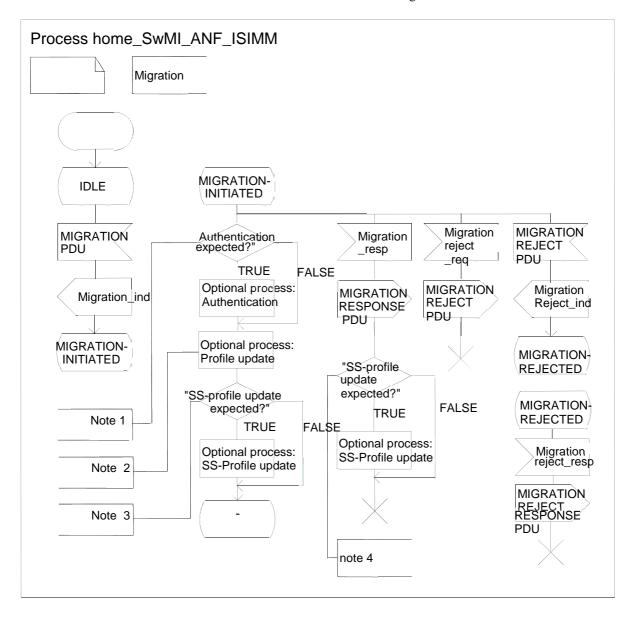
38.4.3 Individual subscriber home SwMI ANF-ISIMM

The following SDL states are used:

• IDLE: No migration in progress;

- MIGRATION-INITIATED: Migration has been initiated;
- MIGRATION-REJECTION: The migration has been rejected by the individual subscriber visited SwMI MM.

Individual subscriber home SwMI ANF-ISIMM shall behave as defined in figure 38.2.



- NOTE 1: Shall depend on the value of the Authentication invocation information element in the MIGRATION PDU as follows:
 - Authentication Invocation IE = '0'; FALSE;
 - Authentication Invocation IE = '1'; TRUE.
- NOTE 2: If the profile update is requested by the individual subscriber home SwMI the Profile update process will be initiated by the individual subscriber home SwMI after the optional authentication process is finalized.
- NOTE 3: Shall depend on the value of the SS-profile update indicator in the Profile update_req as follows:
 - SS-profile update_req sent before Migration_resp: TRUE;
 - SS-profile update_req sent after Migration_resp: FALSE;
 - SS-profile update not applicable: FALSE.
- NOTE 4: Shall depend on the value of the SS-profile update indicator in the Profile update_req as follows:
 - SS-profile update_req sent before Migration_resp: FALSE;
 - SS-profile update_reg sent after Migration_resp:TRUE;
 - SS-profile update not applicable: FALSE.

Figure 38.2: Individual subscriber home SwMI ANF-ISIMM for migration service

38.5 Restricted migration

38.5.1 General

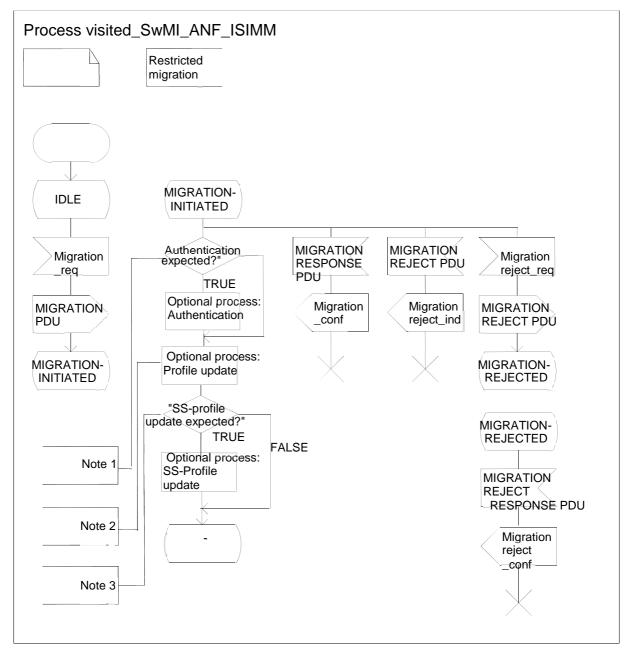
In the case of the restricted migration as defined in cases 2) and 3) in clause 7.5, the dynamic description illustrated in this clause contains only the restricted migration service behaviour. Thus, this restricted migration service behaviour complements the dynamic description as defined in clause 38.2. Note, however, that in the case of restricted migration, the update of the SS-Profile update shall be performed before the exchange of MIGRATION_resp and MIGRATION_conf in the individual subscriber home SwMI ANF-ISIMM and in the individual subscriber visited SwMI ANF-ISIMM, respectively.

38.5.2 Individual subscriber visited SwMI ANF-ISIMM

The following SDL states are used:

- IDLE: no restricted migration in progress, applicable for case 1) as defined in clause 7.5;
- MIGRATION-INITIATED: the individual subscriber visited SwMI ANF-ISIMM is awaiting the restricted migration approval from ISI GFP, applicable for cases 1) and 2) as defined in clause 7.5; and
- MIGRATION-REJECTED: Migration is rejected from the individual subscriber visited SwMI MM.

Individual subscriber visited SwMI ANF-ISIMM shall behave as defined in figure 38.3.



- NOTE 1: Shall depend on the value of the Authentication invocation information element in the MIGRATION PDU as follows:
 - Authentication Invocation IE = '0': FALSE:
 - Authentication Invocation IE = '1'; TRUE.
- NOTE 2: If the profile update is requested by the individual subscriber home SwMI the Profile update process will be initiated by the individual subscriber home SwMI after the optional authentication process is finalized.
- NOTE 3: Shall depend on the value of the SS-profile update indicator in the Profile update_ind as follows:
 - SS-profile update_req sent before Migration_resp: TRUE;
 - SS-profile update_req sent after Migration_resp: FALSE;
 - SS-profile update not applicable: FALSE.

Figure 38.3: Individual subscriber visited SwMI ANF-ISIMM for restricted migration service

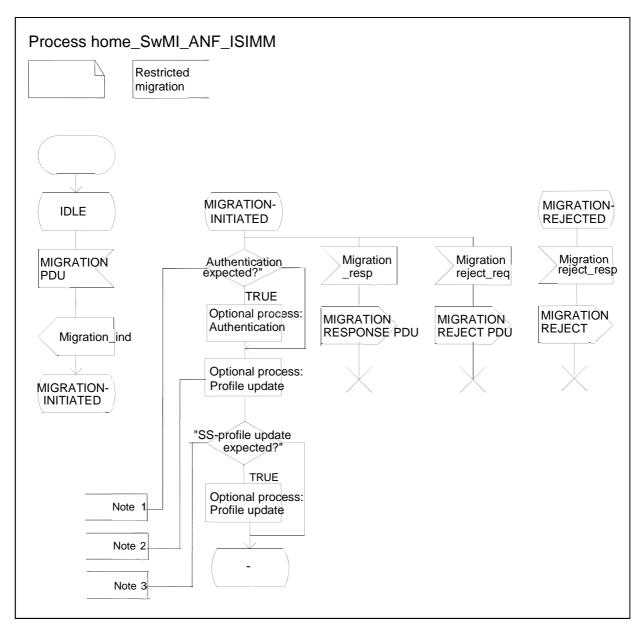
38.5.3 Individual subscriber home SwMI ANF-ISIMM

The following SDL states are used:

• IDLE: no migration in progress, applicable for case 1) as defined in clause 7.5;

- MIGRATION-INITIATED: the individual subscriber home SwMI ANF-ISIMM is awaiting the restricted migration approval from the individual subscriber home SwMI MM, applicable for cases 1) and 2) as defined in clause 7.5; and
- MIGRATION-REJECTION: The migration has been rejected by the individual subscriber visited SwMI MM.

Individual subscriber home SwMI ANF-ISIMM shall behave as defined in figure 38.4.



- NOTE 1: Shall depend on the value of the Authentication invocation information element in the MIGRATION PDU as follows:
 - Authentication Invocation IE = '0'; FALSE;
 - Authentication Invocation IE = '1'; TRUE.
- NOTE 2 If the profile update is requested by the individual subscriber home SwMI the Profile update process will be initiated by the individual subscriber home SwMI after the optional authentication process is finalized.
- NOTE 3: Shall depend on the value of the SS-profile update indicator in the Profile update_ind as follows:
 - SS-profile update_req sent before Migration_resp: TRUE;
 - SS-profile update_req sent after Migration_resp: FALSE;
 - SS-profile update not applicable: FALSE.

Figure 38.4: Individual subscriber home SwMI ANF-ISIMM for restricted migration service

38.6 Removal of Subscriber Information

38.6.1 Individual subscriber home SwMI ANF-ISIMM

The following SDL states are used:

- IDLE: no RSI in progress; and
- REMOVE-SUBS-INITIATED: RSI has been initiated.

Individual subscriber home SwMI ANF-ISIMM shall behave as defined in figure 38.5.

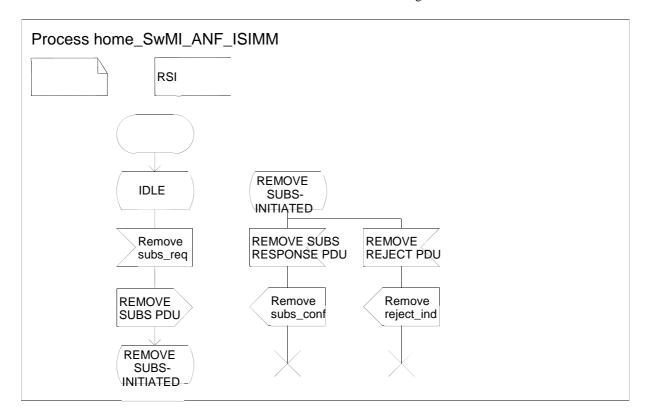


Figure 38.5: Individual subscriber home SwMI ANF-ISIMM for RSI service

38.6.2 Previous visited SwMI ANF-ISIMM

The following SDL states are used:

- IDLE: no RSI in progress; and
- REMOVE-SUBS-INITIATED: RSI has been initiated.

Previous visited SwMI ANF-ISIMM shall behave as defined in figure 38.6.

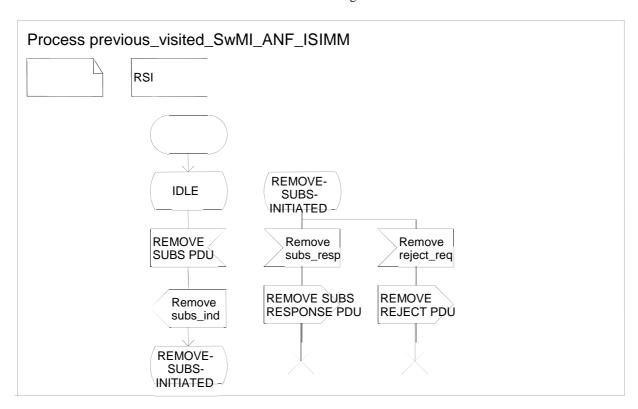


Figure 38.6: Previous visited SwMI ANF-ISIMM for RSI service

38.7 De-registration

38.7.1 Individual subscriber visited SwMI ANF-ISIMM

The following SDL states are used:

- IDLE: no de-registration in progress; and
- DE-REG-INITIATED: de-registration has been initiated.

Individual subscriber visited SwMI ANF-ISIMM shall behave as defined in figure 38.7.

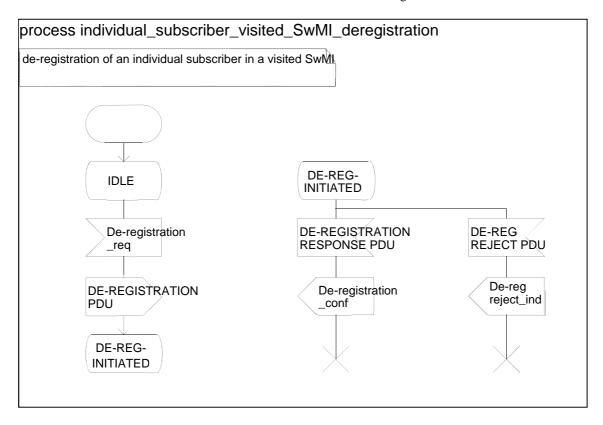


Figure 38.7: Individual subscriber visited SwMI ANF-ISIMM for de-registration service

38.7.2 Individual subscriber home SwMI ANF-ISIMM

The following SDL states are used:

- IDLE: no de-registration in progress; and
- DE-REG-INITIATED: de-registration has been initiated.

Individual subscriber home SwMI ANF-ISIMM shall behave as defined in figure 38.8.

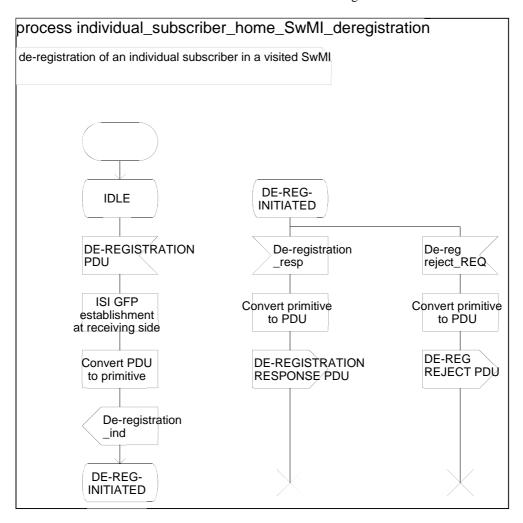


Figure 38.8: Individual subscriber home SwMI ANF-ISIMM for de-registration service

38.8 Profile update

38.8.1 Individual subscriber or group home SwMI ANF-ISIMM

The following SDL states are used:

- IDLE: no profile update in progress; and
- PROFILE-UPDATE-INITIATED: profile update has been initiated.

Individual subscriber or group home SwMI ANF-ISIMM shall behave as defined in figure 38.9.

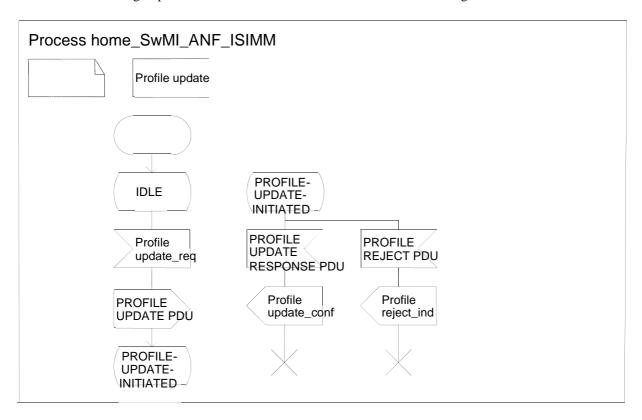


Figure 38.9: Individual subscriber or group home SwMI ANF-ISIMM for profile update service

38.8.2 Individual subscriber or group visited SwMI ANF-ISIMM

The following SDL states are used:

- IDLE: no profile update in progress; and
- PROFILE-UPDATE-INITIATED: profile update has been initiated.

Individual subscriber or group visited SwMI ANF-ISIMM shall behave as defined in figure 38.10.

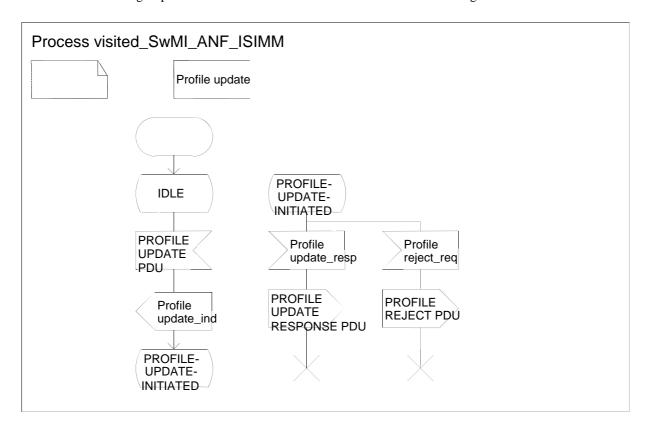


Figure 38.10: Individual subscriber or group visited SwMI ANF-ISIMM for profile update service

38.9 SS-profile update

38.9.1 Individual subscriber or group home SwMI ANF-ISIMM

The following SDL states are used:

- IDLE: no SS-profile update in progress; and
- SS-PROFILE-UPDATE-INITIATED: SS-profile update has been initiated.

Individual subscriber or group home SwMI ANF-ISIMM shall behave as defined in figure 38.11.

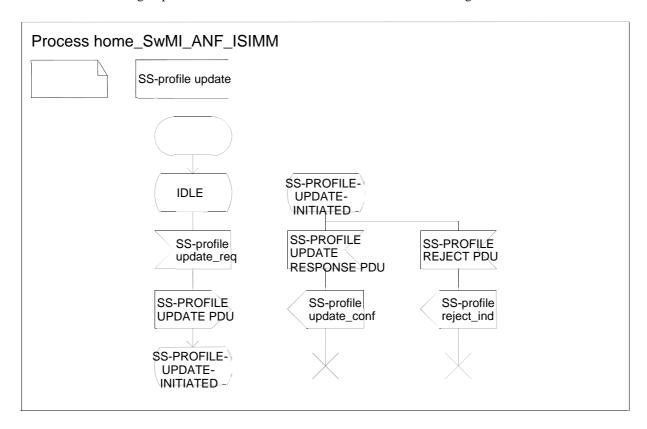


Figure 38.11: Individual subscriber or group home SwMI ANF-ISIMM for SS-profile update service

38.9.2 Individual subscriber or group visited SwMI ANF-ISIMM

The following SDL states are used:

- IDLE: no SS-profile update in progress; and
- SS-PROFILE-UPDATE-INITIATED: SS-profile update has been initiated.

Individual subscriber or group visited SwMI ANF-ISIMM shall behave as defined in figure 38.12.

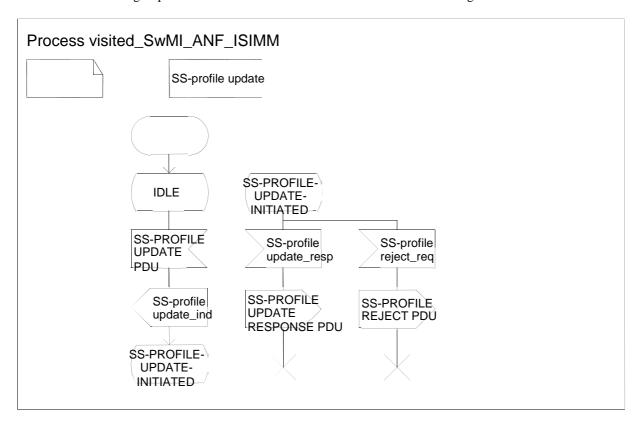


Figure 38.12: Individual subscriber or home visited SwMI ANF-ISIMM for SS-profile update service

38.10 Authentication

38.10.1 Individual subscriber visited SwMI ANF-ISIMM

The following SDL states are used:

- IDLE: no authentication in progress;
- AUTHENTICATION-INITIATED: authentication has been initiated;
- WAIT-FOR-AUTH-RESULT: authentication parameters have been transported.

Individual subscriber visited SwMI ANF-ISIMM shall behave as defined in figure 38.13.

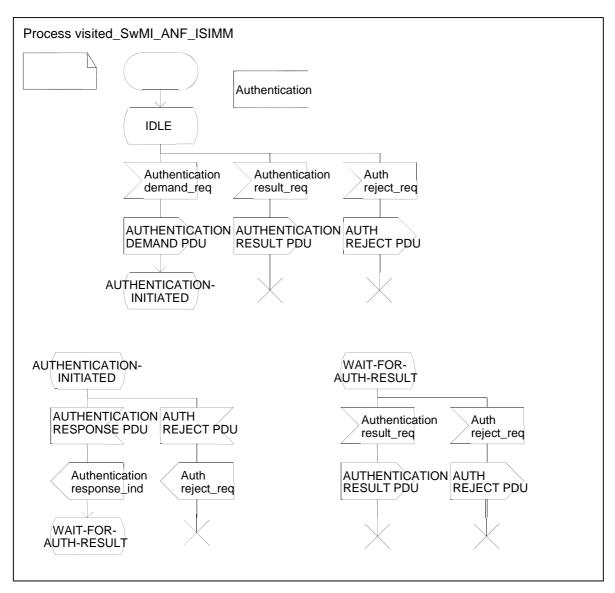


Figure 38.13: Individual subscriber visited SwMI ANF-ISIMM

38.10.2 Individual subscriber home SwMI ANF-ISIMM

The following SDL states are used:

- IDLE: no Authentication generation in progress;
- AUHTENTICATION-INITIATED: authentication has been initiated;
- WAIT-FOR-AUTH-RESULT: authentication parameters have been transported.

Individual subscriber home SwMI ANF-ISIMM shall behave as defined in figure 38.14.

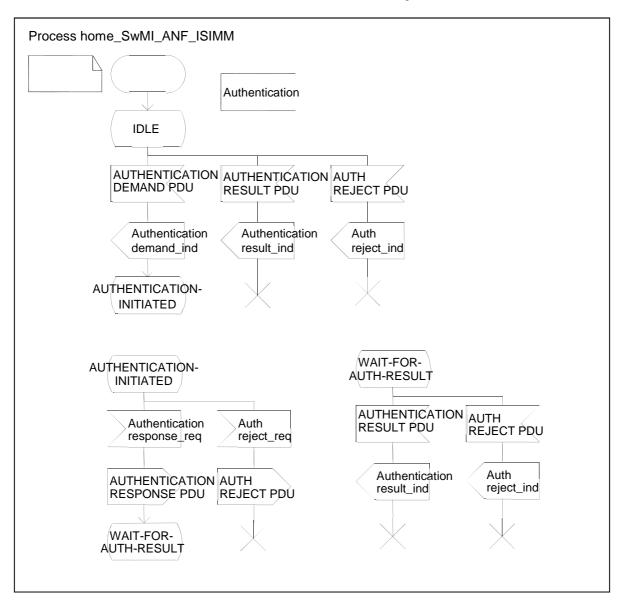


Figure 38.14: Individual subscriber home SwMI ANF-ISIMM

38.11 Over the air re-keying

38.11.1 OTAR SCK generation

38.11.1.1 Individual subscriber visited SwMI ANF-ISIMM

The following SDL states are used:

- IDLE: no OTAR SCK generation in progress;
- OTAR-PARAM-INITIATED: OTAR SCK generation has been initiated;
- WAIT-FOR-PARAM-RESULT: OTAR SCK generation parameters have been transported.

Individual subscriber visited SwMI ANF-ISIMM shall behave as defined in figure 38.15.

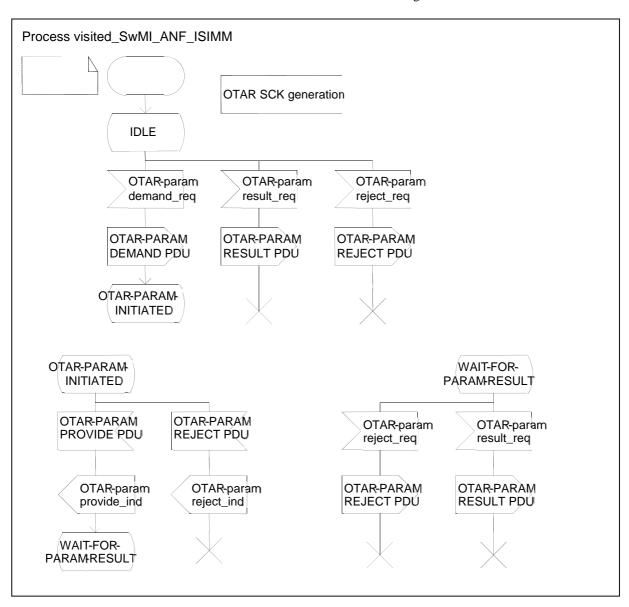


Figure 38.15: Individual subscriber visited SwMI ANF-ISIMM

38.11.1.2 Individual subscriber home SwMI ANF-ISIMM

The following SDL states are used:

- IDLE: no OTAR SCK generation in progress;
- OTAR-PARAM-INITIATED: OTAR SCK generation has been initiated;
- WAIT-FOR-PARAM-RESULT: OTAR SCK generation parameters have been transported.

Individual subscriber home SwMI ANF-ISIMM shall behave as defined in figure 38.16.

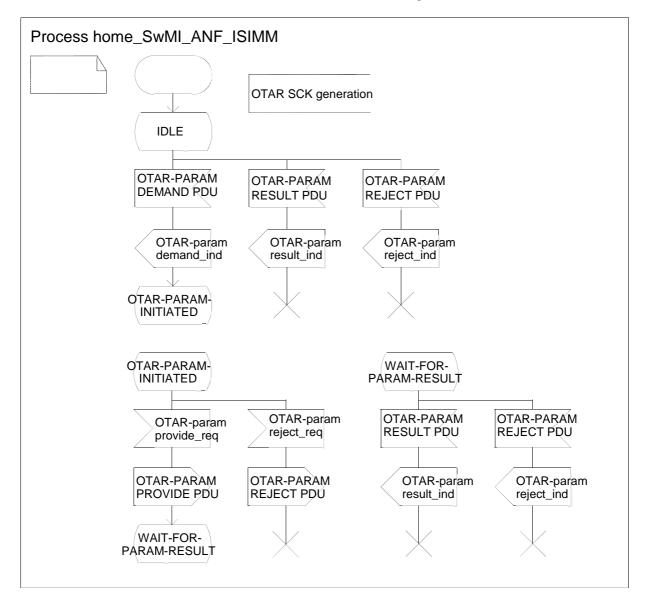


Figure 38.16: Individual subscriber home SwMI ANF-ISIMM

38.11.2 OTAR SCK delivery

38.11.2.1 Individual subscriber visited SwMI ANF-ISIMM

The following SDL states are used:

- IDLE: no OTAR SCK delivery in progress;
- OTAR-PARAM-INITIATED: OTAR SCK delivery has been initiated;
- WAIT-FOR-PARAM-RESULT: OTAR SCK delivery parameters have been transported.

Individual subscriber visited SwMI ANF-ISIMM shall behave as defined in figure 38.17.

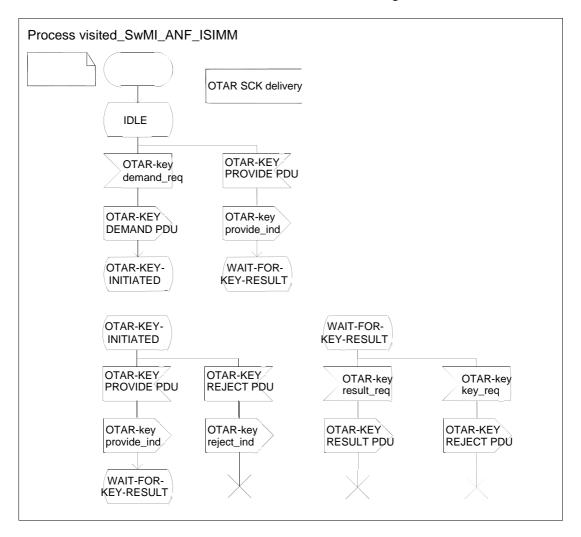


Figure 38.17: Individual subscriber visited SwMI ANF-ISIMM

38.11.2.2 Individual subscriber home SwMI ANF-ISIMM

The following SDL states are used:

- IDLE: no OTAR SCK delivery in progress;
- OTAR-PARAM-INITIATED: OTAR SCK delivery has been initiated;
- WAIT-FOR-PARAM-RESULT: OTAR SCK delivery parameters have been transported.

Individual subscriber home SwMI ANF-ISIMM shall behave as defined in figure 38.18.

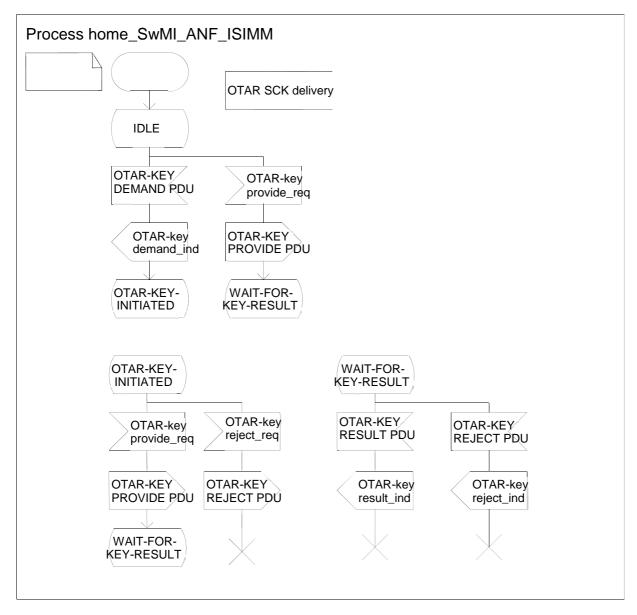


Figure 38.18: Individual subscriber home SwMI ANF-ISIMM

38.12 Individual subscriber database recovery

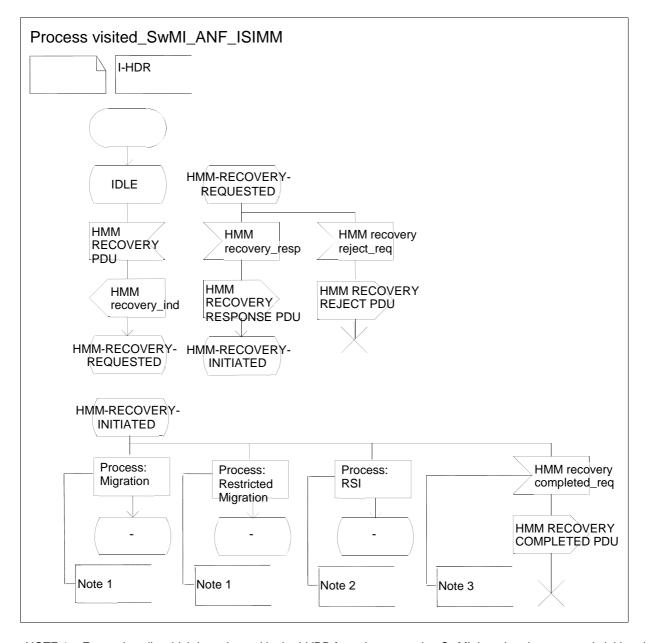
38.12.1 HMM recovery

38.12.1.1 Individual subscriber visited SwMI ANF-ISIMM

The following SDL states are used:

- IDLE: no HMM recovery in progress;
- HMM-RECOVERY-REQUESTED: HMM recovery has been requested;
- HMM-RECOVERY-INITIATED: HMM recovery has been initiated.

Individual subscriber visited SwMI ANF-ISIMM shall behave as defined in figure 38.19.



- NOTE 1: For each radio which is registered in the I-VDB from the recovering SwMI the migration process is initiated as described figure 38.1 or the restricted migration procedure as described in figure 38.3 are performed.
- NOTE 2: If the Individual subscriber home SwMI experiences that a radio registered in the I-VDB has a newer registration in another SwMI the Removal of Subscriber Information process as described in figure 38.6 is invoked from the individual subscriber home SwMI.
- NOTE 3: When no more records are to be reported from the I-VDB to the I-HDB the HMM process is completed.

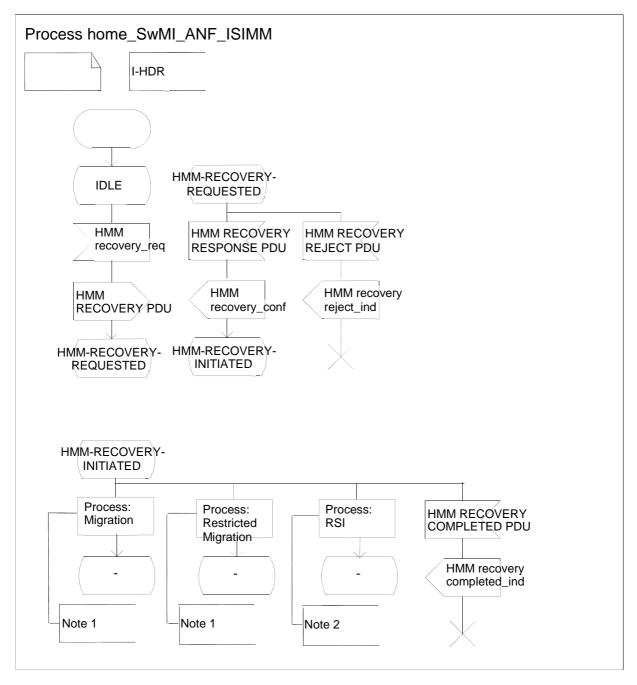
Figure 38.19: Individual subscriber visited SwMI ANF-ISIMM

38.12.1.2 Individual subscriber home SwMI ANF-ISIMM

The following SDL states are used:

- IDLE: no HMM recovery in progress;
- HMM-RECOVERY-REQUESTED: HMM recovery has been requested;
- HMM-RECOVERY-INITIATED: HMM recovery has been initiated.

Individual subscriber home SwMI ANF-ISIMM shall behave as defined in figure 38.20.



- NOTE 1: For each individual subscriber which is registered in the individual subscriber visited SwMl the migration process or the restricted migration process will be initiated. The process in the individual subscriber home SwMl is as described in figure 38.2 or figure 38.4.
- NOTE 2: If the individual subscriber home SwMI experiences that a subscriber which is reported to be in the individual subscriber visited SwMI has a newer registration in the individual subscriber home SwMI or in another SwMI the Removal of Subscriber process will be invoked by the individual subscriber home SwMI during or after the HMM Recovery process is finished.

Figure 38.20: Individual subscriber home SwMI ANF-ISIMM

38.12.1.3 Previous visited SwMI ANF-ISIMM

As in clause 38.6.2.

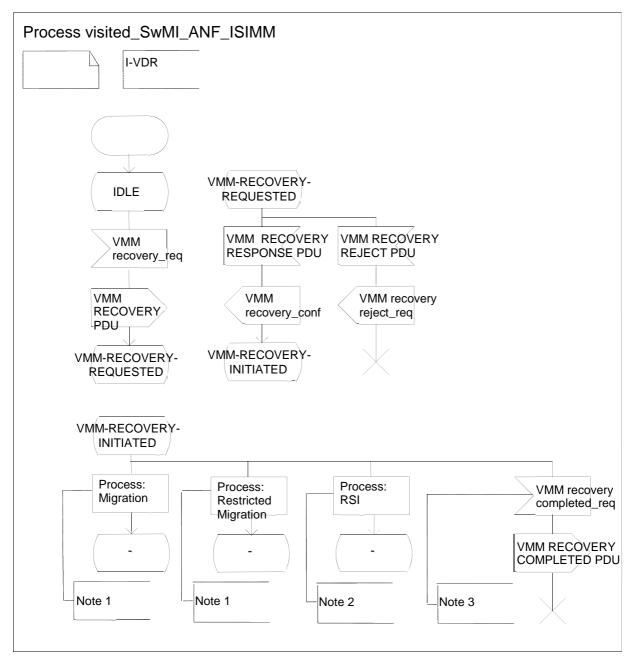
38.12.2 VMM recovery

38.12.2.1 Individual subscriber visited SwMI ANF-ISIMM

The following SDL states are used:

- IDLE: no HMM recovery in progress;
- HMM-RECOVERY-REQUESTED: HMM recovery has been requested;
- HMM-RECOVERY-INITIATED: HMM recovery has been initiated.

Individual subscriber visited SwMI ANF-ISIMM shall behave as defined in figure 38.21.



- NOTE 1: For each radio which is registered in the I-VDB from the recovering SwMI the migration process is initiated as described figure 38.1 or the restricted migration procedure as described in figure 38.3 are performed.
- NOTE 2: If the Individual subscriber home SwMI experiences that a radio registered in the I-VDB has a newer registration in another SwMI the Removal of Subscriber Information process as described in figure 38.6 is invoked from the individual subscriber home SwMI.
- NOTE 3: When no more records are to be updated from the I-VDB to the I-HDB the VMM process is completed.

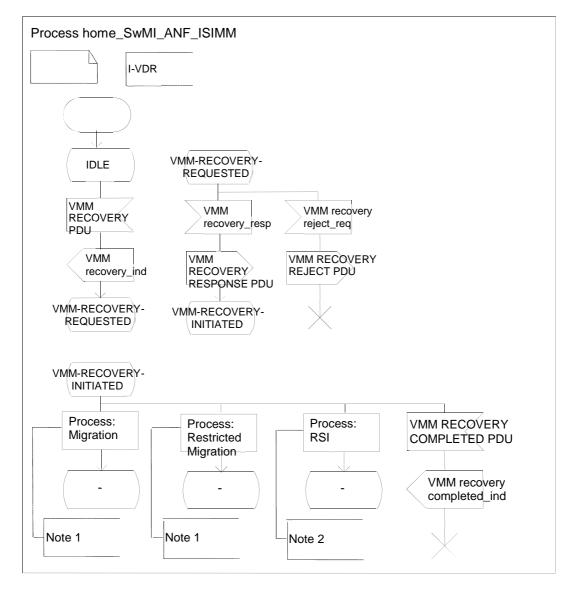
Figure 38.21: Individual subscriber visited SwMI ANF-ISIMM

38.12.2.2 Individual subscriber home SwMI ANF-ISIMM

The following SDL state is used:

- IDLE: No HMM recovery in progress;
- VMM-RECOVERY-REQUESTED: VMM recovery has been requested;
- VMM-RECOVERY-INITIATED: VMM recovery has been initiated.

Individual subscriber home SwMI ANF-ISIMM shall behave as defined in figure 38.22.



- NOTE 1: For each individual subscriber which is registered in the individual subscriber visited SwMI the migration process or the restricted migration process will be initiated. The process in the individual subscriber home SwMI is as described in figure 38.2 or figure 38.4.
- NOTE 2: If the individual subscriber home SwMI experiences that a subscriber which is reported to be in the individual subscriber visited SwMI has a newer registration in the individual subscriber home SwMI or in another SwMI the Removal of Subscriber process will be invoked by the individual subscriber home SwMI during or after the HMM Recovery process is finished.

Figure 38.22: Individual subscriber home SwMI ANF-ISIMM

38.12.2.3 Previous visited SwMI ANF-ISIMM

As in clause 38.6.2.

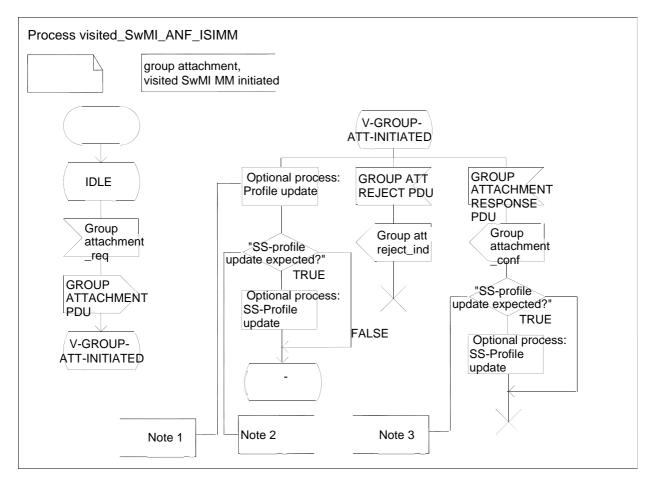
38.13 Group attachment

38.13.1 Group visited SwMI ANF-ISIMM

The following SDL states are used:

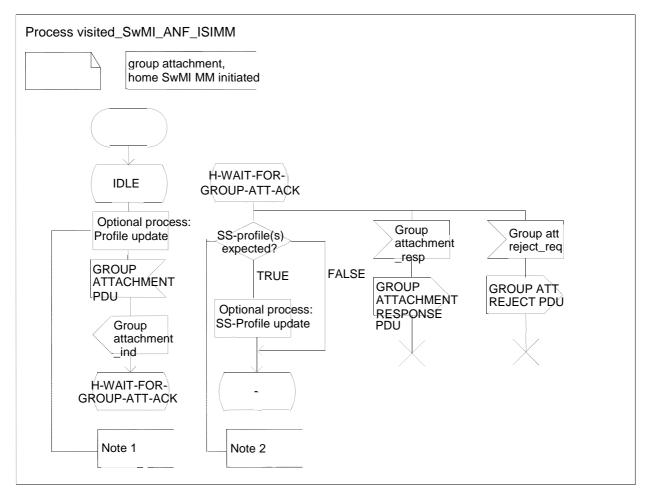
- IDLE: no Group attachment in progress;
- H-WAIT-FOR-GROUP-ATT-ACK: the group visited SwMI ANF-ISIMM is awaiting the response for the group home SwMI MM initiated group attachment request from the visited SwMI MM;
- V-GROUP-ATT-INITIATED: the group visited SwMI MM initiated group attachment has been invoked.

Group visited SwMI ANF-ISIMM shall behave as defined in figures 38.23 and 38.24.



- NOTE 1: If the profile update is requested by the group home SwMI the Profile update process will be initiated by the group home SwMI.
- NOTE 2: Shall depend on the value of the SS-profile update indicator in the Profile update_req as follows:
 - SS-profile update_req sent before Migration_resp: TRUE;
 - SS-profile update_req sent after Migration_resp: FALSE;
 - SS-profile update not applicable: FALSE.
- NOTE 3: Shall depend on the value of the SS-profile update indicator in the Profile update_req as follows:
 - SS-profile update_req sent before Migration_resp: FALSE;
 - SS-profile update_req sent after Migration_resp:TRUE;
 - SS-profile update not applicable: FALSE.

Figure 38.23: Group visited SwMI ANF-ISIMM



- NOTE 1: The Profile update process will be initiated by the group home SwMl.
- NOTE 2: Shall depend on the value of the SS-profile update indicator in the Profile update_req as follows:
 - SS-profile update_req sent before Migration_resp: TRUE;
 - SS-profile update_req sent after Migration_resp: FALSE;
 - SS-profile update not applicable: FALSE.

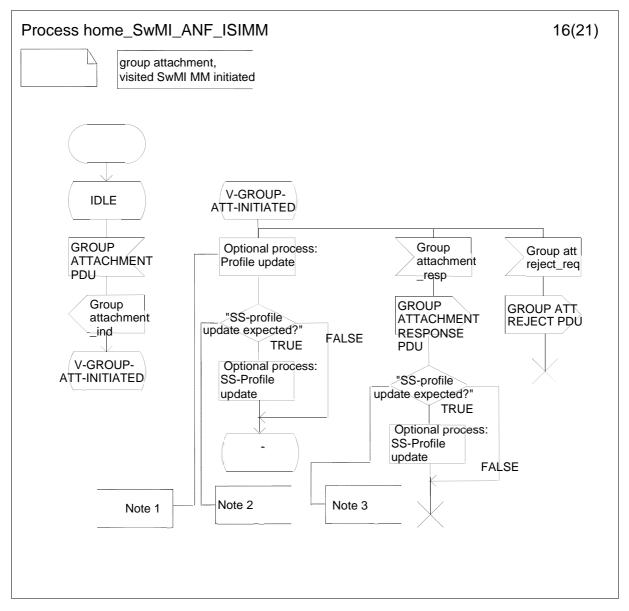
Figure 38.24: Group visited SwMI ANF-ISIMM

38.13.2 Group Home SwMI ANF-ISIMM

The following SDL states are used:

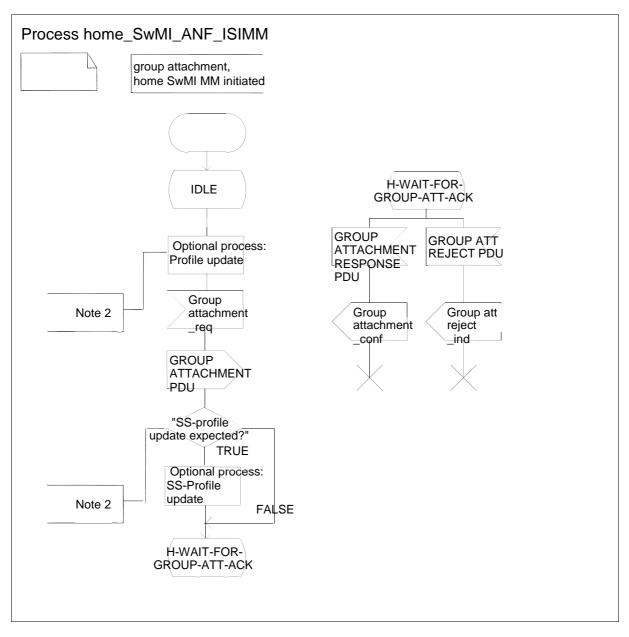
- IDLE: no Group attachment in progress;
- H-WAIT-FOR-GROUP-ATT-ACK: the home SwMI ANF-ISIMM is awaiting the response for the group home SwMI MM initiated group attachment request;
- V-GROUP-ATT-INITIATED: the group visited SwMI MM initiated group attachment has been invoked.

Group home SwMI ANF-ISIMM shall behave as defined in figures 38.25 to 38.26.



- NOTE 1: The Profile update process will be initiated by the group home SwMI.
- NOTE 2: Shall depend on the value of the SS-profile update indicator in the Profile update_req as follows:
 - SS-profile update_req sent before Migration_resp: TRUE;
 - SS-profile update_req sent after Migration_resp: FALSE;
 - SS-Profile update not applicable: FALSE.
- NOTE 3: Shall depend on the value of the SS-profile update indicator in the Profile update_req as follows:
 - SS-profile update_req sent before Migration_resp: FALSE;
 - SS-profile update_req sent after Migration_resp: TRUE;
 - SS-Profile update not applicable: FALSE.

Figure 38.25: Group home SwMI ANF-ISIMM



NOTE 1: The Profile update process will be initiated by the group home SwMI.

NOTE 2: Shall depend on the value of the SS-profile update indicator in the Profile update_req as follows:

- SS-profile update_req sent before Migration_resp: TRUE;
- SS-profile update_req sent after Migration_resp: FALSE;
- SS-Profile update not applicable: FALSE.

Figure 38.26: Group home SwMI ANF-ISIMM

38.14 Group detachment

38.14.1 Group visited SwMI ANF-ISIMM

The following SDL states are used:

- IDLE: no Group detachment in progress;
- H-GROUP-DET-INITIATED: the group home SwMI MM initiated group detachment has been invoked and the group visited SwMI ANF-ISIMM is awaiting the response from the group visited SwMI MM; and
- V-GROUP-DET-INITIATED: the visited SwMI MM initiated group detachment has been invoked and the group visited SwMI ANF-ISIMM is awaiting the response from the ISI GFP.

Visited SwMI ANF-ISIMM shall behave as defined in figure 38.27.

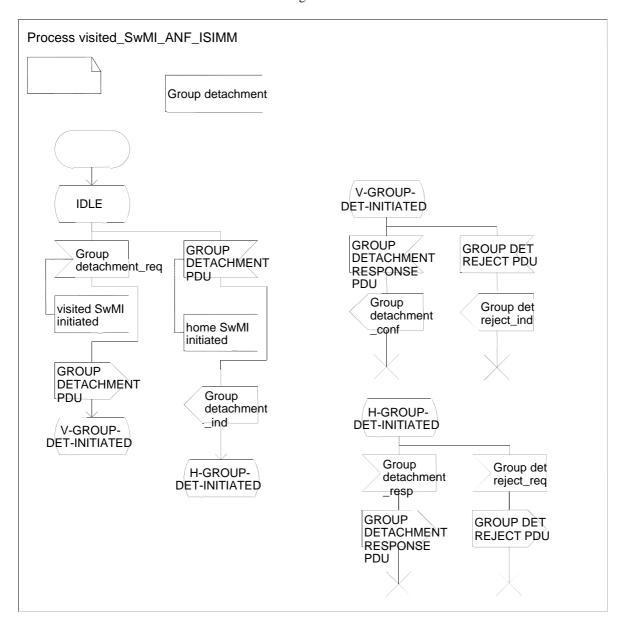


Figure 38.27: Group visited SwMI ANF-ISIMM

38.14.2 Group home SwMI ANF-ISIMM

The following SDL states are used:

- IDLE: no Group detachment in progress;
- H-GROUP-DET-INITIATED: the group home SwMI MM initiated group detachment has been invoked and the group home SwMI ANF-ISIMM is awaiting the response from the ISI GFP; and
- V-GROUP-DET-INITIATED: the group visited SwMI MM initiated group detachment has been invoked and the group home SwMI ANF-ISIMM is awaiting the response from the group home SwMI MM.

Group home SwMI ANF-ISIMM shall behave as defined in figure 38.28.

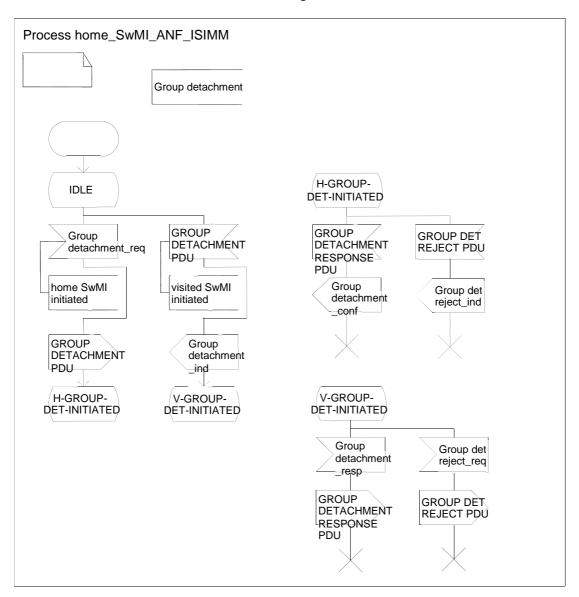


Figure 38.28: Group home SwMI ANF-ISIMM

38.15 Group database recovery

38.15.1 Group visited SwMI ANF-ISIMM

The following SDL states are used:

- IDLE: no GDR in progress;
- RECOVERY-INITIATED: the GDR has been invoked;
- V-GROUP-ATT-INITIATED: the group visited SwMI MM initiated group attachment has been invoked and the group visited SwMI ANF-ISIMM is awaiting the response;
- WAIT-FOR-HMM-RESPONSE: the group visited SwMI ANF-ISIMM is awaiting the response for the G-HDR request from the group visited SwMI MM; and
- WAIT-FOR-VMM-RESPONSE: the group visited SwMI ANF-ISIMM is awaiting the response for the G-VDR request.

Group visited SwMI ANF-ISIMM shall behave as defined in figures 38.29 and 38.30.

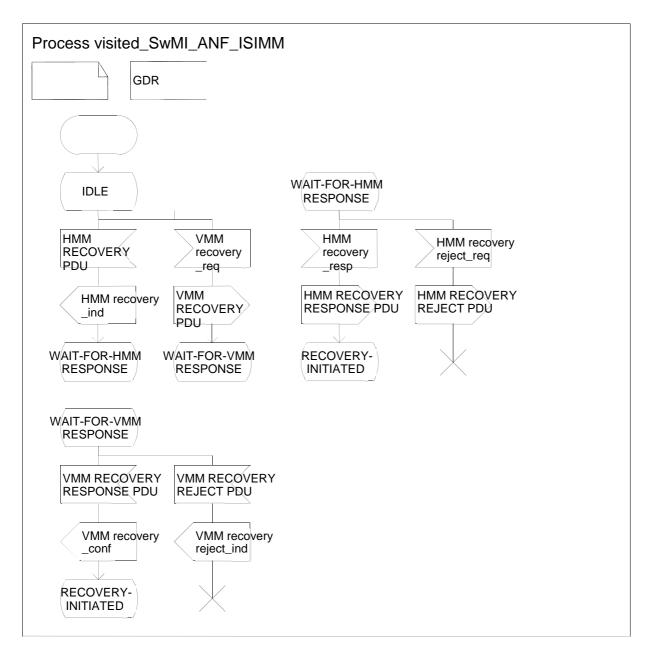
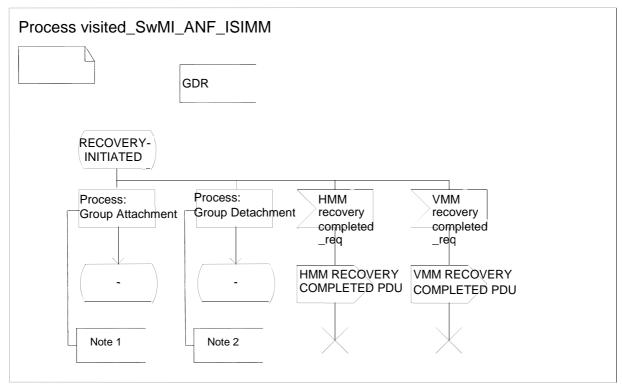


Figure 38.29: Group visited SwMI ANF-ISIMM



NOTE: For each group to which a user is attached the group visited SwMI the group attachment process will be initiated. The process in the group visited SwMI is as described in figure 38.23.

Figure 38.30: Group visited SwMI ANF-ISIMM

38.15.2 Group home SwMI ANF-ISIMM

The following SDL states are used:

- IDLE: no GDR in progress;
- RECOVERY-INITIATED: the GDR has been invoked;
- WAIT-FOR-HMM-RESPONSE: the group home SwMI ANF-ISIMM is awaiting the response for the G-HDR request from the ISI GFP; and
- WAIT-FOR-VMM-RESPONSE: the group home SwMI ANF-ISIMM is awaiting the response for the G-VDR request from the group home SwMI MM.

Group home SwMI ANF-ISIMM shall behave as defined in figures 38.31 and 38.32.

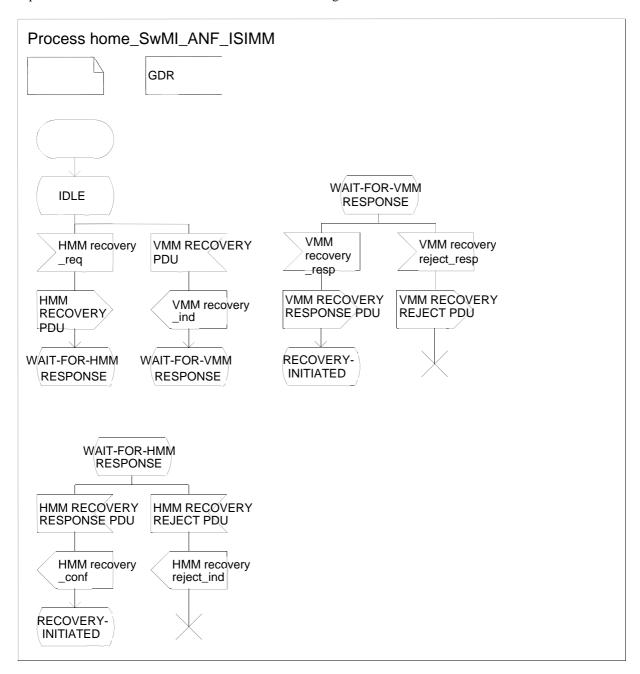
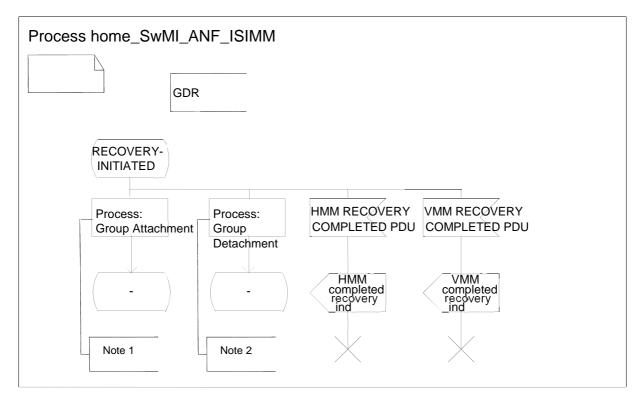


Figure 38.31: Group home SwMI ANF-ISIMM



- NOTE 1: For each group to which a user is attached in the group visited SwMI the group attachment process will be initiated from the group visited SwMI. The process in the group home SwMI is as described in figure 38.25.
- NOTE 2: If the group home SwMI experiences that a user has a newer attachment to another group the Group Detachment process as described in figure 38.28 is invoked from the group home SwMI.

Figure 38.32: Group home SwMI ANF-ISIMM

38.16 Linked Group Attachment

38.16.1 Participating SwMI ANF-ISIMM

The following SDL states are used:

- IDLE: no attachment in progress; and
- ATTACHMENT REQUESTED: linked group attachment has been requested.

Group home SwMI ANF-ISIMM shall behave as defined in figure 38.33.

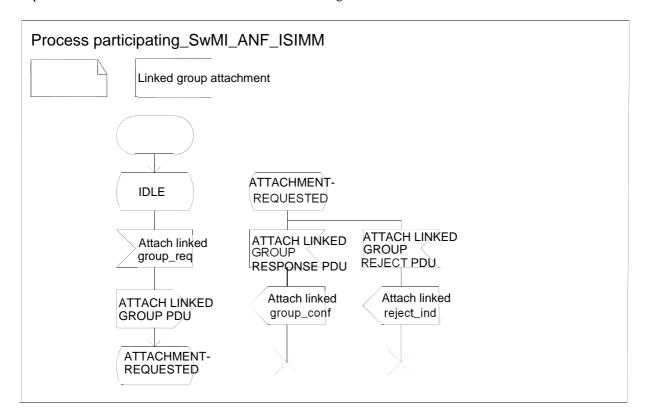


Figure 38.33: Participating SwMI ANF-ISIMM for linked group attachment service

38.16.2 Controlling SwMI ANF-ISIMM

The following SDL states are used:

- IDLE: no attachment in progress; and
- ATTACHMENT-REQUESTED: linked group attachment has been requested.

The controlling SwMI ANF-ISIMM shall behave as defined in figure 38.34.

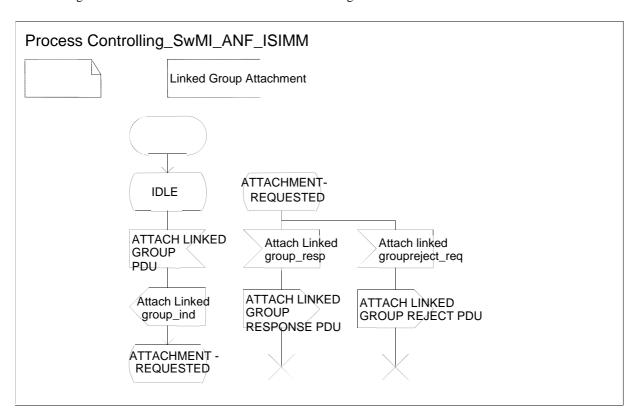


Figure 38.34: Controlling SwMI ANF-ISIMM for linked group attachment service

38.17 Detach Linked Group

38.17.1 Participating SwMI ANF-ISIMM

The following SDL states are used:

- IDLE: no detachment in progress; and
- DETACHMENT REQUESTED: linked group detachment has been requested.

Group home SwMI ANF-ISIMM shall behave as defined in figure 38.35.

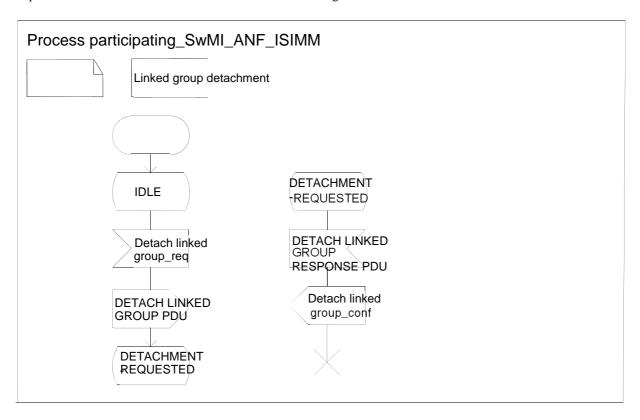


Figure 38.35: Participating SwMI ANF-ISIMM for linked group attachment service

38.17.2 Controlling SwMI ANF-ISIMM

The following SDL states are used:

- IDLE: no detachment in progress; and
- DETACHMENT-REQUESTED: linked group detachment has been requested.

The controlling SwMI ANF-ISIMM shall behave as defined in figure 38.36.

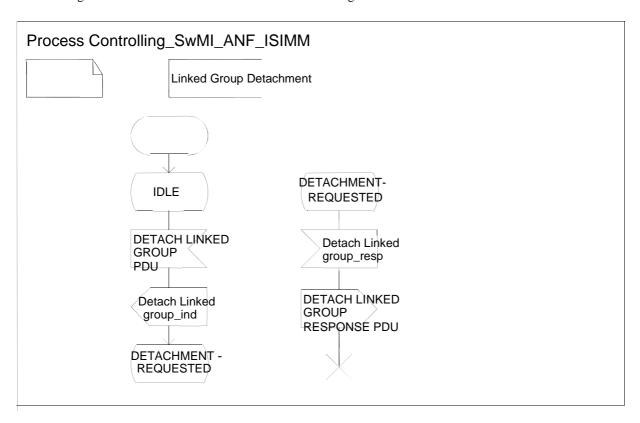


Figure 38.36: Controlling SwMI ANF-ISIMM for linked group attachment service

38.18 Group linking/unlinking

This clause is reserved for Group linking/unlinking.

39 General ANF-ISIMM service and protocol principles stage 3

39.1 General

The service and protocol requirements as defined in this clause shall be applicable for all ANF-ISIMM service and protocol instances.

39.2 ANF-ISIMM invoke id

All ANF-ISI MM PDUs contain ANF-ISIMM invoke id and it shall be used as follows:

- when the SwMI MM invokes an ANF-ISIMM service instance, it shall allocate the ANF-ISIMM invoke id.
 The value shall be used to identify the primitives and the PDUs related to that service instance. The invoking
 SwMI MM shall allocate a unique, non-used value to the ANF-ISIMM invoke id. Then, the ANF-ISIMM
 invoke id shall be indicated in the first transported PDU over the ISI and it shall not be changed after that
 (during the operation of that service instance); or
- when the service instance is cleared the involved SwMI MMs shall de-allocate the ANF-ISIMM invoke id locally within the SwMIs.

NOTE: A service instance can handle several services related to a single individual subscriber or group, e.g. migration service including authentication and profile exchange or group attachment including profile exchange.

39.3 Inclusion of Short Subscriber Identity in PDUs

The ISSI of the individual subscriber or the GSSI of the group shall be included in all ANF-ISIMM primitives and PDUs. This ensures in addition to the ANF-ISIMM invoke id that the ANF-ISIMM information exchange is used for the right individual subscriber or group.

39.4 PISN number exchange between SwMI MMs

In accordance with ETSI EN 300 392-3-10 [13] there may be several PISN numbers corresponding to one MNI. In order to support the dynamic allocation of the PISN numbers to the MNI, the individual subscriber or group home SwMI MM and the individual subscriber or group visited SwMI MM may exchange their PISN numbers when the subscriber migrates (including restricted migration, see clause 7) or when a group is attached. If exchanged, the PISN number should be used to address the SwMI for the services related to the MS or group. The SwMI MMs should keep the PISN numbers for the time period that the subscriber is migrated in the visited SwMI MM or one or more users are attached to a group.

39.5 Timers

The timer T101 shall be used for all ANF-ISIMM services as defined in this clause.

When the SwMI MM sends a primitive it shall set the timer T101 to supervise the receipt of the corresponding "response". The response shall be:

- the expected primitive that originates from the peer SwMI MM as defined by the service; or
- an error or reject indication, e.g. based on the ISI RETURN ERROR or ISI REJECT.

The timer shall be reset upon receipt of any of these responses. If the T101 timer expires before a response is received the timer can optionally be restarted once or the corresponding primitive can be resent once (including restart of the T101 timer). After the unsuccessful attempt(s), the service instance shall be cleared.

The timer value shall be within the range of 3 to 5 seconds for all services.

39.6 Exceptional procedures

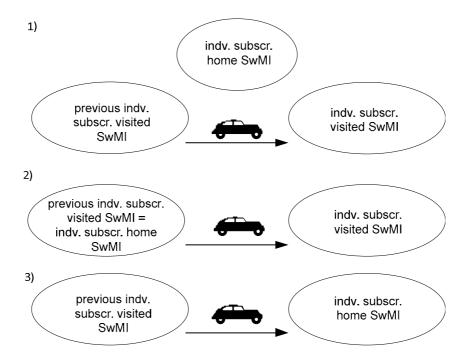
If the invocation or operation of a service fails, the rejection is reported to the peer SwMI MM and the service related actions in the SwMIs are cancelled. This is applicable also if the transport of an ANF-ISIMM PDU or the ISI PDU Identification service across the ISI fails (e.g. colliding ISI Invoke IDs). This implies, that it is the responsibility of the invoking SwMI MM to re-invoke the service in order to complete it successfully. Normally, the re-invocations shall not take place more than once.

Annex A (normative):

The SwMI scenarios and the migration, the restricted migration and the RSI services

When the individual subscriber migrates from the previous visited SwMI to the individual subscriber visited SwMI or in an individual subscriber visited SwMI after power on, the SwMI databases shall be updated accordingly. The concerned databases are collocated with the individual subscriber home SwMI and with the individual subscriber visited SwMI, and if the previous visited SwMI exists with the previous visited SwMI.

However, the migration, the restricted migration and the RSI services shall only be invoked to make the updates when the concerned SwMI and their collocated MMs do not coincide. The different scenarios and the applicability of the ANF-ISIMM services are illustrated in figure A.1.



- 1) Either the migration or the restricted migration service and the RSI service shall be invoked.
- 2) Either the migration or the restricted migration service shall be invoked; the RSI service shall not be invoked.
- The RSI service shall be invoked; neither the migration nor the restricted migration service shall be invoked.

Figure A.1: The different SwMI scenarios and the invocation of the migration, the restricted migration and the RSI services

Annex B (informative): ANF-ISIMM services requirements for databases

For ANF-ISIMM service purposes, the present document implies the following information contents in the I-HDB for an individual subscriber in his individual subscriber home SwMI:

• mandatory: individual subscriber number, i.e. ISSI;

NOTE: It is implied that each I-HDB knows its MNI.

- mandatory: location information, i.e. location SwMI MM, and the age of the update;
- mandatory: registration status, i.e. registered, migrated, restricted migration or de-registered;
- mandatory: basic migration profile;
- optional: SS migration profiles.

For ANF-ISIMM service purposes, the present document implies the following information contents in the G-HDB for a group in its group home SwMI, if the home SwMI supports the group attachment and the group detachment services:

- mandatory: group number, i.e. GSSI;
- mandatory: activation in the visited SwMI, i.e. attached/not attached;
- mandatory: the subscribers that are attached to the group in the group visited SwMI;
- mandatory: basic migration profile, original;
- optional: basic migration profile, temporary;
- optional: SS migration profiles, original;
- optional: SS migration profiles, temporary.

For ANF-ISIMM service purposes, the present document implies the following information contents in the authentication centre related to an individual subscriber in his home, if the individual subscriber home SwMI supports the authentication service:

- mandatory: authentication Key (K or K2), validity time;
- optional: Static Cipher Key (SCK or SCKX).

For ANF-ISIMM service purposes, the present document implies the following information contents for individual subscribers in I-VDB in the individual subscriber visited SwMI MM when the subscriber is registered or migrated in that SwMI MM (including restricted migration), when applicable:

- mandatory: individual subscriber number, i.e. ITSI;
- mandatory: location information, i.e. located in this SwMI, and the age of the update;
- mandatory: registration status, i.e. registered, migrated, restricted migration or de-registered;
- mandatory: visitor identity ((V)ASSI);
- mandatory: basic migration profile, temporary/original;
- optional: SS migration profile(s), temporary/original.

For ANF-ISIMM service purposes, the present document implies the following information contents for groups in the G-VDB in the visited SwMI when the group is attached to one or more individual subscribers in that visited SwMI, if the SwMI supports group attachment/detachment:

• mandatory: group number, i.e. GTSI;

mandatory: activation in the visited SwMI, i.e. attached/not attached;

• mandatory: the subscribers that are attached to the group in the visited SwMI and the age of the recorded

group attachment;

• mandatory: visitor identity ((V)GSSI);

mandatory: basic migration profile, temporary/original;

• optional: the group detachment(s);

• optional: SS migration profiles, temporary/original.

For ANF-ISIMM service purposes, the present document may imply the following information contents in the authentication centre for an individual subscriber in the individual subscriber visited SwMI, if the SwMI supports the authentication service:

mandatory: session authentication keys (KSv, KSv');

• mandatory: Random Seed (RS);

• mandatory: the validity time of the session authentication key and random seed.

For ANF-ISIMM service purposes, the present document may imply the following information contents in the authentication centre for an individual subscriber in the individual subscriber visited SwMI, if the SwMI supports OTAR generator parameters:

• mandatory: session key OTAR (KSOv or KSOXv);

• mandatory: Random Seed for OTAR (RSO);

• mandatory: the validity time of the session authentication key and random seed for OTAR.

The age information may be replaced by a time information; however, it is assumed the SwMI is able to provide the peer SwMI with valid age information for the actions as defined in the present document.

Annex C (informative): Bibliography

- ISO/IEC 11572: "Information technology -- Telecommunications and information exchange between systems Private Integrated Services Network -- Circuit mode bearer services -- Inter-exchange signalling procedures
 and protocol".
- ISO/IEC 11582: "Information technology -- Telecommunications and information exchange between systems Private Integrated Services Network -- Generic functional protocol for the support of supplementary services
 -- Inter-exchange signalling procedures and protocol".
- Recommendation ITU-T Z.100: "Specification and Description Language Overview of SDL 2010".
- Recommendation ITU-T X.219: "Remote Operations: Model, notation and service definition".

Annex D (informative): Change Requests

The present document contains change requests as presented in table D.1.

Table D.1: Change Requests

No	CR vers.	Standard Version	Clauses affected	Title	CR Status
001	V03	1.1.1		Restricted migration and disabled MS/ITSI	Withdrawn
002	V02	1.1.1		References to ISI TSs must be changed to ENs.	Approved
003	V10	1.2.1		Corrections to information elements in Migration Profiles and GROUP ATTACH REJECT pdu	Approved
004	V10		Foreword, 2.2, 3.1, 3.3, 12.1, 12.3, 13.1, 13.2, 13.3, 13.5.1.1, 13.5.1.2.2, 13.5.1.2.3, 13.5.1.2.4, 13.5.2.1, 13.5.2.2, 13.6.1, 29.4.1, 29.4.2, 36.24a (new), 36.26, 36.28a (new), 37.2.6, 37.2.33, 37.2.34, 37.2.34a (new), 37.2.36, 37.2.37, 37.2.38, 37.2.38a (new), 37.2.39, 37.2.40, 37.3.53, 38.2.7, Annex B	introducing TEA set B	Approved

History

Document history					
V1.1.1	May 2018	Publication			
V1.2.1	April 2020	Publication as ETSI EN 300 392-3-15			
V1.3.1	October 2021	Publication			
V1.4.1	January 2024	Publication			